TO:

Mail Stop 8 Director of the U.S. Patent and Trademark Office P.O. Box 1450 Alexandria, VA 22313-1450

REPORT ON THE FILING OR DETERMINATION OF AN ACTION REGARDING A PATENT OR TRADEMARK

In Complian filed in the U.S. Dis		15 U.S.C. § 1116 you are hereby advised that a court action has been astern District of Texas, Marshall Division on the following
Trademarks or	✓ Patents. (the patent act	
DOCKET NO. 2:17-cv-661	DATE FILED 9/21/2017	U.S. DISTRICT COURT For The Eastern District of Texas, Marshall Division
PLAINTIFF		DEFENDANT
INTELLECTUAL VENT	URES II LLC	T-MOBILE USA, INC., T-MOBILE US, INC., ERICSSON INC., and TELEFONAKTIEBOLAGET LM ERICSSON
PATENT OR TRADEMARK NO.	DATE OF PATENT OR TRADEMARK	HOLDER OF PATENT OR TRADEMARK
1 8,682,357	3/25/2014	INTELLECTUAL VENTURES II LLC
2 8,897,828	11/25/2014	INTELLECTUAL VENTURES II LLC
3 8,953,641	2/10/2015	INTELLECTUAL VENTURES II LLC
4 9,320,018	4/19/2016	INTELLECTUAL VENTURES II LLC
5 9,532,330	12/27/2016	INTELLECTUAL VENTURES II LLC
DATE INCLUDED	INCLUDED BY	e following patent(s)/ trademark(s) have been included: endment
PATENT OR TRADEMARK NO.	DATE OF PATENT OR TRADEMARK	HOLDER OF PATENT OR TRADEMARK
2		
3		
4		
5		
In the abo	ve—entitled case, the following	decision has been rendered or judgement issued:
DECISION/JUDGEMENT		
CLERK	(BY	DATE DATE

Copy 1—Upon initiation of action, mail this copy to Director Copy 3—Upon termination of action, mail this copy to Director Copy 2—Upon filing document adding patent(s), mail this copy to Director Copy 4—Case file copy

TO:

Mail Stop 8 Director of the U.S. Patent and Trademark Office P.O. Box 1450 Alexandria, VA 22313-1450

REPORT ON THE FILING OR DETERMINATION OF AN ACTION REGARDING A PATENT OR TRADEMARK

In Compliance		5 U.S.C. § 1116 you are hereby advised that a court action has been astern District of Texas, Marshall Division on the following	
	Patents. (the patent action		
DOCKET NO. 2:17-cv-661	DATE FILED 9/21/2017	U.S. DISTRICT COURT For The Eastern District of Texas, Marshall Division	
PLAINTIFF INTELLECTUAL VENTU	IRES II LLC	DEFENDANT T-MOBILE USA, INC., T-MOBILE US, INC., ERICSS INC., and TELEFONAKTIEBOLAGET LM ERICSSOI	
PATENT OR TRADEMARK NO.	DATE OF PATENT OR TRADEMARK	HOLDER OF PATENT OR TRADEMARK	***************************************
1 9,681,466	6/13/2017	INTELLECTUAL VENTURES II LLC	000000000000000000000000000000000000000
2			
3			
4			
5			
	In the above—entitled case, the	following patent(s)/ trademark(s) have been included:	
DATE INCLUDED	INCLUDED BY ☐ Amer	ndment Answer Cross Bill Other Pleading	
PATENT OR TRADEMARK NO.	DATE OF PATENT OR TRADEMARK	HOLDER OF PATENT OR TRADEMARK	
1			
2			
3			
4			
5			
In the above	e—entitled case, the following c	lecision has been rendered or judgement issued:	**************************************
DECISION/JUDGEMENT			
CLERK	(BY)	DEPUTY CLERK DATE	

Copy 1-Upon initiation of action, mail this copy to Director Copy 3-Upon termination of action, mail this copy to Director Copy 2-Upon filing document adding patent(s), mail this copy to Director Copy 4-Case file copy

TO:

Mail Stop 8 Director of the U.S. Patent and Trademark Office P.O. Box 1450 Alexandria, VA 22313-1450

REPORT ON THE FILING OR DETERMINATION OF AN ACTION REGARDING A PATENT OR TRADEMARK

In Compliance		U.S.C. § 1116 you are hereby advised that a court act stern District of Texas, Marshall Division	tion has been on the following						
	☐ Trademarks or ☐ Patents. (☐ the patent action involves 35 U.S.C. § 292.):								
DOCKET NO. 2:17-cv-662	DATE FILED 9/21/2017	U.S. DISTRICT COURT For The Eastern District of Texas, M	Marshall Division						
PLAINTIFF		DEFENDANT							
INTELLECTUAL VENTU	RES II LLC	SPRINT SPECTRUM L.P., et al							
PATENT OR TRADEMARK NO.	DATE OF PATENT OR TRADEMARK	HOLDER OF PATENT OR TRA	ADEMARK						
1 8,682,357	3/25/2014	INTELLECTUAL VENTURES II LLC							
2 8,897,828	11/25/2014	INTELLECTUAL VENTURES II LLC							
3 8,953,641	2/10/2015	INTELLECTUAL VENTURES II LLC							
4 9,320,018	4/19/2016	INTELLECTUAL VENTURES II LLC							
5 9,532,330	12/27/2016	INTELLECTUAL VENTURES II LLC							
	In the above—entitled case, the f	following patent(s)/ trademark(s) have been included:							
DATE INCLUDED	INCLUDED BY	onowing patent(s), trademark(s) have been increases.							
000000000000000000000000000000000000000	☐ Amen	idment Answer Cross Bill	Other Pleading						
PATENT OR TRADEMARK NO.	DATE OF PATENT OR TRADEMARK	HOLDER OF PATENT OR TRA	ADEMARK						
1	***************************************								
2									
3									
4									
5									
In the above	e—entitled case, the following de	ecision has been rendered or judgement issued:							
DECISION/JUDGEMENT	***************************************		***************************************						
	TAREA.	DEDUTA ALEDY	Tr. A TTr						
CLERK	(B1)	DEPUTY CLERK	DATE						

Copy 1—Upon initiation of action, mail this copy to Director Copy 3—Upon termination of action, mail this copy to Director Copy 2—Upon filing document adding patent(s), mail this copy to Director Copy 4—Case file copy

TO:

Mail Stop 8 Director of the U.S. Patent and Trademark Office P.O. Box 1450 Alexandria, VA 22313-1450

REPORT ON THE FILING OR DETERMINATION OF AN ACTION REGARDING A PATENT OR TRADEMARK

In Compliance		5 U.S.C. § 1116 you are hereby advised that a court stern District of Texas, Marshall Division	action has been on the following
	Patents. (the patent action	<u> </u>	
DOCKET NO. 2:17-cv-662	DATE FILED 9/21/2017	U.S. DISTRICT COURT For The Eastern District of Texas	, Marshall Division
PLAINTIFF		DEFENDANT	
INTELLECTUAL VENTU	IRES II LLC	SPRINT SPECTRUM L.P., et al	
PATENT OR TRADEMARK NO.	DATE OF PATENT OR TRADEMARK	HOLDER OF PATENT OR T	RADEMARK
1 9,681,466	6/13/2017	INTELLECTUAL VENTURES II LLC	***************************************
2			
3			
4			
5			
	In the above—entitled case, the	following patent(s)/ trademark(s) have been include	d:
DATE INCLUDED	INCLUDED BY	ndment	Other Pleading
PATENT OR TRADEMARK NO.	DATE OF PATENT OR TRADEMARK	HOLDER OF PATENT OR T	RADEMARK
1			
2			
3			
4			
5			
In the above	e—entitled case, the following c	lecision has been rendered or judgement issued:	
DECISION/JUDGEMENT			
CLERK	(BY)	DEPUTY CLERK	DATE

Copy 1—Upon initiation of action, mail this copy to Director Copy 3—Upon termination of action, mail this copy to Director Copy 2—Upon filing document adding patent(s), mail this copy to Director Copy 4—Case file copy



UNITED STATES DEPARTMENT OF COMMERCE United States Patent and Trademark Office Address: COMMISSIONER FOR PATENTS

P.O. Box 1450 Alexandria, Virginia 22313-1450 www.uspto.gov

CONFIRMATION NO. APPLICATION NO. ISSUE DATE PATENT NO. ATTORNEY DOCKET NO. 10/917,968 11/25/2014 8897828 IPW2-USAP191629 3609

3624

7590

11/05/2014

VOLPE AND KOENIG, P.C. UNITED PLAZA 30 SOUTH 17TH STREET PHILADELPHIA, PA 19103

ISSUE NOTIFICATION

The projected patent number and issue date are specified above.

Determination of Patent Term Adjustment under 35 U.S.C. 154 (b)

(application filed on or after May 29, 2000)

The Patent Term Adjustment is 891 day(s). Any patent to issue from the above-identified application will include an indication of the adjustment on the front page.

If a Continued Prosecution Application (CPA) was filed in the above-identified application, the filing date that determines Patent Term Adjustment is the filing date of the most recent CPA.

Applicant will be able to obtain more detailed information by accessing the Patent Application Information Retrieval (PAIR) WEB site (http://pair.uspto.gov).

Any questions regarding the Patent Term Extension or Adjustment determination should be directed to the Office of Patent Legal Administration at (571)-272-7702. Questions relating to issue and publication fee payments should be directed to the Application Assistance Unit (AAU) of the Office of Data Management (ODM) at (571)-272-4200.

APPLICANT(s) (Please see PAIR WEB site http://pair.uspto.gov for additional applicants):

Nicholas William Anderson, Bristol, UNITED KINGDOM;

The United States represents the largest, most dynamic marketplace in the world and is an unparalleled location for business investment, innovation, and commercialization of new technologies. The USA offers tremendous resources and advantages for those who invest and manufacture goods here. Through SelectUSA, our nation works to encourage and facilitate business investment. To learn more about why the USA is the best country in the world to develop technology, manufacture products, and grow your business, visit <u>SelectUSA.gov</u>.

IR103 (Rev. 10/09)

Becejpt date: 09/23/2014

10917968 - GALL: 2647

Doc description: Information Disclosure Statement (IDS) Filed

Approved for use through 07/31/2012. OMB 0651-0031 U.S. Patent and Trademark Office; U.S. DEPARTMENT OF COMMERCE

Under the Paperwork Reduction Act of 1995, no persons are required to respond to a collection of information unless it contains a valid OMB control number.

	Application Number		10917968		
	Filing Date		2004-08-12		
INFORMATION DISCLOSURE	First Named Inventor Nicho		cholas William Anderson		
STATEMENT BY APPLICANT (Not for submission under 37 CFR 1.99)	Art Unit		2647		
(NOTION SUBMISSION UNICE OF OTIC 1.33)	Examiner Name	Domir	nic E. Rego		
	Attorney Docket Number	er	IPW2-USAP191629		

U.S.PATENTS Remove										
Examiner Initial*	Cite No	Patent Number	Kind Code ¹	Issue D)ate	of cited Document		Pages,Columns,Lines who Relevant Passages or Re Figures Appear		
	1									
If you wish to add additional U.S. Patent citation information please click the Add button.										
U.S.PATENT APPLICATION PUBLICATIONS Remove										
Examiner Initial*	Cite N	o Publication Number	Kind Code ¹	Publica Date	tion	Name of Patentee or Applicant of cited Document		Pages,Columns,Lines where Relevant Passages or Relev Figures Appear		
	1	20050073973	A1	2005-04	07	LaRoia et al.				
If you wis	h to add	d additional U.S. Publi	shed Ap	plication	citation	n information p	lease click the Add	d butto	n. Add	
				FOREIG	SN PAT	ENT DOCUM	ENTS		Remove	
Examiner Initial*	I	Foreign Document Number³	Country Code ²		Kind Code ⁴	Publication Date Name of Patentee or Applicant of cited		Pages,Columns,Lines where Relevant Passages or Relevant Figures Appear	T5	
	1									
If you wis	h to ad	d additional Foreign Pa	atent Do	cument	citation	information pl	ease click the Add	buttor	n Add	•
			NON	I-PATEN	NT LITE	RATURE DO	CUMENTS		Remove	
Examiner Initials*	No	Include name of the a (book, magazine, jour publisher, city and/or o	nal, seria	al, symp	osium,	catalog, etc), o				T5

Receipt date: 09/23/2014		Application Number		10917968 10917968 - GAU: 2647				
·		Filing Date		2004-08-12				
			DISCLOSURE	First Named Inventor	Nich	olas William Anderson		
			Y APPLICANT	Art Unit		2647		
(NOT TOP S	submi	ISSION	under 37 CFR 1.99)	Examiner Name	Dom	ninic E. Rego		
				Attorney Docket Numb	er	IPW2-USAP191629		
If you wish	n to ac	dd addi	tional non-patent literatu	re document citation info	rmatio	n please click the Add I	outton Add	
lf you wish	n to ac	dd addi	tional non-patent literatu	re document citation info	rmatio	n please click the Add b	outton Add	
				EXAMINER SIGNA	TURE			
Examiner	Signa	iture	/Dominic Rego/			Date Considered	10/21/2014	
			The state of the s	nether or not citation is in ed. Include copy of this for			_	
				SPTO.GOV or MPEP 901.04. dication of the year of the reign			, ,	

⁴ Kind of document by the appropriate symbols as indicated on the document under WIPO Standard ST.16 if possible. ⁵ Applicant is to place a check mark here if English language translation is attached.

UNITED STATES DEPARTMENT OF COMMERCE United States Patent and Trademark Office Address: COMMISSIONER FOR PATENTS P.O. Box 1450 Alexandria, Virginia 22313-1450 www.uspto.gov

APPLICATION NO.	FILING DATE	FIRST NAMED INVENTOR	ATTORNEY DOCKET NO.	CONFIRMATION NO.			
10/917,968	08/12/2004 Nicholas William Anderson		IPW2-USAP191629	3609			
3624 VOLPE AND K	7590 10/27/201 KOENIG. P.C.	EXAMINER					
UNITED PLAZ	ZA.	REGO, DOMINIC E					
30 SOUTH 17T PHILADELPH	· -		ART UNIT	PAPER NUMBER			
			2647				
			NOTIFICATION DATE	DELIVERY MODE			
			10/27/2014	ELECTRONIC			

Please find below and/or attached an Office communication concerning this application or proceeding.

The time period for reply, if any, is set in the attached communication.

Notice of the Office communication was sent electronically on above-indicated "Notification Date" to the following e-mail address(es):

eoffice@volpe-koenig.com



UNITED STATES DEPARTMENT OF COMMERCE U.S. Patent and Trademark Office

Address: COMMISSIONER FOR PATENTS P.O. Box 1450

P.O. Box 1450 Alexandria, Virginia 22313-1450

APPLICATION NO./ CONTROL NO.	FILING DATE	FIRST NAMED INVENTOR / PATENT IN REEXAMINATION	1	ATTORNEY DOCKET NO.	
10/917,968	12 August, 2004	ANDERSON, NICHOLAS	VILLIAM	IPW2-USAP191629	
	E	EXAMINER			
VOLPE AND KOENIG, F UNITED PLAZA			DOM	INIC E. REGO	
30 SOUTH 17TH STREE PHILADELPHIA, PA 19	- -		ART UNIT	PAPER	
			2647	20141021	
		·	•		

DATE MAILED:

Please find below and/or attached an Office communication concerning this application or proceeding.

Commissioner for Patents

IDS filed 09/23/2014 has been considered fully.	
	/DOMINIO E DECO/
	/DOMINIC E REGO/ Primary Examiner, Art Unit 2647
	Timary Examiner, Art Unit 2047
PTO-90C (Rev.04-03)	

PTO-90C (Rev.04-03)

PART B - FEE(S) TRANSMITTAL

Complete and send this form, together with applicable fee(s), to: Mail Mail Stop ISSUE FEE

Commissioner for Patents P.O. Box 1450

Alexandria, Virginia 22313-1450

(571)-273-2885 or <u>Fax</u>

INSTRUCTIONS: This form should be used for transmitting the ISSUE FEE and PUBLICATION FEE (if required). Blocks 1 through 5 should be completed where appropriate. All further correspondence including the Patent, advance orders and notification of maintenance fees will be mailed to the current correspondence address as indicated unless corrected below or directed otherwise in Block 1, by (a) specifying a new correspondence address; and/or (b) indicating a separate "FEE ADDRESS" for maintenance fee notifications.

CURRENT CORRESPONDENCE ADDRESS (Note: Use Block 1 for any change of address)

maintenance ree notifica	ations.								
CURRENT CORRESPONI	DENCE ADDRESS (Note: Use Bl	Not Fee pap hav	e: A certificate of (s) Transmittal. The ers. Each additionate its own certificate	mailing is certif I paper of mai	g can only be used for icate cannot be used for , such as an assignment lling or transmission.	or domestic for any other ent or forma	mailings of the r accompanying l drawing, must		
VOLPE AND KOENIG, P.C. UNITED PLAZA 30 SOUTH 17TH STREET					Cer	tificate	of Mailing or Trans s) Transmittal is bein ficient postage for fir ISSUE FEE address 1) 273-2885, on the d	mission	
PHILADELPH:									(Depositor's name)
	,								(Signature)
									(Date)
APPLICATION NO.	FILING DATE			FIRST NAMED INVENTOR	<u> </u>	ATTO	RNEY DOCKET NO.	CONFIRM	MATION NO.
10/917,968	08/12/2004	I		Nicholas William Anderso	on	IPV	W2-USAP191629	3	3609
TITLE OF INVENTION	N: Power control in a wire	eless communic	cation syst	em					
APPLN. TYPE	ENTITY STATUS	ISSUE FEE	E DUE	PUBLICATION FEE DUE	PREV. PAID ISSU	E FEE	TOTAL FEE(S) DUE	D.	ATE DUE
nonprovisional	UNDISCOUNTED	\$960)	\$0	\$0		\$960	12	2/26/2014
EXAM	MINER	ART UN	NIT	CLASS-SUBCLASS	1				
REGO, D	OMINIC E	2647	7	455-522000	_				
1. Change of correspond	lence address or indicatio	n of "Fee Addr	ress" (37	2. For printing on the p	patent front page, li	st	Volne	and Kod	enia PC
CFR 1.363). Change of correspondences	pondence address (or Cha B/122) attached.	inge of Corresp	ondence	(1) The names of up to 3 registered patent attorneys or agents OR, alternatively,					
_				(2) The name of a single firm (having as a member a 2					
PTO/SB/47; Rev 03- Number is required	dication (or "Fee Address 02 or more recent) attach	" Indication for ed. Use of a Ci	rm ustomer	registered attorney or agent) and the names of up to 2 registered patent attorneys or agents. If no name is listed, no name will be printed.					
3. ASSIGNEE NAME A	AND RESIDENCE DATA	A TO BE PRIN	TED ON	THE PATENT (print or ty	pe)				
PLEASE NOTE: Un	nless an assignee is ident	ified below, no	o assignee	data will appear on the p T a substitute for filing an	atent. If an assign	ee is ic	lentified below, the d	ocument ha	s been filed for
(A) NAME OF ASSI	· ·	pietion of this i	oriii is ivo	(B) RESIDENCE: (CIT	=				
Intellecti	ual Ventures H	oldina 8	1 110	I a c N	Jegas, Neva	ıd a			
		-						. [Па
		categories (wi		rinted on the patent):					
4a. The following fee(s) Issue Fee	are submitted:		4	b. Payment of Fee(s): (Plean December 1) A check is enclosed.	ase first reapply a	ny prev	iously paid issue fee	shown abov	ve)
	No small entity discount p	permitted)			rd. Form PTO-2038	is atta	ched.		
Advance Order - # of Copies				Payment by credit card. Form PTO-2038 is attached. The Director is hereby authorized to charge the required fee(s), any deficiency, or credits any overpayment, to Deposit Account Number 22-0493 (enclose an extra copy of this form)					
5 Change in Entity Ste	atus (from status indicate	d above)		overpayment, to Depo	osit Account Number	EI <u>22</u>	enclose a	п ехиа сору	of uns form).
5. Change in Entity Status (from status indicated above)Applicant certifying micro entity status. See 37 CFR 1.29				NOTE: Absent a valid co					
☐ Applicant asserting small entity status. See 37 CFR 1.27				NOTE: If the application to be a notification of los	was previously un	der mic micro e	ro entity status, check	ing this box	will be taken
Applicant changing	ng to regular undiscounte	d fee status.		NOTE: Checking this be entity status, as applicable	x will be taken to b			itlement to s	mall or micro
NOTE: This form must	be signed in accordance v	with 37 CFR 1	31 and 1.3	3. See 37 CFR 1.4 for sign	ature requirements	and cer	tifications.		

Page 2 of 3

October 10, 2014

56,787

Registration No. _

Authorized Signature _/Harry Vartanian/ Typed or printed name ___Harry Vartanian

Electronic Patent A	Electronic Patent Application Fee Transmittal								
Application Number:	109	10917968							
Filing Date:	12-	Aug-2004							
Title of Invention:	Power control in a wireless communication system								
First Named Inventor/Applicant Name:	Nicholas William Anderson								
Filer:	Harry Vartanian/Belinda Fields								
Attorney Docket Number:	IPV	√2-USAP191629							
Filed as Large Entity									
Utility under 35 USC 111(a) Filing Fees									
Description		Fee Code	Quantity	Amount	Sub-Total in USD(\$)				
Basic Filing:									
Pages:									
Claims:									
Miscellaneous-Filing:									
Petition:									
Patent-Appeals-and-Interference:									
Post-Allowance-and-Post-Issuance:									
Utility Appl Issue Fee		1501	1	960	960				
Extension-of-Time:									

Description	Fee Code	Quantity	Amount	Sub-Total in USD(\$)
Miscellaneous:				
	Total in USD (\$)			960

Electronic Ack	knowledgement Receipt
EFS ID:	20385951
Application Number:	10917968
International Application Number:	
Confirmation Number:	3609
Title of Invention:	Power control in a wireless communication system
First Named Inventor/Applicant Name:	Nicholas William Anderson
Customer Number:	3624
Filer:	Harry Vartanian/Belinda Fields
Filer Authorized By:	Harry Vartanian
Attorney Docket Number:	IPW2-USAP191629
Receipt Date:	10-OCT-2014
Filing Date:	12-AUG-2004
Time Stamp:	16:28:52
Application Type:	Utility under 35 USC 111(a)

Payment information:

Submitted with Payment	yes
Payment Type	Credit Card
Payment was successfully received in RAM	\$960
RAM confirmation Number	2886
Deposit Account	220493
Authorized User	VARTANIAN, HARRY

The Director of the USPTO is hereby authorized to charge indicated fees and credit any overpayment as follows:

Charge any Additional Fees required under 37 C.F.R. Section 1.17 (Patent application and reexamination processing fees)

Charge any Additional Fees required under 37 C.F.R. Section 1.20 (Post Issuance fees)

	ion 1.21 (Miscellaneous fees and charges)

File Listing:

Document Number	Document Description	File Name	File Size(Bytes)/ Message Digest	Multi Part /.zip	Pages (if appl.)			
1	Issue Fee Payment (PTO-85B)	IPW2_USAP191629_Issue_Fee_	104727	no	1			
'	issue ree rayment (r 10 05b)	20141010.PDF	41442b68dd3162bde68a4450be21d24582 28467d		,			
Warnings:								
Information:								
2	Fee Worksheet (SB06)	fee-info.pdf	29975	no	2			
	ree Worksheet (SB00)	ree imo.pui	1b19796bbdd434f0dbe3379f514142942d9 0c776	110				
Warnings:								
Information:								
		1.	34702					

This Acknowledgement Receipt evidences receipt on the noted date by the USPTO of the indicated documents, characterized by the applicant, and including page counts, where applicable. It serves as evidence of receipt similar to a Post Card, as described in MPEP 503.

New Applications Under 35 U.S.C. 111

If a new application is being filed and the application includes the necessary components for a filing date (see 37 CFR 1.53(b)-(d) and MPEP 506), a Filing Receipt (37 CFR 1.54) will be issued in due course and the date shown on this Acknowledgement Receipt will establish the filing date of the application.

National Stage of an International Application under 35 U.S.C. 371

If a timely submission to enter the national stage of an international application is compliant with the conditions of 35 U.S.C. 371 and other applicable requirements a Form PCT/DO/EO/903 indicating acceptance of the application as a national stage submission under 35 U.S.C. 371 will be issued in addition to the Filing Receipt, in due course.

New International Application Filed with the USPTO as a Receiving Office

If a new international application is being filed and the international application includes the necessary components for an international filing date (see PCT Article 11 and MPEP 1810), a Notification of the International Application Number and of the International Filing Date (Form PCT/RO/105) will be issued in due course, subject to prescriptions concerning national security, and the date shown on this Acknowledgement Receipt will establish the international filing date of the application.



UNITED STATES DEPARTMENT OF COMMERCE United States Patent and Trademark Office Address: COMMISSIONER FOR PATENTS P.O. Box 1450 Alexandria, Virginia 22313-1450 www.uspto.gov

NOTICE OF ALLOWANCE AND FEE(S) DUE

VOLPE AND KOENIG, P.C. UNITED PLAZA 30 SOUTH 17TH STREET PHILADELPHIA, PA 19103 EXAMINER

REGO, DOMINIC E

ART UNIT PAPER NUMBER

2647

DATE MAILED: 09/26/2014

APPLICATION NO.	FILING DATE	FIRST NAMED INVENTOR	ATTORNEY DOCKET NO.	CONFIRMATION NO.
10/917.968	08/12/2004	Nicholas William Anderson	IPW2-USAP191629	3609

TITLE OF INVENTION: Power control in a wireless communication system

APPLN. TYPE	ENTITY STATUS	ISSUE FEE DUE	PUBLICATION FEE DUE	PREV. PAID ISSUE FEE	TOTAL FEE(S) DUE	DATE DUE
nonprovisional	UNDISCOUNTED	\$960	\$0	\$0	\$960	12/26/2014

THE APPLICATION IDENTIFIED ABOVE HAS BEEN EXAMINED AND IS ALLOWED FOR ISSUANCE AS A PATENT. PROSECUTION ON THE MERITS IS CLOSED. THIS NOTICE OF ALLOWANCE IS NOT A GRANT OF PATENT RIGHTS. THIS APPLICATION IS SUBJECT TO WITHDRAWAL FROM ISSUE AT THE INITIATIVE OF THE OFFICE OR UPON PETITION BY THE APPLICANT. SEE 37 CFR 1.313 AND MPEP 1308.

THE ISSUE FEE AND PUBLICATION FEE (IF REQUIRED) MUST BE PAID WITHIN THREE MONTHS FROM THE MAILING DATE OF THIS NOTICE OR THIS APPLICATION SHALL BE REGARDED AS ABANDONED. THIS STATUTORY PERIOD CANNOT BE EXTENDED. SEE 35 U.S.C. 151. THE ISSUE FEE DUE INDICATED ABOVE DOES NOT REFLECT A CREDIT FOR ANY PREVIOUSLY PAID ISSUE FEE IN THIS APPLICATION. IF AN ISSUE FEE HAS PREVIOUSLY BEEN PAID IN THIS APPLICATION (AS SHOWN ABOVE), THE RETURN OF PART B OF THIS FORM WILL BE CONSIDERED A REQUEST TO REAPPLY THE PREVIOUSLY PAID ISSUE FEE TOWARD THE ISSUE FEE NOW DUE.

HOW TO REPLY TO THIS NOTICE:

I. Review the ENTITY STATUS shown above. If the ENTITY STATUS is shown as SMALL or MICRO, verify whether entitlement to that entity status still applies.

If the ENTITY STATUS is the same as shown above, pay the TOTAL FEE(S) DUE shown above.

If the ENTITY STATUS is changed from that shown above, on PART B - FEE(S) TRANSMITTAL, complete section number 5 titled "Change in Entity Status (from status indicated above)".

For purposes of this notice, small entity fees are 1/2 the amount of undiscounted fees, and micro entity fees are 1/2 the amount of small entity fees

II. PART B - FEE(S) TRANSMITTAL, or its equivalent, must be completed and returned to the United States Patent and Trademark Office (USPTO) with your ISSUE FEE and PUBLICATION FEE (if required). If you are charging the fee(s) to your deposit account, section "4b" of Part B - Fee(s) Transmittal should be completed and an extra copy of the form should be submitted. If an equivalent of Part B is filed, a request to reapply a previously paid issue fee must be clearly made, and delays in processing may occur due to the difficulty in recognizing the paper as an equivalent of Part B.

III. All communications regarding this application must give the application number. Please direct all communications prior to issuance to Mail Stop ISSUE FEE unless advised to the contrary.

IMPORTANT REMINDER: Utility patents issuing on applications filed on or after Dec. 12, 1980 may require payment of maintenance fees. It is patentee's responsibility to ensure timely payment of maintenance fees when due.

PART B - FEE(S) TRANSMITTAL

Complete and send this form, together with applicable fee(s), to: Mail Mail Stop ISSUE FEE

Commissioner for Patents P.O. Box 1450

Alexandria, Virginia 22313-1450

(571)-273-2885 or <u>Fax</u>

INSTRUCTIONS: This form should be used for transmitting the ISSUE FEE and PUBLICATION FEE (if required). Blocks 1 through 5 should be completed where appropriate. All further correspondence including the Patent, advance orders and notification of maintenance fees will be mailed to the current correspondence address as indicated unless corrected below or directed otherwise in Block 1, by (a) specifying a new correspondence address; and/or (b) indicating a separate "FEE ADDRESS" for

CURRENT CORRESPONDENCE ADDRESS (Note: Use Block 1 for any change of address)

Authorized Signature

Typed or printed name

maintenance ree notifica	mons.							
CURRENT CORRESPOND	DENCE ADDRESS (Note: Use Bl	lock 1 for any change of addr	ress) Fe	Note: A certificate of mailing can only be used for domestic mailings of the Fee(s) Transmittal. This certificate cannot be used for any other accompanyin papers. Each additional paper, such as an assignment or formal drawing, must have its own certificate of mailing or transmission.				
3624 VOLPE AND UNITED PLAZ 30 SOUTH 17T	KOENIG, P.C. A	5/2014	I I St ad tra	Centereby certify that the test Postal Service of the Mainsmitted to the USF	rtificate nis Fee(s with suff Il Stop PTO (57)	of Mailing or Trans s) Transmittal is being ficient postage for firs ISSUE FEE address 1) 273-2885, on the da	mission g deposited with the United st class mail in an envelope above, or being facsimile ate indicated below.	
PHILADELPHI			L				(Depositor's name)	
	·		L				(Signature)	
			L				(Date)	
APPLICATION NO.	FILING DATE		FIRST NAMED INVENTO	DR	ATTO	RNEY DOCKET NO.	CONFIRMATION NO.	
10/917,968	08/12/2004		Nicholas William Anders			V2-USAP191629	3609	
TITLE OF INVENTION		eless communication s		on.	11 ,	, 2 est (1) (2)	3007	
APPLN. TYPE	ENTITY STATUS	ISSUE FEE DUE	PUBLICATION FEE DUE	E PREV. PAID ISSU	E FEE	TOTAL FEE(S) DUE	DATE DUE	
nonprovisional	UNDISCOUNTED	\$960	\$0	\$0		\$960	12/26/2014	
EXAM	MINER	ART UNIT	CLASS-SUBCLASS					
REGO, DO	OMINIC E	2647	455-522000	_				
1. Change of correspondence address or indication of "Fee Address" (37 CFR 1.363). Change of correspondence address (or Change of Correspondence Address form PTO/SB/122) attached. The registered Address indication (or "Fee Address" Indication form PTO/SB/47; Rev 03-02 or more recent) attached. Use of a Customer Number is required. 2. For printing on the patent front page, list (1) The names of up to 3 registered patent attorneys or agents OR, alternatively, (2) The name of a single firm (having as a member a registered attorney or agent) and the names of up to 2 registered patent attorneys or agents. If no name is listed, no name will be printed.								
PLEASE NOTE: Un recordation as set fort (A) NAME OF ASSI	less an assignee is ident th in 37 CFR 3.11. Comp GNEE	ified below, no assign pletion of this form is	ON THE PATENT (print or to the data will appear on the NOT a substitute for filing a (B) RESIDENCE: (CIT to printed on the patent):	patent. If an assign n assignment. 'Y and STATE OR	COUNT	TRY)	ocument has been filed for	
4a. The following fee(s) Issue Fee Publication Fee (N	No small entity discount p	permitted)	4b. Payment of Fee(s): (Pl A check is enclosed Payment by credit c The Director is hereloverpayment, to Dep	ease first reapply a . ard. Form PTO-203	ny prev 8 is attac	riously paid issue fee and the ched.	shown above)	
	ntus (from status indicate ng micro entity status. Se ng small entity status. See	ee 37 CFR 1.29	fee payment in the micr	o entity amount wil on was previously ur	l not be : ider mic	accepted at the risk of ro entity status, check	D/SB/15A and 15B), issue application abandonment. ing this box will be taken	
Applicant changing	ng to regular undiscounte	d fee status.		ox will be taken to l			tlement to small or micro	
NOTE: This form must b	oe signed in accordance v	with 37 CFR 1.31 and	1.33. See 37 CFR 1.4 for sig	nature requirements	and cer	tifications.		

Page 2 of 3

Date

Registration No. _



UNITED STATES PATENT AND TRADEMARK OFFICE

UNITED STATES DEPARTMENT OF COMMERCE United States Patent and Trademark Office Address: COMMISSIONER FOR PATENTS

P.O. Box 1450 Alexandria, Virginia 22313-1450 www.uspto.gov

DATE MAILED: 09/26/2014

APPLICATION NO.	FILING DATE	FIRST NAMED INVENTOR	ATTORNEY DOCKET NO.	CONFIRMATION NO.
10/917,968	08/12/2004	Nicholas William Anderson	IPW2-USAP191629	3609
3624 75'	90 09/26/2014		EXAM	INER
VOLPE AND KO	DENIG, P.C.	REGO, DOMINIC E		
UNITED PLAZA				
30 SOUTH 17TH S	STREET		ART UNIT	PAPER NUMBER
PHILADELPHIA,	PA 19103		2647	

Determination of Patent Term Adjustment under 35 U.S.C. 154 (b)

(Applications filed on or after May 29, 2000)

The Office has discontinued providing a Patent Term Adjustment (PTA) calculation with the Notice of Allowance.

Section 1(h)(2) of the AIA Technical Corrections Act amended 35 U.S.C. 154(b)(3)(B)(i) to eliminate the requirement that the Office provide a patent term adjustment determination with the notice of allowance. See Revisions to Patent Term Adjustment, 78 Fed. Reg. 19416, 19417 (Apr. 1, 2013). Therefore, the Office is no longer providing an initial patent term adjustment determination with the notice of allowance. The Office will continue to provide a patent term adjustment determination with the Issue Notification Letter that is mailed to applicant approximately three weeks prior to the issue date of the patent, and will include the patent term adjustment on the patent. Any request for reconsideration of the patent term adjustment determination (or reinstatement of patent term adjustment) should follow the process outlined in 37 CFR 1.705.

Any questions regarding the Patent Term Extension or Adjustment determination should be directed to the Office of Patent Legal Administration at (571)-272-7702. Questions relating to issue and publication fee payments should be directed to the Customer Service Center of the Office of Patent Publication at 1-(888)-786-0101 or (571)-272-4200.

OMB Clearance and PRA Burden Statement for PTOL-85 Part B

The Paperwork Reduction Act (PRA) of 1995 requires Federal agencies to obtain Office of Management and Budget approval before requesting most types of information from the public. When OMB approves an agency request to collect information from the public, OMB (i) provides a valid OMB Control Number and expiration date for the agency to display on the instrument that will be used to collect the information and (ii) requires the agency to inform the public about the OMB Control Number's legal significance in accordance with 5 CFR 1320.5(b).

The information collected by PTOL-85 Part B is required by 37 CFR 1.311. The information is required to obtain or retain a benefit by the public which is to file (and by the USPTO to process) an application. Confidentiality is governed by 35 U.S.C. 122 and 37 CFR 1.14. This collection is estimated to take 12 minutes to complete, including gathering, preparing, and submitting the completed application form to the USPTO. Time will vary depending upon the individual case. Any comments on the amount of time you require to complete this form and/or suggestions for reducing this burden, should be sent to the Chief Information Officer, U.S. Patent and Trademark Office, U.S. Department of Commerce, P.O. Box 1450, Alexandria, Virginia 22313-1450. DO NOT SEND FEES OR COMPLETED FORMS TO THIS ADDRESS. SEND TO: Commissioner for Patents, P.O. Box 1450, Alexandria, Virginia 22313-1450. Under the Paperwork Reduction Act of 1995, no persons are required to respond to a collection of information unless it displays a valid OMB control number.

Privacy Act Statement

The Privacy Act of 1974 (P.L. 93-579) requires that you be given certain information in connection with your submission of the attached form related to a patent application or patent. Accordingly, pursuant to the requirements of the Act, please be advised that: (1) the general authority for the collection of this information is 35 U.S.C. 2(b)(2); (2) furnishing of the information solicited is voluntary; and (3) the principal purpose for which the information is used by the U.S. Patent and Trademark Office is to process and/or examine your submission related to a patent application or patent. If you do not furnish the requested information, the U.S. Patent and Trademark Office may not be able to process and/or examine your submission, which may result in termination of proceedings or abandonment of the application or expiration of the patent.

The information provided by you in this form will be subject to the following routine uses:

- 1. The information on this form will be treated confidentially to the extent allowed under the Freedom of Information Act (5 U.S.C. 552) and the Privacy Act (5 U.S.C 552a). Records from this system of records may be disclosed to the Department of Justice to determine whether disclosure of these records is required by the Freedom of Information Act.
- 2. A record from this system of records may be disclosed, as a routine use, in the course of presenting evidence to a court, magistrate, or administrative tribunal, including disclosures to opposing counsel in the course of settlement negotiations.
- 3. A record in this system of records may be disclosed, as a routine use, to a Member of Congress submitting a request involving an individual, to whom the record pertains, when the individual has requested assistance from the Member with respect to the subject matter of the record.
- 4. A record in this system of records may be disclosed, as a routine use, to a contractor of the Agency having need for the information in order to perform a contract. Recipients of information shall be required to comply with the requirements of the Privacy Act of 1974, as amended, pursuant to 5 U.S.C. 552a(m).
- 5. A record related to an International Application filed under the Patent Cooperation Treaty in this system of records may be disclosed, as a routine use, to the International Bureau of the World Intellectual Property Organization, pursuant to the Patent Cooperation Treaty.
- 6. A record in this system of records may be disclosed, as a routine use, to another federal agency for purposes of National Security review (35 U.S.C. 181) and for review pursuant to the Atomic Energy Act (42 U.S.C.
- 7. A record from this system of records may be disclosed, as a routine use, to the Administrator, General Services, or his/her designee, during an inspection of records conducted by GSA as part of that agency's responsibility to recommend improvements in records management practices and programs, under authority of 44 U.S.C. 2904 and 2906. Such disclosure shall be made in accordance with the GSA regulations governing inspection of records for this purpose, and any other relevant (i.e., GSA or Commerce) directive. Such disclosure shall not be used to make determinations about individuals.
- 8. A record from this system of records may be disclosed, as a routine use, to the public after either publication of the application pursuant to 35 U.S.C. 122(b) or issuance of a patent pursuant to 35 U.S.C. 151. Further, a record may be disclosed, subject to the limitations of 37 CFR 1.14, as a routine use, to the public if the record was filed in an application which became abandoned or in which the proceedings were terminated and which application is referenced by either a published application, an application open to public inspection or an issued patent.
- 9. A record from this system of records may be disclosed, as a routine use, to a Federal, State, or local law enforcement agency, if the USPTO becomes aware of a violation or potential violation of law or regulation.

	10/917,968				
Nation of Allowability	Examiner	Art Unit	AIA (First Inventor to		
Notice of Allowability	DOMINIC E. REGO	2647	File) Status		
			No		
The MAILING DATE of this communication appear All claims being allowable, PROSECUTION ON THE MERITS IS (herewith (or previously mailed), a Notice of Allowance (PTOL-85) of NOTICE OF ALLOWABILITY IS NOT A GRANT OF PATENT RIC of the Office or upon petition by the applicant. See 37 CFR 1.313	OR REMAINS) CLOSED in this apport of the appropriate communication GHTS. This application is subject to	plication. If not will be mailed	included in due course. THIS		
1. ☑ This communication is responsive to <u>09/18/2014</u> .					
A declaration(s)/affidavit(s) under 37 CFR 1.130(b) was/	were filed on				
2. An election was made by the applicant in response to a restr requirement and election have been incorporated into this ac		:he interview on	; the restriction		
3. The allowed claim(s) is/are 51-92. As a result of the allowed Highway program at a participating intellectual property office http://www.uspto.gov/patents/init_events/pph/index.jsp or ser	e for the corresponding application.	. For more infor			
4. Acknowledgment is made of a claim for foreign priority under	35 U.S.C. § 119(a)-(d) or (f).				
Certified copies: a) All b) Some *c) None of the: 1. Certified copies of the priority documents have 2. Certified copies of the priority documents have 3. Copies of the certified copies of the priority documents have International Bureau (PCT Rule 17.2(a)). * Certified copies not received: Applicant has THREE MONTHS FROM THE "MAILING DATE" of noted below. Failure to timely comply will result in ABANDONMETHIS THREE-MONTH PERIOD IS NOT EXTENDABLE. 5. CORRECTED DRAWINGS (as "replacement sheets") must	been received in Application No uments have been received in this of this communication to file a reply ENT of this application.	national stage a			
including changes required by the attached Examiner's Paper No./Mail Date	Amendment / Comment or in the C	Office action of			
Identifying indicia such as the application number (see 37 CFR 1.8 each sheet. Replacement sheet(s) should be labeled as such in the			(not the back) of		
6. DEPOSIT OF and/or INFORMATION about the deposit of BI attached Examiner's comment regarding REQUIREMENT FO			he		
Attachment(s) 1. ☐ Notice of References Cited (PTO-892) 2. ☑ Information Disclosure Statements (PTO/SB/08), Paper No./Mail Date 3. ☐ Examiner's Comment Regarding Requirement for Deposit of Biological Material 4. ☐ Interview Summary (PTO-413), Paper No./Mail Date	5. ☐ Examiner's Amend 6. ☑ Examiner's Statem 7. ☐ Other				

U.S. Patent and Trademark Office PTOL-37 (Rev. 08-13)

Application/Control Number: 10/917,968 Page 2

Art Unit: 2647

1. The present application is being examined under the pre-AIA first to invent provisions.

DETAILED ACTION

Allowable Subject Matter

- 2. Claims 51-92 are allowed.
- 3. The following is an examiner's statement of reasons for allowance:

Regarding claims 51, 58, 65, 72, 79, and 86, the prior art of record, specifically Zeira et al. (International Publication Number #WO 2000/57574) teaches a method performed by user equipment (UE), the method comprising:

receiving, by the UE, an indication of whether accumulation of transmit power control (TPC) commands is enabled (Page 4, line 17-Page 5, line 8);

determining, by the UE, a path loss of a downlink channel (*Page 4, line 18-Page 5, line 8, Zeira teaches the first station (base station) transmits power commands based on in part a reception quality of the received communications. The first station (base station) transmits a second communication (remote terminal) having a transmission power level in a first time slot. The second station receives the second communication and the power commands. A power level of the second communication as received is measured (calculated). A path loss estimate is determined based on in part the measured received second communication power level and the first communication power level)).*

Application/Control Number: 10/917,968 Page 3

Art Unit: 2647

However, as a whole, none of the prior art cited alone or in combination provides the motivation to teach receiving, on a single physical channel by the UE if accumulation is enabled, an allocation of a scheduled uplink resource and a TPC command, wherein the TPC command is accumulated with other received TPC commands;

calculating, by the UE if accumulation is enabled, transmit power in association with an uplink communication based on both the path loss and the accumulated TPC commands; and

receiving, on the single physical channel by the UE if accumulation is not enabled, an allocation of a scheduled uplink resource to transmit data at a power level calculated by the UE based on the path loss.

Dependent claims 52-57, 59-64, 66-71, 73-78, 80-85, and 87-92 are allowed for the same reason.

Any comments considered necessary by applicant must be submitted no later than the payment of the issue fee and, to avoid processing delays, should preferably accompany the issue fee. Such submissions should be clearly labeled "Comments on Statement of Reasons for Allowance."

Application/Control Number: 10/917,968 Page 4

Art Unit: 2647

Conclusion

Any inquiry concerning this communication or earlier communications from the examiner should be directed to DOMINIC E. REGO whose telephone number is (571)272-8132. The examiner can normally be reached on Monday-Friday, 9:00 am-5:30 pm.

If attempts to reach the examiner by telephone are unsuccessful, the examiner's supervisor, Nay A. Maung can be reached on 571-272-7882. The fax phone number for the organization where this application or proceeding is assigned is 571-273-8300.

Information regarding the status of an application may be obtained from the Patent Application Information Retrieval (PAIR) system. Status information for published applications may be obtained from either Private PAIR or Public PAIR. Status information for unpublished applications is available through Private PAIR only. For more information about the PAIR system, see http://pair-direct.uspto.gov. Should you have questions on access to the Private PAIR system, contact the Electronic Business Center (EBC) at 866-217-9197 (toll-free). If you would like assistance from a USPTO Customer Service Representative or access to the automated information system, call 800-786-9199 (IN USA OR CANADA) or 571-272-1000.

/DOMINIC E REGO/ Primary Examiner, Art Unit 2647 Tel 571-272-8132

EAST Search History

EAST Search History (Prior Art)

Ref #	Hits	Search Query	DBs	Default Operator	Plurals	Time Stamp
L1	262	(down\$link forward\$link forward near2 link) near5 (physical near2 channel) same resource near5 allocat\$3 same (power near3 command\$3 tpc)	US- PGPUB; USPAT	OR	ON	2014/09/23 09:03
L2	0	1 same enabl\$3 same disabl\$3	US- PGPUB; USPAT	OR	ON	2014/09/23 09:04
L3	9	1 same allocat\$3 with schedul\$3 with (up\$link reverse) with resource same (power near2 command\$3 tpc)	US- PGPUB; USPAT	OR	ON	2014/09/23 09:05
L4	34163	455/522,68- 70,115.3,126,135,226.3,277.2,422.1,450- 453,456.2,464,509,510.ccls. 370/318.ccls.	US- PGPUB; USPAT	OR	ON	2014/09/23 09:05
L5	0	3 and (@ad <= "20040812" @rlad <= "20040812" @pd <= "20040812")	US- PGPUB; USPAT	OR	ON	2014/09/23 09:06
L6	1	3 and 4	US- PGPUB; USPAT	OR	ON	2014/09/23 09:06
L7	1266	schedul\$3 same (path\$loss path near loss)	US- PGPUB; USPAT	OR	ON	2014/09/23 09:06
L8	90	7 same (power near2 command\$3 tpc)	US- PGPUB; USPAT	OR	ON	2014/09/23 09:06
L9	18	8 same resource near2 allocat\$3	US- PGPUB; USPAT	OR	ON	2014/09/23 09:07
L10	0	9 and (@ad <= "20040812" @rlad <= "20040812" @pd <= "20040812")	US- PGPUB; USPAT	OR	ON	2014/09/23 09:07
L11	1	3 and 9	US- PGPUB; USPAT	OR	ON	2014/09/23 09:08

9/23/2014 9:08:17 AM

C:\ Users\ drego\ Documents\ EAST\ Workspaces\ 10917968b.wsp

EAST Search History

EAST Search History (Prior Art)

Ref #	Hits	Search Query	DBs	Default Operator	Plurals	Time Stamp
S24	156	(nicholas near2 anderson).in.	US- PGPUB; USPAT	OR	ON	2014/08/30 07:54
S25	96	(intellectual near2 ventures near2 holding).as.	US- PGPUB; USPAT	OR	ON	2014/08/30 07:54
S26	3	((down\$link forward\$link forward near2 link) with channel same resource near5 allocat\$3 same (power with command\$3 tpc) same (up\$link reverse\$link reverse near link) same (path\$loss path near2 loss)).clm.	US- PGPUB; USPAT	OR	ON	2014/08/30 07:57
S27	2	S24 and S26	US- PGPUB; USPAT	OR	ON	2014/08/30 07:57
S28	2	S25 and S26	US- PGPUB; USPAT	OR	ON	2014/08/30 07:57
S29	6	(resource with allocat\$3 same (power near3 command\$3 tpc) same (path\$loss path near2 loss)).clm.	US- PGPUB; USPAT	OR	ON	2014/08/30 07:58
S30	2	S25 and S27	US- PGPUB; USPAT	OR	ON	2014/08/30 07:59
S31	2	S24 and S27	US- PGPUB; USPAT	OR	ON	2014/08/30 07:59

9/22/2014 5:53:08 PM

C:\ Users\ drego\ Documents\ EAST\ Workspaces\ 13726976.wsp

EAST Search History

EAST Search History (Prior Art)

Ref #	f Hits Search Query 7 (down\$link forward\$link forward near2 link) with channel same resource near5 allocat\$3 same (power with command\$3 tpc) same (up\$link reverse\$link reverse near link) same (path\$loss path near2 loss)		DBs	Default Operator	Plurals	Time Stamp
S32			US- PGPUB; USPAT	OR	ON	2014/08/30 07:59
S33	33822	822 455/522,68- 70,115.3,126,135,226.3,277.2,422.1,450- 453,456.2,464,509,510.ccls. 370/318.ccls.		OR	ON	2014/08/30 08:00
S34	0	S32 and S33	US- PGPUB; USPAT	OR	ON	2014/08/30 08:00
S35	77	resource with allocat\$3 same (power near3 command\$3 tpc) same (path\$loss path near2 loss)	US- PGPUB; USPAT	OR	ON	2014/08/30 08:01
S36	28	S33 and S35	US- PGPUB; USPAT	OR	ON	2014/08/30 08:01
S37	0	\$36 and (@ad <= "20040812" @rlad <= "20040812" @pd <= "20040812")	US- PGPUB; USPAT	OR	ON	2014/08/30 08:02
S38	23020	(transmi\$6 send\$3 forward\$3 deliver\$3 provid\$3) with physical near2 channel		OR	ON	2014/08/30 08:03
S39	1130	resourc\$3 near3 allocat\$3 with (power near3 command\$3 tpc)	US- PGPUB; USPAT	OR	ON	2014/08/30 08:04
S40	1123	resourc\$3 near3 allocat\$3 with (power near3 commands tpc)	US- PGPUB; USPAT	OR	ON	2014/08/30 08:05
S41	124	S38 same S40	US- PGPUB; USPAT	OR	ON	2014/08/30 08:05
S42	710	resourc\$3 near3 allocat\$3 near3 information with (power near3 commands tpc)	US- PGPUB; USPAT	OR	ON	2014/08/30 08:05
S43	118	S38 same S42	US- PGPUB; USPAT	OR	ON	2014/08/30 08:05
S44	1	resourc\$3 near3 allocat\$3 near3 information with (power near3 commands tpc) with (path\$loss path near2 loss) same format\$3 near3 (uplink reverse) near2 signal		OR	ON	2014/08/30 08:07
S45	2	resourc\$3 near3 allocat\$3 near3 information same (power near3 commands tpc) same (path\$loss path near2 loss) same format\$3 near3 (uplink reverse) near2 signal		OR	ON	2014/08/30 08:08
S46		resourc\$3 near3 allocat\$3 near3 information	US- PGPUB;	OR	ON	2014/08/30 08:08

			USPAT			
S47		S46 same (path\$loss path near2 loss) same format\$3 near3 (uplink reverse) near2 signal	US- PGPUB; USPAT	OR	ON	2014/08/30 08:09
S48		(transmi\$6 send\$3 forward\$3 deliver\$3 provid\$3) with resource\$1 near3 allocat\$3 near3 information with (power with command\$3 tpc)	US- PGPUB; USPAT	OR	3	2014/08/30 08:15
S49	6	S48 and (@ad <= "20040812" @rlad <= "20040812" @pd <= "20040812")	US- PGPUB; USPAT	OR	ON	2014/08/30 08:15

9/22/2014 6:05:47 PM

C:\ Users\ drego\ Documents\ EAST\ Workspaces\ 13726976.wsp

Issue Classification



Application/Control No.	Applicant(s)/Patent Under Reexamination
10917968	ANDERSON, NICHOLAS WILLIAM
Examiner	Art Unit

2647

СРС				
Symbol			Туре	e Version
H04W	72	/ 0473	F	2013-01-01
H04W	52	/ 06	I	2013-01-01
H04W	52	/ 24	I	2013-01-01
H04W	52	/ 08	A	2013-01-01
H04W	52	/ 10	A	2013-01-01
H04W	52	/ 12	A	2013-01-01
H04W	52	/ 221	A	2013-01-01
H04W	52	242	A	2013-01-01
H04W	52	/ 243	A	2013-01-01

DOMINIC E REGO

CPC Combination Sets									
Symbol	Туре	Set	Ranking	Version					

NONE		Total Clain	ns Allowed:
(Assistant Examiner)	(Date)	4	2
/DOMINIC E REGO/ Primary Examiner.Art Unit 2647	09/23/2014	O.G. Print Claim(s)	O.G. Print Figure
(Primary Examiner)	(Date)	1	1

U.S. Patent and Trademark Office Part of Paper No.

Issue Classification



Application/Control No.	Applicant(s)/Patent Under Reexamination
10917968	ANDERSON, NICHOLAS WILLIAM
	,
Examiner	Art Unit
DOMINIC E REGO	2647

US ORIGINAL CLASSIFICATION										INTERNATIONAL	CLA	SS	IFIC	ATION	
	CLASS			SUBCLASS					С	LAIMED			N	ON-CLAIMED	_
455			522			Н	0	4	В	7 / 00 (2006.01.01)					
	С	ROSS REF	ERENCE((S)											
CLASS	su	BCLASS (ON	E SUBCLAS	S PER BLO	CK)										
455	68	69													
															_
															_

NONE		Total Clain	ns Allowed:		
(Assistant Examiner)	(Date)	42			
/DOMINIC E REGO/ Primary Examiner.Art Unit 2647	09/23/2014	O.G. Print Claim(s) O.G. Print Figur			
(Primary Examiner)	(Date)	1	1		

U.S. Patent and Trademark Office Part of Paper No.

Issue Classification



Application/Control No.	Applicant(s)/Patent Under Reexamination
10917968	ANDERSON, NICHOLAS WILLIAM
Examiner	Art Unit
DOMINIC E REGO	2647

☐ Claims renumbered in the same order as presented by applicant									СР	A 🗵	₫ T.D.		R.1.4	47	
Final	Original	Final	Original	Final	Original	Final	Original	Final	Original	Final	Original	Final	Original	Final	Original
	1		17		33		49	15	65	31	81				
	2		18		34		50	16	66	32	82				
	3		19		35	1	51	17	67	33	83				
	4		20		36	2	52	18	68	34	84				
	5		21		37	3	53	19	69	35	85				
	6		22		38	4	54	20	70	36	86				
	7		23		39	5	55	21	71	37	87				
	8		24		40	6	56	22	72	38	88				
	9		25		41	7	57	23	73	39	89				
	10		26		42	8	58	24	74	40	90				
	11		27		43	9	59	25	75	41	91				
	12		28		44	10	60	26	76	42	92				
	13		29		45	11	61	27	77						
	14		30		46	12	62	28	78						
	15		31		47	13	63	29	79						
	16		32		48	14	64	30	80						

NONE		Total Clain	ns Allowed:		
(Assistant Examiner)	(Date)	42			
/DOMINIC E REGO/ Primary Examiner.Art Unit 2647	09/23/2014	O.G. Print Claim(s) O.G. Print Figur			
(Primary Examiner)	(Date)	1	1		

U.S. Patent and Trademark Office Part of Paper No.

Search Notes



Application/Control No.	Applicant(s)/Patent Under Reexamination
10917968	ANDERSON, NICHOLAS WILLIAM
Examiner	Art Unit
DOMINIC E REGO	2618

CPC- SEARCHED						
Symbol	Date	Examiner				
H04W 72/0473	6/13/2014	DR				
H04W 52/24	6/13/2014	DR				
H04W 52/242	6/13/2014	DR				
H04W 52/08	6/13/2014	DR				
H04W 52/10	6/13/2014	DR				
H04W 52/12	6/13/2014	DR				
H04W 52/221	6/13/2014	DR				
H04W 52/248	6/13/2014	DR				

CPC COMBINATION SETS - SEARC	CHED	
Symbol	Date	Examiner

	US CLASSIFICATION SEARCHED						
Class	Subclass	Date	Examiner				
455	522,68,69,115.3,126,127.1,296,127.2,67.11,434,436,135 ,226.3,277.2	7/28/2008	DR				
370	331,320,335,342,318,392,252,276,280	7/28/2008	DR				
375	147,130	7/28/2008	DR				

SEARCH NOTES							
Search Notes	Date	Examiner					
Consulted SPE Duc Nguyen regarding Restriction requirement	3/13/08	DR					
Updated East Search	7/28/2008	DR					
Updated East, Google, Inventor, and NPL search	3/15/2009	DR					
Updated East Search	12/31/2009	DR					
Updated above search	6/13/2014	DR					
Updated above search	9/23/2014	DR					

	INTERFERENCE SEARCH		
US Class/ CPC Symbol	US Subclass / CPC Group	Date	Examiner
•	PGPUB Text Search-See Interference Search History	9/23/2014	DR

U.S. Patent and Trademark Office Part of Paper No. :

Beceipt date: 08/25/2014

10917968 - GALL: 2647

Doc description: Information Disclosure Statement (IDS) Filed

Approved for use through 07/31/2012. OMB 0651-0031 U.S. Patent and Trademark Office; U.S. DEPARTMENT OF COMMERCE

Under the Paperwork Reduction Act of 1995, no persons are required to respond to a collection of information unless it contains a valid OMB control number.

	Application Number		10917968	
NICONAL TION DIGGI GOLIDE	Filing Date		08-12-2004	
NFORMATION DISCLOSURE STATEMENT BY APPLICANT Not for submission under 37 CFR 1.99)	First Named Inventor Nichol		cholas William Anderson	
	Art Unit		2647	
	Examiner Name	Domir	nic E. Rego	
	Attorney Docket Number		IPW2-USAP191629	

					U.S.I	PATENTS			Remove	
Examiner Initial*	Patent Number Issue Date			Pages,Columns,Lines where Relevant Passages or Relevant Figures Appear						
	1	8134994	B2	2012-03-13		Liu et al.		* Corresponds to JP 2004-248247		247
If you wis	h to ac	 ld additional U.S. Pate	_ nt citatio	ı n inform	ation pl	ease click the	Add button.		Add	
			U.S.P	ATENT	APPLIC	CATION PUBI	LICATIONS		Remove	
Examiner Initial*	- Cite No · · · · · · · · · · · · · · · · · ·		Kind Code ¹	Publication Name of Patentee or Applicant of cited Document		Pages,Columns,Lines where Relevant Passages or Relevant Figures Appear				
	1	20040190485	A1	2004-09-30		Khan		* Corresponds to JP 2004-289842		
If you wis	h to ac	 dd additional U.S. Publ	ished Ap	l plicatior	r citation	n information p	please click the Add	d butto	n. Add	
				FOREIG	3N PAT	ENT DOCUM	ENTS		Remove	
Examiner Initial*	Cite No	Foreign Document Number ³	reign Document Country Kind Publication Application Application		Name of Patented Applicant of cited Document	- 1	Pages,Columns,Lines where Relevant Passages or Relevant Figures Appear	T5		
	1									
If you wis	h to ac	ld additional Foreign P	atent Do	cument	itation	information pl	ease click the Add	buttor	Add	l
			NON	I-PATE	NT LITE	RATURE DO	CUMENTS		Remove	
Examiner Initials* Cite No Include name of the author (in CAPITAL LETTERS), title of the article (when appropriate), title of the item (book, magazine, journal, serial, symposium, catalog, etc), date, pages(s), volume-issue number(s), publisher, city and/or country where published.					T5					

Receipt date	e: 08/25/2014	Application Number	10917968	109179	68 - GAU:	2647
		Filing Date	08-12-2004			
	TION DISCLOSURE	First Named Inventor	First Named Inventor Nicholas William Anderson			
	NT BY APPLICANT	Art Unit	2647			
(Not for Subm	ission under 37 CFR 1.99)	Examiner Name	Dominic E. Rego			
		Attorney Docket Numb	er IPW2-USAP19	1629		
1	NON-FINAL REJECTION, U.S. F	Patent Application No. 13/726	5,976, dated May 22, 20	014.		
2	NON-FINAL REJECTION, U.S. Patent Application No. 13/727,153, dated May 22, 2014.					
3	OFFICE ACTION, Japanese Pate	ent Application No. 2011-234	218, dated December	6, 2012.		
4	OFFICE ACTION, Japanese Pate	ent Application No. 2011-234	218, dated December	6, 2012.		
If you wish to a	dd additional non-patent literatu	ıre document citation info	mation please click t	he Add button	Add	
		EXAMINER SIGNA	TURE			
Examiner Signa	ature /Dominic Reg	go/	Date Consi	dered 0	9/22/2014	
	nitial if reference considered, who conformance and not consider				_	а

¹ See Kind Codes of USPTO Patent Documents at <u>www.USPTO.GOV</u> or MPEP 901.04. ² Enter office that issued the document, by the two-letter code (WIPO Standard ST.3). ³ For Japanese patent documents, the indication of the year of the reign of the Emperor must precede the serial number of the patent document. ⁴ Kind of document by the appropriate symbols as indicated on the document under WIPO Standard ST.16 if possible. ⁵ Applicant is to place a check mark here if English language translation is attached.

PTO/SB/08a (01-10)
Approved for use through 07/31/2012. OMB 0651-0031
U.S. Patent and Trademark Office; U.S. DEPARTMENT OF COMMERCE

Under the Paperwork Reduction Act of 1995, no persons are required to respond to a collection of information unless it contains a valid OMB control number.

	Application Number		10917968	
INFORMATION BIOOL COURT	Filing Date		2004-08-12	
INFORMATION DISCLOSURE	First Named Inventor Nichol		holas William Anderson	
STATEMENT BY APPLICANT (Not for submission under 37 CFR 1.99)	Art Unit		2647	
(Not for Submission under or of K 1.00)	Examiner Name	Domir	nic E. Rego	
	Attorney Docket Number		IPW2-USAP191629	

U.S.PATENTS Remove										
U.S.FATENTS										
Examiner Initial*	Cite No	Patent Number	Kind Code ¹	lssue Date		Name of Patentee or Applicant of cited Document		Pages,Columns,Lines where Relevant Passages or Relevant Figures Appear		
	1									
If you wish to add additional U.S. Patent citation information please click the Add button. Add										
U.S.PATENT APPLICATION PUBLICATIONS Remove										
Examiner Initial*	Cite N	o Publication Number	Kind Code ¹	Publication Date		Name of Pate of cited Docu	entee or Applicant ment	Relev	s,Columns,Lines where vant Passages or Releves es Appear	
	1	20050073973	A1	2005-04	-07	LaRoia et al.				
If you wish to add additional U.S. Published Application citation information please click the Add button. Add										
				FOREIG	SN PAT	ENT DOCUM	ENTS		Remove	
Examiner Initial*		Foreign Document Number ³	1 1		Kind Code ⁴	Publication Date	Name of Patentee Applicant of cited Document		Pages,Columns,Lines where Relevant Passages or Relevant Figures Appear	T5
	1									
If you wish to add additional Foreign Patent Document citation information please click the Add button Add										
NON-PATENT LITERATURE DOCUMENTS Remove										
Examiner Initials* Cite No Include name of the author (in CAPITAL LETTERS), title of the article (when appropriate), title of the item (book, magazine, journal, serial, symposium, catalog, etc), date, pages(s), volume-issue number(s), publisher, city and/or country where published.								T 5		

INFORMATION DISCLOSURE STATEMENT BY APPLICANT

(Not for submission under 37 CFR 1.99)

Application Number		10917968
Filing Date		2004-08-12
First Named Inventor	Nicho	las William Anderson
Art Unit		2647
Examiner Name Domin		nic E. Rego
Attorney Docket Number		IPW2-USAP191629

	1								
If you wish to add additional non-patent literature document citation information please click the Add button Add									
EXAMINER SIGNATURE									
Examiner Signature		ture	Date Considered						
*EXAMINER: Initial if reference considered, whether or not citation is in conformance with MPEP 609. Draw line through a citation if not in conformance and not considered. Include copy of this form with next communication to applicant.									
¹ See Kind Codes of USPTO Patent Documents at <u>www.USPTO.GOV</u> or MPEP 901.04. ² Enter office that issued the document, by the two-letter code (WIPO Standard ST.3). ³ For Japanese patent documents, the indication of the year of the reign of the Emperor must precede the serial number of the patent document. ⁴ Kind of document by the appropriate symbols as indicated on the document under WIPO Standard ST.16 if possible. ⁵ Applicant is to place a check mark here if English language translation is attached.									

INFORMATION DISCLOSURE STATEMENT BY APPLICANT

(Not for submission under 37 CFR 1.99)

Application Number		10917968	
Filing Date		2004-08-12	
First Named Inventor	Nicho	las William Anderson	
Art Unit		2647	
Examiner Name	Dominic E. Rego		
Attorney Docket Number		IPW2-USAP191629	

Please see 37 CFR 1.97 and 1.98 to make the appropriate selection(s):								
	That each item of information contained in the information disclosure statement was first cited in any communication from a foreign patent office in a counterpart foreign application not more than three months prior to the filing of the information disclosure statement. See 37 CFR 1.97(e)(1).							
OF	t							
	That no item of information contained in the information disclosure statement was cited in a communication from a foreign patent office in a counterpart foreign application, and, to the knowledge of the person signing the certification after making reasonable inquiry, no item of information contained in the information disclosure statement was known to any individual designated in 37 CFR 1.56(c) more than three months prior to the filing of the information disclosure statement. See 37 CFR 1.97(e)(2).							
	See attached certification statement.							
X	The fee set forth in 37 CFR 1.17 (p) has been submitted herewith.							
X	A certification sta	atement is not submitted herewith.						
		SIGNA						
	ignature of the ap n of the signature.	plicant or representative is required in accor	dance with CFR 1.33, 10.	18. Please see CFR 1.4(d) for the				
Sigi	nature	/Harry Vartanian/	Date (YYYY-MM-DD)	2014-09-23				
Nar	ne/Print	Harry Vartanian	Registration Number	56,787				
pub 1.14 app	lic which is to file of this collection in the lication form to the	mation is required by 37 CFR 1.97 and 1.98 (and by the USPTO to process) an application s estimated to take 1 hour to complete, inclue USPTO. Time will vary depending upon the lis form and/or suggestions for reducing this	on. Confidentiality is gove uding gathering, preparing ie individual case. Any col	rned by 35 U.S.C. 122 and 37 CFR and submitting the completed mments on the amount of time you				

Patent and Trademark Office, U.S. Department of Commerce, P.O. Box 1450, Alexandria, VA 22313-1450. DO NOT SEND FEES OR COMPLETED FORMS TO THIS ADDRESS. **SEND TO: Commissioner for Patents, P.O. Box 1450, Alexandria**,

CERTIFICATION STATEMENT

VA 22313-1450.

Privacy Act Statement

The Privacy Act of 1974 (P.L. 93-579) requires that you be given certain information in connection with your submission of the attached form related to a patent application or patent. Accordingly, pursuant to the requirements of the Act, please be advised that: (1) the general authority for the collection of this information is 35 U.S.C. 2(b)(2); (2) furnishing of the information solicited is voluntary; and (3) the principal purpose for which the information is used by the U.S. Patent and Trademark Office is to process and/or examine your submission related to a patent application or patent. If you do not furnish the requested information, the U.S. Patent and Trademark Office may not be able to process and/or examine your submission, which may result in termination of proceedings or abandonment of the application or expiration of the patent.

The information provided by you in this form will be subject to the following routine uses:

- The information on this form will be treated confidentially to the extent allowed under the Freedom of Information Act (5 U.S.C. 552) and the Privacy Act (5 U.S.C. 552a). Records from this system of records may be disclosed to the Department of Justice to determine whether the Freedom of Information Act requires disclosure of these record s.
- 2. A record from this system of records may be disclosed, as a routine use, in the course of presenting evidence to a court, magistrate, or administrative tribunal, including disclosures to opposing counsel in the course of settlement negotiations.
- 3. A record in this system of records may be disclosed, as a routine use, to a Member of Congress submitting a request involving an individual, to whom the record pertains, when the individual has requested assistance from the Member with respect to the subject matter of the record.
- A record in this system of records may be disclosed, as a routine use, to a contractor of the Agency having need for the information in order to perform a contract. Recipients of information shall be required to comply with the requirements of the Privacy Act of 1974, as amended, pursuant to 5 U.S.C. 552a(m).
- 5. A record related to an International Application filed under the Patent Cooperation Treaty in this system of records may be disclosed, as a routine use, to the International Bureau of the World Intellectual Property Organization, pursuant to the Patent Cooperation Treaty.
- 6. A record in this system of records may be disclosed, as a routine use, to another federal agency for purposes of National Security review (35 U.S.C. 181) and for review pursuant to the Atomic Energy Act (42 U.S.C. 218(c)).
- 7. A record from this system of records may be disclosed, as a routine use, to the Administrator, General Services, or his/her designee, during an inspection of records conducted by GSA as part of that agency's responsibility to recommend improvements in records management practices and programs, under authority of 44 U.S.C. 2904 and 2906. Such disclosure shall be made in accordance with the GSA regulations governing inspection of records for this purpose, and any other relevant (i.e., GSA or Commerce) directive. Such disclosure shall not be used to make determinations about individuals.
- 8. A record from this system of records may be disclosed, as a routine use, to the public after either publication of the application pursuant to 35 U.S.C. 122(b) or issuance of a patent pursuant to 35 U.S.C. 151. Further, a record may be disclosed, subject to the limitations of 37 CFR 1.14, as a routine use, to the public if the record was filed in an application which became abandoned or in which the proceedings were terminated and which application is referenced by either a published application, an application open to public inspections or an issued patent.
- 9. A record from this system of records may be disclosed, as a routine use, to a Federal, State, or local law enforcement agency, if the USPTO becomes aware of a violation or potential violation of law or regulation.

EFS Web 2.1.17

Electronic Patent Application Fee Transmittal							
Application Number:	10	10917968					
Filing Date:	12	12-Aug-2004					
Title of Invention:	Po	wer control in a wir	eless communic	ation system			
First Named Inventor/Applicant Name:	Nicholas William Anderson						
Filer:	Ha	rry Vartanian/Carey	Kulp				
Attorney Docket Number:	ΙΡV	V2-USAP191629					
Filed as Large Entity							
Utility under 35 USC 111(a) Filing Fees							
Description		Fee Code	Quantity	Amount	Sub-Total in USD(\$)		
Basic Filing:							
Pages:							
Claims:							
Miscellaneous-Filing:							
Petition:							
Patent-Appeals-and-Interference:							
Post-Allowance-and-Post-Issuance:							
Extension-of-Time:							

Description	Fee Code	Quantity	Amount	Sub-Total in USD(\$)
Miscellaneous:				
Submission- Information Disclosure Stmt	1806	1	180	180
	Tot	al in USD	(\$)	180

Electronic Acknowledgement Receipt				
EFS ID:	20218540			
Application Number:	10917968			
International Application Number:				
Confirmation Number:	3609			
Title of Invention:	Power control in a wireless communication system			
First Named Inventor/Applicant Name:	Nicholas William Anderson			
Customer Number:	3624			
Filer:	Harry Vartanian/Carey Kulp			
Filer Authorized By:	Harry Vartanian			
Attorney Docket Number:	IPW2-USAP191629			
Receipt Date:	23-SEP-2014			
Filing Date:	12-AUG-2004			
Time Stamp:	15:08:22			
Application Type:	Utility under 35 USC 111(a)			
Payment information:				

Payment information:

Submitted with Payment	yes
Payment Type	Credit Card
Payment was successfully received in RAM	\$180
RAM confirmation Number	1485
Deposit Account	
Authorized User	

File Listin	g:				
Document Number	Document Description	File Name	File Size(Bytes)/ Message Digest		Pages (if appl.)
	·		Eric	sson Exhibit 10	J10 -

1	Information Disclosure Statement (IDS) Form (SB08)	SB08.pdf	631618 05ff38314de2dc4d9011f3ae21fb35d7bf7b 230a	no	4
Warnings:					
Information:					
2	Fee Worksheet (SB06)	fee-info.pdf	30060	no	2
_	rec voltaneet (obee)	ree miorpa.	9e9c8b7c4d27956cf2e9047a7823a169f56a 2f5d		_
Warnings:					
Information:					
Total Files Size (in bytes):			: 60	51678	

This Acknowledgement Receipt evidences receipt on the noted date by the USPTO of the indicated documents, characterized by the applicant, and including page counts, where applicable. It serves as evidence of receipt similar to a Post Card, as described in MPEP 503.

New Applications Under 35 U.S.C. 111

If a new application is being filed and the application includes the necessary components for a filing date (see 37 CFR 1.53(b)-(d) and MPEP 506), a Filing Receipt (37 CFR 1.54) will be issued in due course and the date shown on this Acknowledgement Receipt will establish the filing date of the application.

National Stage of an International Application under 35 U.S.C. 371

If a timely submission to enter the national stage of an international application is compliant with the conditions of 35 U.S.C. 371 and other applicable requirements a Form PCT/DO/EO/903 indicating acceptance of the application as a national stage submission under 35 U.S.C. 371 will be issued in addition to the Filing Receipt, in due course.

New International Application Filed with the USPTO as a Receiving Office

If a new international application is being filed and the international application includes the necessary components for an international filing date (see PCT Article 11 and MPEP 1810), a Notification of the International Application Number and of the International Filing Date (Form PCT/RO/105) will be issued in due course, subject to prescriptions concerning national security, and the date shown on this Acknowledgement Receipt will establish the international filing date of the application.

	10/917,968	Application/Control No. Application/Control No.		IOLAS WILLIAM	
Document Code - DISQ					
TERMINAL DISCLAIMER	⊠ APPROVE	ΞD	☐ DISAPP	ROVED	
Date Filed : 9/18/14	This patent is subject to a Terminal Disclaimer				
Approved/Disapprove	d by:				
ice Ford					

U.S. Patent and Trademark Office

IN THE UNITED STATES PATENT AND TRADEMARK OFFICE

In the **PATENT APPLICATION** of:

Nicholas William Anderson

Application No.: 10/917,968

Confirmation No.: 3609

Filed: August 12, 2004

For: POWER CONTROL IN A WIRELESS

COMMUNICATION SYSTEM

Group: 2647

Examiner: Dominic E. Rego

Our File: IPW2-USAP191629

Date: September 18, 2014

RESPONSE PURSUANT TO 37 C.F.R. §1.111

Mail Stop Amendment Commissioner for Patents P.O. Box 1450 Alexandria, VA 22313-1450

This Response and Terminal Disclaimer are being timely filed in response to the Non-Final Office Action dated June 18, 2014.

Please amend the application without prejudice or disclaimer as follows:

Application No.: 10/917,968

Amendments to the Claims:

This listing of the claims will replace all prior versions of the claims in the

application:

1-50. (CANCELED)

51. (Currently Amended) A method performed by user equipment (UE), the

method comprising:

receiving, by the UE, an indication of whether accumulation of transmit

power control (TPC) commands is enabled;

determining, by the UE, a path loss of a downlink channel;

receiving, on a single physical channel by the UE if accumulation is enabled,

an allocation of a scheduled uplink resource and a TPC command, wherein the TPC

command is accumulated with other received TPC commands;

calculating, by the UE if accumulation is enabled, [[a]] transmit power for in

association with an uplink communication based on both the path loss and the

accumulated TPC commands; and

receiving, on the single physical channel by the UE if accumulation is not

enabled, an allocation of a scheduled uplink resource to transmit data at a power

level calculated by the UE based on the path loss.

52. (Previously Presented) The method of claim 51, wherein the TPC

command is a multilevel TPC command.

- 2 -

Application No.: 10/917,968

53. (Previously Presented) The method of claim 51, wherein the UE is a

code division multiple access (CDMA) UE.

54. (Previously Presented) The method of claim 51, wherein the UE is a

time division duplex (TDD) UE.

55. (Previously Presented) The method of claim 51, wherein the

determining the path loss further includes computing a difference between a

signaled transmit power and a measured received power of the downlink channel.

56. (Previously Presented) The method of claim 51, wherein the calculated

transmit power is based on a selected transport format.

57. (Previously Presented) The method of claim 51, wherein the downlink

channel or the single physical channel is each associated with a spreading factor or

a code division multiple access (CDMA) code.

58. (Currently Amended) A user equipment (UE) characterized in that

comprising:

- 3 -

Application No.: 10/917,968

circuitry is configured to receive, by the UE, an indication of whether

accumulation of transmit power control (TPC) commands is enabled;

circuitry is configured to determine a path loss of a downlink channel;

the circuitry is further configured to receive, on a single physical channel if

accumulation is enabled, an allocation of a scheduled uplink resource and a TPC

command, wherein the TPC command is accumulated with other received TPC

commands;

circuitry is configured to calculate, by the UE if accumulation is enabled, [[a]]

transmit power for in association with an uplink communication based on both the

path loss and the accumulated TPC commands; and

the circuitry is further configured to receive, on the single physical channel

by the UE if accumulation is not enabled, an allocation of a scheduled uplink

resource to transmit data at a power level calculated by the UE based on the path

loss.

59. (Previously Presented) The UE of claim 58, wherein the TPC command

is a multilevel TPC command.

60. (Previously Presented) The UE of claim 58, wherein the UE is a code

division multiple access (CDMA) UE.

- 4 -

Ericsson Exhibit 1010

Page 46

Application No.: 10/917,968

61. (Previously Presented) The UE of claim 58, wherein the UE is a time

division duplex (TDD) UE.

62. (Previously Presented) The UE of claim 58, wherein the determination of

the path loss further includes a computation of a difference between a signaled

transmit power and a measured received power of the downlink channel.

63. (Previously Presented) The UE of claim 58, wherein the calculated

transmit power is based on a selected transport format.

64. (Previously Presented) The UE of claim 58, wherein the downlink

channel or the single physical channel is each associated with a spreading factor or

a code division multiple access (CDMA) code.

65. (Currently Amended) A method performed by a wireless network, the

method comprising:

sending, by the wireless network, an indication of whether accumulation of

transmit power control (TPC) commands is enabled;

determining, by a user equipment (UE), a path loss of a downlink channel;

- 5 -

Application No.: 10/917,968

receiving, on a single physical channel by the UE if accumulation is enabled,

an allocation of a scheduled uplink resource and a TPC command, wherein the TPC

command is accumulated with other received TPC commands;

calculating, by the UE if accumulation is enabled, [[a]] transmit power for in

association with an uplink communication based on both the path loss and the

accumulated TPC commands; and

receiving, on the single physical channel by the UE if accumulation is not

enabled, an allocation of a scheduled uplink resource to transmit data to the

wireless network at a power level calculated by the UE based on the path loss.

66. (Previously Presented) The method of claim 65, wherein the TPC

command is a multilevel TPC command.

67. (Previously Presented) The method of claim 65, wherein the UE is a

code division multiple access (CDMA) UE.

68. (Previously Presented) The method of claim 65, wherein the UE is a

time division duplex (TDD) UE.

- 6 -

Ericsson Exhibit 1010

Application No.: 10/917,968

69. (Previously Presented) The method of claim 65, wherein the

determining the path loss further includes computing a difference between a

signaled transmit power and a measured received power of the downlink channel.

70. (Previously Presented) The method of claim 65, wherein the calculated

transmit power is based on a selected transport format.

71. (Previously Presented) The method of claim 65, wherein the downlink

channel or the single physical channel is each associated with a spreading factor or

a code division multiple access (CDMA) code.

72. (Currently Amended) A wireless network characterized in that

comprising:

the wireless network is configured to send an indication of whether

accumulation of transmit power control (TPC) commands is enabled;

a user equipment (UE) characterized in that comprising:

circuitry is configured to determine, by the UE, a path loss of a

downlink channel;

circuitry is configured to receive, on a single physical channel if

accumulation is enabled, an allocation of a scheduled uplink resource and a

- 7 -

Application No.: 10/917,968

TPC command, wherein the TPC command is accumulated with other

received TPC commands;

circuitry is configured to calculate, by the UE if accumulation is

enabled, [[a]] transmit power for in association with an uplink

communication based on both the path loss and the accumulated TPC

commands; and

the circuitry is further configured to receive, on the single physical

channel by the UE if accumulation is not enabled, an allocation of a

scheduled uplink resource to transmit data to the wireless network at a

power level calculated by the UE based on the path loss.

(Previously Presented) The wireless network of claim 72, wherein the

TPC command is a multilevel TPC command.

(Previously Presented) The wireless network of claim 72, wherein the 74.

UE is a code division multiple access (CDMA) UE.

(Previously Presented) The wireless network of claim 72, wherein the 75.

UE is a time division duplex (TDD) UE.

- 8 -

Ericsson Exhibit 1010

Page 50

Application No.: 10/917,968

76. (Previously Presented) The wireless network of claim 72, wherein the

determination of the path loss further includes a computation of a difference

between a signaled transmit power and a measured received power of the downlink

channel.

77. (Previously Presented) The wireless network of claim 72, wherein the

calculated transmit power is based on a selected transport format.

78. (Previously Presented) The wireless network of claim 72, wherein the

downlink channel or the single physical channel is each associated with a spreading

factor or a code division multiple access (CDMA) code.

79. (Previously Presented) A method performed by a network device, the

method comprising:

sending, by the network device, an indication of whether accumulation of

transmit power control (TPC) commands is enabled;

sending, on a single physical channel by the network device if accumulation

is enabled, an allocation of a scheduled uplink resource and a TPC command to be

accumulated with other received TPC commands at a user equipment (UE);

receiving, by the network device if accumulation is enabled, uplink

communication at a transmit power, wherein the transmit power is calculated at

- 9 -

Ericsson Exhibit 1010

Application No.: 10/917,968

the UE based on both a determined path loss of a downlink channel and the

accumulated TPC commands; and

sending, on the single physical channel to the UE if accumulation is not

enabled, an allocation of a scheduled uplink resource to transmit data to the

network device at a power level calculated at the UE based on the path loss.

80. (Previously Presented) The method of claim 79, wherein the TPC

command is a multilevel TPC command.

81. (Previously Presented) The method of claim 79, wherein the network

device is a code division multiple access (CDMA) network device.

82. (Previously Presented) The method of claim 79, wherein the network

device is a time division duplex (TDD) network device.

83. (Previously Presented) The method of claim 79, wherein the determined

path loss further includes computing a difference between a signaled transmit

power and a measured received power of the downlink channel.

84. (Previously Presented) The method of claim 79, wherein the calculated

transmit power is based on a selected transport format.

- 10 -

Application No.: 10/917,968

85. (Previously Presented) The method of claim 79, wherein the downlink

channel or the single physical channel is each associated with a spreading factor or

a code division multiple access (CDMA) code.

86. (Currently Amended) A network device characterized in that

comprising:

circuitry is configured to send, by the network device, an indication of

whether accumulation of transmit power control (TPC) commands is enabled;

the circuitry is further configured to send, on a single physical channel if

accumulation is enabled, an allocation of a scheduled uplink resource and a TPC

command to be accumulated with other received TPC commands at a user

equipment (UE);

circuitry is configured to receive, if accumulation is enabled, uplink

communication at a transmit power, wherein the transmit power is calculated at

the UE based on both a determined path loss of a downlink channel and the

accumulated TPC commands; and

the circuitry is further configured to send, on the single physical channel if

accumulation is not enabled, an allocation of a scheduled uplink resource to

transmit data to the network device at a power level calculated at the UE based on

the path loss.

- 11 -

Application No.: 10/917,968

87. (Previously Presented) The network device of claim 86, wherein the TPC

command is a multilevel TPC command.

88. (Previously Presented) The network device of claim 86, wherein the

network device is a code division multiple access (CDMA) network device.

89. (Previously Presented) The network device of claim 86, wherein the

network device is a time division duplex (TDD) network device.

90. (Previously Presented) The network device of claim 86, wherein the

determined path loss further includes a computation of a difference between a

signaled transmit power and a measured received power of the downlink channel.

91. (Previously Presented) The network device of claim 86, wherein the

calculated transmit power is based on a selected transport format.

92. (Previously Presented) The network device of claim 86, wherein the

downlink channel or the single physical channel is each associated with a spreading

factor or a code division multiple access (CDMA) code.

- 12 -

Application No.: 10/917,968

REMARKS/ARGUMENTS

After the foregoing Amendment, claims 51-92 are currently pending in this

application. Claims 1-50 are canceled. Claims 51, 58, 65, 72, and 86 are amended.

Request for a Discussion

If any of the claims submitted herewith will be rejected by the Examiner, the

Applicant respectfully requests the Examiner to contact the undersigned.

Double Patenting Rejection

Claims 51-92 are rejected under non-statutory double patenting as being

unpatentable over claims 1-18 of U.S. Patent Application No. 13/726,976 and claims

1-10 of U.S. Patent Application No. 13/727,153. A Terminal Disclaimer is submitted

herewith to overcome the rejection. Accordingly, withdrawal of the non-statutory

double patenting rejection is respectfully requested.

Claim Rejections - 35 U.S.C. § 112

Claims 51, 58, 65, 72, 79, and 86 are rejected under 35 U.S.C. § 112(a) or 35

U.S.C. § 112 (pre-AIA), first paragraph, as failing to comply with the written

description requirement. Applicant respectfully disagrees with the rejection. With

respect to claim 51, support may at least be found in U.S. Pat. Publication No.

2006/0035660 (pre-grant publication of the present application):

- 13 -

Applicant: Nicholas William Anderson **Application No.:** 10/917,968

- figure 3, in particular items 314, 316, 318, 320, 322, 300, 302, or 304;
- paragraph [0087] "...a Node-B or RNC may be implemented with a new parameter, either included in a signaling command or a broadcast message, where the new parameter instructs a UE to enable or disable the setting of uplink transmit power level based on both the path loss estimation and the TPC commands. A parameter may indicate whether a UE is to use open loop power control, closed loop power control or a combined scheme;"
- paragraph [0014] "...determining a path loss of a radio channel between a base station and a remote transceiver; receiving a transmit power control (TPC) command transmitted to the remote transceiver from the base station;"
- paragraph [0015] "...power control in a radio communications system, the method comprising: receiving a signal at a second transceiver transmitted from a first transceiver; measuring a power level of the received signal; receiving a transmit power control (TPC) command at the second transceiver transmitted from the first transceiver;"
- paragraph [0086] "[i]n a system using the combined power control scheme, a new physical channel on the downlink may be used to carry fast allocation and scheduling information to a user, thereby informing the UE of the uplink resources that it may use. This new physical channel could also be used as the feedback channel for the combined power control scheme. For example, an allocation/scheduling channel could carry TPC commands;"
 - paragraph [0061] "[t]hus, for the current frame k, the UE may calculate the transmit power $P_{Tx}(k)$ as shown below where K is the initial frame number determined when the power control process begins; TPCi is -1 for a down TPC command, +1 for an up TPC command and 0 if no TPC command is received; and step is the magnitude of the amount added to an accumulator upon receipt of each TPC command. The transmit power $P_{Tx}(k)$ may be updated for every frame period. Alternatively, the transmit power $P_{Tx}(k)$ may be updated each time a new TPC command is received. Alternatively, the transmit power $P_{Tx}(k)$ may be updated only when either a TPC command or a new power level is received from the network.

Application No.: 10/917,968

$$P_{Tx}(k) = P_{open(k)} + \text{step} \cdot \sum_{i=k-K}^{k} TPC_i + y_{SF} + \beta_{TFC}$$

;" and

- paragraph [0057] "an open loop component may be located in the UE and driven by measured beacon received power levels and path loss

calculations;"

The support above is roughly given in the order of claim elements expressed

in claim 51. Current claims 58, 65, 72, 79, and 86 are also supported at least by the

above paragraphs and figure 3. Based on the arguments presented above,

withdrawal of the 35 U.S.C. § 112 rejection of claims 51, 58, 65, 72, 79, and 86 is

respectfully requested.

Conclusion

It should also be noted that although arguments have been presented with

respect to certain claims herein, the recited subject matter as well as various other

subject matter and/or combinations of subject matter may be patentable for other

reasons. Further, the failure to address any statement by the Examiner herein

should not be interpreted as acquiescence or agreement with such statement. The

Applicant expressly reserves the right to set forth additional and/or alternative

reasons for patentability and/or allowance with the present application or in any

other future proceeding, and to rebut any statement presented by the Examiner in

this or other papers during prosecution of the present application.

- 15 -

Application No.: 10/917,968

If the Examiner believes that any additional minor formal matters need to be

addressed in order to place this application in condition for allowance, or that a

telephonic interview will help to materially advance the prosecution of this

application, the Examiner is invited to contact the undersigned by telephone at the

Examiner's convenience.

In view of the foregoing, Applicant respectfully submits that the present

application, including claims 51-92, is in condition for allowance and a notice to that

effect is respectfully requested.

Respectfully submitted,

Nicholas William Anderson

By: /Harry Vartanian/

Harry Vartanian

Registration No. 56,787

Volpe and Koenig, P.C.

United Plaza

30 South 17th Street

Philadelphia, PA 19103-4009

Telephone: (215) 568-6400

Facsimile: (215) 568-6499

HV/eam

- 16 -

Ericsson Exhibit 1010 Page 58

Electronic Patent Application Fee Transmittal							
Application Number:	10	10917968					
Filing Date:	12	12-Aug-2004					
Title of Invention:	Po	wer control in a wir	eless communic	ation system			
First Named Inventor/Applicant Name:	Nicholas William Anderson						
Filer:	Harry Vartanian/Elizabeth McGinty						
Attorney Docket Number:	ΙΡV	V2-USAP191629					
Filed as Large Entity							
Utility under 35 USC 111(a) Filing Fees							
Description		Fee Code	Quantity	Amount	Sub-Total in USD(\$)		
Basic Filing:							
Pages:							
Claims:							
Miscellaneous-Filing:							
Petition:							
Patent-Appeals-and-Interference:							
Post-Allowance-and-Post-Issuance:							
Extension-of-Time:							

Description	Fee Code	Quantity	Amount	Sub-Total in USD(\$)
Miscellaneous:				
Statutory or Terminal Disclaimer	1814	1	160	160
	Tot	al in USD	(\$)	160

Electronic Acknowledgement Receipt				
EFS ID:	20179979			
Application Number:	10917968			
International Application Number:				
Confirmation Number:	3609			
Title of Invention:	Power control in a wireless communication system			
First Named Inventor/Applicant Name:	Nicholas William Anderson			
Customer Number:	3624			
Filer:	Harry Vartanian/Elizabeth McGinty			
Filer Authorized By:	Harry Vartanian			
Attorney Docket Number:	IPW2-USAP191629			
Receipt Date:	18-SEP-2014			
Filing Date:	12-AUG-2004			
Time Stamp:	17:12:36			
Application Type:	Utility under 35 USC 111(a)			

Payment information:

Submitted with Payment	yes
Payment Type	Credit Card
Payment was successfully received in RAM	\$160
RAM confirmation Number	3911
Deposit Account	220493
Authorized User	VARTANIAN, HARRY

The Director of the USPTO is hereby authorized to charge indicated fees and credit any overpayment as follows:

Charge any Additional Fees required under 37 C.F.R. Section 1.16 (National application filing, search, and examination fees)

Charge any Additional Fees required under 37 C.F.R. Section 1.17 (Patent application and reexamination processing fees)

Charge any Additional Fees required under 37 C.F.R. Section 1.19 (Document supply fees)

Charge any Additional Fees required under 37 C.F.R. Section 1.20 (Post Issuance fees)

Charge any Additional Fees required under 37 C.F.R. Section 1.21 (Miscellaneous fees and charges)

File Listing:

Document Number	Document Description	File Name	File Name File Size(Bytes)/ Message Digest		Pages (if appl.)
1	Terminal Disclaimer Filed	IPW2-USAP191629- TerminalDisclaimer-20140918.	342764	no	2
·		PDF	946ec42daeffa7947b5950bb45754da46a8 41cd0		_
Warnings:					
Information:					
2		IPW2-USAP191629- NonFinalResponse-20140918.	101301	yes	16
-		PDF	1759e7adb441f6a249d4cf565782ff43747d 0048	,	
	Multip	oart Description/PDF files in .	zip description		
	Document Des	Start En		nd	
	Amendment/Req. Reconsiderati	1	1		
	Claims		2	12	
	Applicant Arguments/Remarks	Made in an Amendment	13	16	
Warnings:					
Information:					
3	Fee Worksheet (SB06)	fee-info.pdf	30035	no	2
	. ce wondirect (SB00)	ice inicipal	d96a694bbd8879564aa8fa3fc17d3d9de0c c3748	110	-
Warnings:					
Information:					
		Total Files Size (in bytes)	47	74100	

This Acknowledgement Receipt evidences receipt on the noted date by the USPTO of the indicated documents, characterized by the applicant, and including page counts, where applicable. It serves as evidence of receipt similar to a Post Card, as described in MPEP 503.

New Applications Under 35 U.S.C. 111

If a new application is being filed and the application includes the necessary components for a filing date (see 37 CFR 1.53(b)-(d) and MPEP 506), a Filing Receipt (37 CFR 1.54) will be issued in due course and the date shown on this Acknowledgement Receipt will establish the filing date of the application.

National Stage of an International Application under 35 U.S.C. 371

If a timely submission to enter the national stage of an international application is compliant with the conditions of 35 U.S.C. 371 and other applicable requirements a Form PCT/DO/EO/903 indicating acceptance of the application as a national stage submission under 35 U.S.C. 371 will be issued in addition to the Filing Receipt, in due course.

New International Application Filed with the USPTO as a Receiving Office

If a new international application is being filed and the international application includes the necessary components for an international filing date (see PCT Article 11 and MPEP 1810), a Notification of the International Application Number and of the International Filing Date (Form PCT/RO/105) will be issued in due course, subject to prescriptions concerning national security, and the date shown on this Acknowledgement Receipt will establish the international filing date of the application.

U.S. Patent and Trademark Office; U.S. DEPARTMENT OF COMMERCE

Under the Paperwork Reduction Act of 1995, no persons are required to respond to a collection of information unless it displays a valid OMB control number. Docket Number (Optional) TERMINAL DISCLAIMER TO OBVIATE A PROVISIONAL DOUBLE PATENTING REJECTION OVER A PENDING "REFERENCE" APPLICATION IPW2-USAP191629 In re Application of: Nicholas William Anderson Application No.: 10/917.968 Filed: August 12, 2014 For: POWER CONTROL IN A WIRELESS COMMUNICATION SYSTEM The owner*, Intellectual Ventures Holding 81 LLC , of 100 percent interest in the instant application hereby disclaims, except as provided below, the terminal part of the statutory term of any patent granted on the instant application which would extend beyond the expiration date of the full statutory term of any patent granted on pending reference Application Number 13726976 & 13727153 , as the term of any patent granted on said reference application may be shortened by any terminal disclaimer filed 12/26/12 & 12/26/12 prior to the grant of any patent on the pending reference application. The owner hereby agrees that any patent so granted on the instant application shall be enforceable only for and during such period that it and any patent granted on the reference application are commonly owned. This agreement runs with any patent granted on the instant application and is binding upon the grantee, its successors or assigns. In making the above disclaimer, the owner does not disclaim the terminal part of any patent granted on the instant application that would extend to the expiration date of the full statutory term of any patent granted on said reference application, "as the term of any patent granted on said reference application may be shortened by any terminal disclaimer filed prior to the grant of any patent on the pending reference application," in the event that: any such patent: granted on the pending reference application: expires for failure to pay a maintenance fee, is held unenforceable, is found invalid by a court of competent jurisdiction, is statutorily disclaimed in whole or terminally disclaimed under 37 CFR 1.321, has all claims canceled by a reexamination certificate, is reissued, or is in any manner terminated prior to the expiration of its full statutory term as shortened by any terminal disclaimer filed prior to its grant. Check either box 1 or 2 below, if appropriate. For submissions on behalf of a business/organization (e.g., corporation, partnership, university, government agency, etc.), the undersigned is empowered to act on behalf of the business/organization. I hereby declare that all statements made herein of my own knowledge are true and that all statements made on information and belief are believed to be true; and further that these statements were made with the knowledge that willful false statements and the like so made are punishable by fine or imprisonment, or both, under Section 1001 of Title 18 of the United States Code and that such willful false statements may jeopardize the validity of the application or any patent issued thereon. 2. The undersigned is an attorney or agent of record. Reg. No. 56,787 September 18, 2014 /Harry Vartanian/ Signature Date Harry Vartanian Typed or printed name 215-568-6400 Telephone Number Terminal disclaimer fee under 37 CFR 1.20(d) is included. WARNING: Information on this form may become public. Credit card information should not be included on this form. Provide credit card information and authorization on PTO-2038.

This collection of information is required by 37 CFR 1.321. The information is required to obtain or retain a benefit by the public which is to file (and by the USPTO to process) an application. Confidentiality is governed by 35 U.S.C. 122 and 37 CFR 1.11 and 1.14. This collection is estimated to take 12 minutes to complete, including gathering, preparing, and submitting the completed application form to the USPTO. Time will vary depending upon the individual case. Any comments on the amount of time you require to complete this form and/or suggestions for reducing this burden, should be sent to the Chief Information Officer, U.S. Patent and Trademark Office, U.S. Department of Commerce, P.O. Box 1450, Alexandria, VA 22313-1450. DO NOT SEND FEES OR COMPLETED FORMS TO THIS ADDRESS. SEND TO: Commissioner for Patents, P.O. Box 1450, Alexandria, VA 22313-1450.

*Statement under 37 CFR 3.73(b) is required if terminal disclaimer is signed by the assignee (owner).

Form PTO/SB/96 may be used for making this statement. See MPEP § 324.

If you need assistance in completing the form, call 1-800-PTO-9199 and select option 2.

Privacy Act Statement

The **Privacy Act of 1974 (P.L. 93-579)** requires that you be given certain information in connection with your submission of the attached form related to a patent application or patent. Accordingly, pursuant to the requirements of the Act, please be advised that: (1) the general authority for the collection of this information is 35 U.S.C. 2(b)(2); (2) furnishing of the information solicited is voluntary; and (3) the principal purpose for which the information is used by the U.S. Patent and Trademark Office is to process and/or examine your submission related to a patent application or patent. If you do not furnish the requested information, the U.S. Patent and Trademark Office may not be able to process and/or examine your submission, which may result in termination of proceedings or abandonment of the application or expiration of the patent.

The information provided by you in this form will be subject to the following routine uses:

- The information on this form will be treated confidentially to the extent allowed under the Freedom of Information Act (5 U.S.C. 552) and the Privacy Act (5 U.S.C 552a). Records from this system of records may be disclosed to the Department of Justice to determine whether disclosure of these records is required by the Freedom of Information Act.
- 2. A record from this system of records may be disclosed, as a routine use, in the course of presenting evidence to a court, magistrate, or administrative tribunal, including disclosures to opposing counsel in the course of settlement negotiations.
- A record in this system of records may be disclosed, as a routine use, to a Member of Congress submitting a request involving an individual, to whom the record pertains, when the individual has requested assistance from the Member with respect to the subject matter of the record.
- 4. A record in this system of records may be disclosed, as a routine use, to a contractor of the Agency having need for the information in order to perform a contract. Recipients of information shall be required to comply with the requirements of the Privacy Act of 1974, as amended, pursuant to 5 U.S.C. 552a(m).
- 5. A record related to an International Application filed under the Patent Cooperation Treaty in this system of records may be disclosed, as a routine use, to the International Bureau of the World Intellectual Property Organization, pursuant to the Patent Cooperation Treaty.
- 6. A record in this system of records may be disclosed, as a routine use, to another federal agency for purposes of National Security review (35 U.S.C. 181) and for review pursuant to the Atomic Energy Act (42 U.S.C. 218(c)).
- 7. A record from this system of records may be disclosed, as a routine use, to the Administrator, General Services, or his/her designee, during an inspection of records conducted by GSA as part of that agency's responsibility to recommend improvements in records management practices and programs, under authority of 44 U.S.C. 2904 and 2906. Such disclosure shall be made in accordance with the GSA regulations governing inspection of records for this purpose, and any other relevant (i.e., GSA or Commerce) directive. Such disclosure shall not be used to make determinations about individuals.
- 8. A record from this system of records may be disclosed, as a routine use, to the public after either publication of the application pursuant to 35 U.S.C. 122(b) or issuance of a patent pursuant to 35 U.S.C. 151. Further, a record may be disclosed, subject to the limitations of 37 CFR 1.14, as a routine use, to the public if the record was filed in an application which became abandoned or in which the proceedings were terminated and which application is referenced by either a published application, an application open to public inspection or an issued patent.
- A record from this system of records may be disclosed, as a routine use, to a Federal, State, or local law enforcement agency, if the USPTO becomes aware of a violation or potential violation of law or regulation.

Under the Paperwork Reduction Act of 1995, no persons are required to respond to a collection of information unless it contains a valid OMB control number.

	Application Number		10917968		
	Filing Date		08-12-2004		
INFORMATION DISCLOSURE	First Named Inventor Nicho		icholas William Anderson		
STATEMENT BY APPLICANT (Not for submission under 37 CFR 1.99)	Art Unit		2647		
(Not for Submission under 07 of K 1.00)	Examiner Name	Domir	nic E. Rego		
	Attorney Docket Number		IPW2-USAP191629		

						U.S.I	PATENTS			Remove	
Examiner Initial*	Cite No	F	Patent Number	Kind Code ¹	Issue D	Name of Patentee or Applicant of cited Document		Pages,Columns,Lines where Relevant Passages or Relevant Figures Appear			
	1	8	3134994	B2	2012-03	03-13 Liu et al.			* Corresponds to JP 2004-248247		
If you wis	h to a	dd a	additional U.S. Pater	nt citatio	n inform	ation pl	ease click the	Add button.		Add	
				U.S.P	ATENT	APPLIC	CATION PUBI	LICATIONS		Remove	
Examiner Initial*	Cite	Publication Kind Publication Name of Patentee or Applican of cited Document		• • •	Pages,Columns,Lines where Relevant Passages or Relevant Figures Appear						
	1		20040190485	A1	2004-09	9-30	Khan		* Corresponds to JP 2004-289842		342
If you wis	h to a	dd a	additional U.S. Publi	shed Ap	plication	citation	n information p	please click the Add	d butto	on. Add	
					FOREIG	SN PAT	ENT DOCUM	ENTS		Remove	
Examiner Initial*	d Cite Foreign Document Country Kind Publication		Name of Patentee Applicant of cited Document	e or	Pages,Columns,Lines where Relevant Passages or Relevant Figures Appear	T5					
	1										
If you wis	h to ac	dd a	additional Foreign Pa	atent Do	cument	l citation	information pl	ease click the Add	buttor	LAdd	
							RATURE DO			Remove	
Examiner Initials* Cite No Include name of the author (in CAPITAL LETTERS), title of the article (when appropriate), title of the item (book, magazine, journal, serial, symposium, catalog, etc), date, pages(s), volume-issue number(s), publisher, city and/or country where published.							T 5				

INFORMATION DISCLOSURE STATEMENT BY APPLICANT

(Not for submission under 37 CFR 1.99)

Application Number		10917968		
Filing Date		08-12-2004		
First Named Inventor	Nicholas William Anderson			
Art Unit		2647		
Examiner Name	Domii	nic E. Rego		
Attorney Docket Number		IPW2-USAP191629		

	1	NON-FINAL REJECTION, U.S. Patent Application No. 13/726,976, dated May 22, 2014.							
	2	NON-FINAL REJECTION, U.S. Patent Application No. 13/727,153, dated May 22, 2014.							
	3	OFFICE ACTION, Japanese Patent Application No. 2011-234218, dated December 6, 2012.							
	4	OFFICE ACTION, Japanese Patent Application No. 2011-234218, dated December 6, 2012.							
If you wish to add additional non-patent literature document citation information please click the Add button Add									
	EXAMINER SIGNATURE								
Examiner	Examiner Signature Date Considered								
*EXAMINER: Initial if reference considered, whether or not citation is in conformance with MPEP 609. Draw line through a citation if not in conformance and not considered. Include copy of this form with next communication to applicant.									
¹ See Kind Codes of USPTO Patent Documents at <u>www.USPTO.GOV</u> or MPEP 901.04. ² Enter office that issued the document, by the two-letter code (WIPO Standard ST.3). ³ For Japanese patent documents, the indication of the year of the reign of the Emperor must precede the serial number of the patent document. ⁴ Kind of document by the appropriate symbols as indicated on the document under WIPO Standard ST.16 if possible. ⁵ Applicant is to place a check mark here if English language translation is attached.									

INFORMATION DISCLOSURE STATEMENT BY APPLICANT

(Not for submission under 37 CFR 1.99)

Application Number		10917968		
Filing Date		08-12-2004		
First Named Inventor	Nicholas William Anderson			
Art Unit		2647		
Examiner Name	Dominic E. Rego			
Attorney Docket Number		IPW2-USAP191629		

	CERTIFICATION STATEMENT							
Plea	Please see 37 CFR 1.97 and 1.98 to make the appropriate selection(s):							
	That each item of information contained in the information disclosure statement was first cited in any communication from a foreign patent office in a counterpart foreign application not more than three months prior to the filing of the information disclosure statement. See 37 CFR 1.97(e)(1).							
OF	t							
	That no item of information contained in the information disclosure statement was cited in a communication from a foreign patent office in a counterpart foreign application, and, to the knowledge of the person signing the certification after making reasonable inquiry, no item of information contained in the information disclosure statement was known to any individual designated in 37 CFR 1.56(c) more than three months prior to the filing of the information disclosure statement. See 37 CFR 1.97(e)(2).							
	See attached ce	rtification statement.						
X	The fee set forth	in 37 CFR 1.17 (p) has been submitte	ed herewith.					
	A certification statement is not submitted herewith.							
SIGNATURE A signature of the applicant or representative is required in accordance with CFR 1.33, 10.18. Please see CFR 1.4(d) for the form of the signature.								
Sig	nature	/Harry Vartanian/	Date (YYYY-MM-DD)	2014-08-25				
Nar	ne/Print	Harry Vartanian	Registration Number	56,787				
This	s collection of info	rmation is required by 37 CFR 1.97 ar	nd 1.98. The information is requi	red to obtain or retain a benefit by the				
	public which is to file (and by the USPTO to process) an application. Confidentiality is governed by 35 U.S.C. 122 and 37 CFR							

1.14. This collection is estimated to take 1 hour to complete, including gathering, preparing and submitting the completed application form to the USPTO. Time will vary depending upon the individual case. Any comments on the amount of time you require to complete this form and/or suggestions for reducing this burden, should be sent to the Chief Information Officer, U.S. Patent and Trademark Office, U.S. Department of Commerce, P.O. Box 1450, Alexandria, VA 22313-1450. DO NOT SEND FEES OR COMPLETED FORMS TO THIS ADDRESS. **SEND TO: Commissioner for Patents, P.O. Box 1450, Alexandria**,

VA 22313-1450.

Privacy Act Statement

The Privacy Act of 1974 (P.L. 93-579) requires that you be given certain information in connection with your submission of the attached form related to a patent application or patent. Accordingly, pursuant to the requirements of the Act, please be advised that: (1) the general authority for the collection of this information is 35 U.S.C. 2(b)(2); (2) furnishing of the information solicited is voluntary; and (3) the principal purpose for which the information is used by the U.S. Patent and Trademark Office is to process and/or examine your submission related to a patent application or patent. If you do not furnish the requested information, the U.S. Patent and Trademark Office may not be able to process and/or examine your submission, which may result in termination of proceedings or abandonment of the application or expiration of the patent.

The information provided by you in this form will be subject to the following routine uses:

- 1. The information on this form will be treated confidentially to the extent allowed under the Freedom of Information Act (5 U.S.C. 552) and the Privacy Act (5 U.S.C. 552a). Records from this system of records may be disclosed to the Department of Justice to determine whether the Freedom of Information Act requires disclosure of these record s.
- 2. A record from this system of records may be disclosed, as a routine use, in the course of presenting evidence to a court, magistrate, or administrative tribunal, including disclosures to opposing counsel in the course of settlement negotiations.
- 3. A record in this system of records may be disclosed, as a routine use, to a Member of Congress submitting a request involving an individual, to whom the record pertains, when the individual has requested assistance from the Member with respect to the subject matter of the record.
- 4. A record in this system of records may be disclosed, as a routine use, to a contractor of the Agency having need for the information in order to perform a contract. Recipients of information shall be required to comply with the requirements of the Privacy Act of 1974, as amended, pursuant to 5 U.S.C. 552a(m).
- 5. A record related to an International Application filed under the Patent Cooperation Treaty in this system of records may be disclosed, as a routine use, to the International Bureau of the World Intellectual Property Organization, pursuant to the Patent Cooperation Treaty.
- 6. A record in this system of records may be disclosed, as a routine use, to another federal agency for purposes of National Security review (35 U.S.C. 181) and for review pursuant to the Atomic Energy Act (42 U.S.C. 218(c)).
- 7. A record from this system of records may be disclosed, as a routine use, to the Administrator, General Services, or his/her designee, during an inspection of records conducted by GSA as part of that agency's responsibility to recommend improvements in records management practices and programs, under authority of 44 U.S.C. 2904 and 2906. Such disclosure shall be made in accordance with the GSA regulations governing inspection of records for this purpose, and any other relevant (i.e., GSA or Commerce) directive. Such disclosure shall not be used to make determinations about individuals.
- 8. A record from this system of records may be disclosed, as a routine use, to the public after either publication of the application pursuant to 35 U.S.C. 122(b) or issuance of a patent pursuant to 35 U.S.C. 151. Further, a record may be disclosed, subject to the limitations of 37 CFR 1.14, as a routine use, to the public if the record was filed in an application which became abandoned or in which the proceedings were terminated and which application is referenced by either a published application, an application open to public inspections or an issued patent.
- 9. A record from this system of records may be disclosed, as a routine use, to a Federal, State, or local law enforcement agency, if the USPTO becomes aware of a violation or potential violation of law or regulation.

IN THE UNITED STATES PATENT AND TRADEMARK OFFICE

In the **PATENT APPLICATION** of:

Nicholas William Anderson

Application No.: 10/917,968

Confirmation No.: 3609

Filed: August 12, 2004

For: POWER CONTROL IN A WIRELESS

COMMUNICATION SYSTEM

Group: 2647

Examiner: Dominic E. Rego

Our File: IPW2-USAP191629

Date:

August 25, 2014

INFORMATION DISCLOSURE STATEMENT

Mail Stop Amendment (via EFS) Commissioner for Patents P.O. Box 1450 Alexandria, VA 22313-1450

Further to Applicant's Duty of Disclosure pursuant to 37 C.F.R. §1.56, Applicant wishes to bring to the Examiner's attention the material cited on the enclosed SB-08 Form.

Copies of the newly cited documents are enclosed. Pursuant to 37 C.F.R. §1.98(a)(2)(ii), copies of the newly cited U.S. publications and/or patent documents have not been included.

Applicant would like to bring the following Applications to the Examiner's attention: U.S. Patent Application No. 13/727,153, filed December 26, 2012 and U.S.

Patent Application No. 13/726,976, filed December 26, 2012. 3232679-1

Applicant: Nicholas William Anderson Application No.: 10/917,968

It is respectfully requested that the Examiner consider these documents and

return an initialed copy of the SB-08 Form indicating consideration of the cited

materials.

Respectfully submitted,

Nicholas William Anderson

By_/Harry Vartanian/____

Harry Vartanian Registration No. 56,787 (215) 568-6400

Volpe and Koenig, P.C. United Plaza, Suite 1800 30 South 17th Street Philadelphia, PA 19103

HV/PCK Enclosures (5)

3232679-1 -2-

Ericsson Exhibit 1010 Page 71

Electronic Patent Application Fee Transmittal							
Application Number:	10	917968					
Filing Date:	12	12-Aug-2004					
Title of Invention:	Power control in a wireless commu						
First Named Inventor/Applicant Name:	Nicholas William Anderson						
Filer:	Ha	rry Vartanian/Carey	Kulp				
Attorney Docket Number:	nber: IPW2-USAP191629						
Filed as Large Entity							
Utility under 35 USC 111(a) Filing Fees							
Description		Fee Code	Quantity	Amount	Sub-Total in USD(\$)		
Basic Filing:							
Pages:	Pages:						
Claims:							
Miscellaneous-Filing:							
Petition:							
Patent-Appeals-and-Interference:							
Post-Allowance-and-Post-Issuance:							
Extension-of-Time:							

Description	Fee Code	Quantity	Amount	Sub-Total in USD(\$)
Miscellaneous:				
Submission- Information Disclosure Stmt	1806	1	180	180
	Tot	al in USD	(\$)	180

	Electronic Acknowledgement Receipt		
EFS ID: 19934133			
Application Number:	10917968		
International Application Number:			
Confirmation Number:	3609		
Title of Invention:	Power control in a wireless communication system		
First Named Inventor/Applicant Name:	Nicholas William Anderson		
Customer Number:	3624		
Filer:	Harry Vartanian/Carey Kulp		
Filer Authorized By:	Harry Vartanian		
Attorney Docket Number:	IPW2-USAP191629		
Receipt Date:	25-AUG-2014		
Filing Date:	12-AUG-2004		
Time Stamp:	15:27:52		
Application Type:	Utility under 35 USC 111(a)		

Payment information:

Submitted with Payment	yes
Payment Type	Credit Card
Payment was successfully received in RAM	\$180
RAM confirmation Number	1825
Deposit Account	
Authorized User	
	•

Eila Lictings

File Listin	g:				
Document Number	Document Description	File Name	File Size(Bytes)/ Message Digest	Multi Part /.zip	
			Eric	sson Exhibit 10	10

		Total Files Size (in byte:	s): 14	49082	
Information	:				
Warnings:			,		
7	Fee Worksheet (SB06)	fee-info.pdf	2048cea8b69d2cdc478bf21de5e41b4a216 8c1af	no	2
miormation			30061		
Information					
Warnings:			834263ce3c92253274ca59ede2b1748f4b5 e5c1e		
6	Transmittal Letter	IDS.pdf	60057	no	2
Information	:				
Warnings:					
5	Information Disclosure Statement (IDS) Form (SB08)	SB08.pdf	39d57e310bd49a0676d8e97eb4ed711ccc4 bed1a	no	4
			641315		
Information	:				
Warnings:			6ab7		
4	Other Reference-Patent/App/Search documents	JP_OA_May2013.pdf	f0aa45652974953e1bbcad5cff6329817808	no	1
miormation			68717		
Warnings: Information					
347			540f7fd5d20285f479a3eee14d3557bea2e9 5df1		
3	Other Reference-Patent/App/Search documents	JP_OA.pdf -	127789	no	4
Information	:		1		
Warnings:					
2	documents	196553_May2014.pdf	047bbd6e5f867b10d8f25c22408a1589397 40d26	no	7
2	Other Reference-Patent/App/Search	106552 Marro 2014 - 16	259627		7
Information	.				
Warnings:	<u> </u>		I		
1	documents	196552_May2014.pdf	e43137a4b6141a06fb2619b53ae9185fba2 bd2cf	no	7
	Other Reference-Patent/App/Search		261516		

This Acknowledgement Receipt evidences receipt on the noted date by the USPTO of the indicated documents, characterized by the applicant, and including page counts, where applicable. It serves as evidence of receipt similar to a Post Card, as described in MPEP 503.

New Applications Under 35 U.S.C. 111

If a new application is being filed and the application includes the necessary components for a filing date (see 37 CFR 1.53(b)-(d) and MPEP 506), a Filing Receipt (37 CFR 1.54) will be issued in due course and the date shown on this Acknowledgement Receipt will establish the filing date of the application.

National Stage of an International Application under 35 U.S.C. 371

If a timely submission to enter the national stage of an international application is compliant with the conditions of 35 U.S.C. 371 and other applicable requirements a Form PCT/DO/EO/903 indicating acceptance of the application as a national stage submission under 35 U.S.C. 371 will be issued in addition to the Filing Receipt, in due course.

New International Application Filed with the USPTO as a Receiving Office

If a new international application is being filed and the international application includes the necessary components for an international filing date (see PCT Article 11 and MPEP 1810), a Notification of the International Application Number and of the International Filing Date (Form PCT/RO/105) will be issued in due course, subject to prescriptions concerning national security, and the date shown on this Acknowledgement Receipt will establish the international filing date of the application.

UNITED STATES DEPARTMENT OF COMMERCE United States Patent and Trademark Office Address: COMMISSIONER FOR PATENTS P.O. Box 1450 Alexandria, Virginia 22313-1450 www.uspto.gov

APPLICATION NO.	FILING DATE	FIRST NAMED INVENTOR	ATTORNEY DOCKET NO.	CONFIRMATION NO.
10/917,968	08/12/2004	Nicholas William Anderson	IPW2-USAP191629	3609
3624 VOLPE AND F	7590 06/18/201 KOENIG. P.C.	4	EXAM	IINER
UNITED PLAZ	ZA		REGO, DO	OMINIC E
30 SOUTH 17TH STREET PHILADELPHIA, PA 19103			ART UNIT	PAPER NUMBER
			2647	
			NOTIFICATION DATE	DELIVERY MODE
			06/18/2014	ELECTRONIC

Please find below and/or attached an Office communication concerning this application or proceeding.

The time period for reply, if any, is set in the attached communication.

Notice of the Office communication was sent electronically on above-indicated "Notification Date" to the following e-mail address(es):

eoffice@volpe-koenig.com

	10/917,968	ANDERSON,	NICHOLAS WILLIAM	
Office Action Summary	Examiner DOMINIC E. REGO	Art Unit 2647	AIA (First Inventor to File) Status No	
The MAILING DATE of this communication app	ears on the cover sheet with the c	 orrespondenc	e address	
Period for Reply		,		
A SHORTENED STATUTORY PERIOD FOR REPLY IS SET TO EXPIRE 3 MONTHS FROM THE MAILING DATE OF THIS COMMUNICATION. - Extensions of time may be available under the provisions of 37 CFR 1.136(a). In no event, however, may a reply be timely filed after SIX (6) MONTHS from the mailing date of this communication. - If NO period for reply is specified above, the maximum statutory period will apply and will expire SIX (6) MONTHS from the mailing date of this communication. - Failure to reply within the set or extended period for reply will, by statute, cause the application to become ABANDONED (35 U.S.C. § 133). Any reply received by the Office later than three months after the mailing date of this communication, even if timely filed, may reduce any earned patent term adjustment. See 37 CFR 1.704(b).				
Status				
1) Responsive to communication(s) filed on <u>08/12</u> A declaration(s)/affidavit(s) under 37 CFR 1.1				
2a) This action is FINAL . 2b) ☐ This	action is non-final.			
3) An election was made by the applicant in respo	onse to a restriction requirement s	et forth durin	g the interview on	
; the restriction requirement and election	have been incorporated into this	action.		
4) Since this application is in condition for allowar closed in accordance with the practice under E	·		the merits is	
Disposition of Claims*				
5) Claim(s) <u>51-92</u> is/are pending in the application	1.			
5a) Of the above claim(s) is/are withdraw	n from consideration.			
6) Claim(s) is/are allowed.				
7) Claim(s) <u>51-92</u> is/are rejected.				
8) Claim(s) is/are objected to.				
9) Claim(s) are subject to restriction and/or	election requirement			
* If any claims have been determined <u>allowable</u> , you may be eli	·	secution Highs	way program at a	
participating intellectual property office for the corresponding ap	·	_	ray program at a	
http://www.uspto.gov/patents/init_events/pph/index.jsp or send	•			
	an inquity to 111 no sociological			
Application Papers				
10) The specification is objected to by the Examine				
11) $igtimes$ The drawing(s) filed on <u>08/12/2004</u> is/are: a) $igtimes$	accepted or b) objected to by	the Examiner	r.	
Applicant may not request that any objection to the	drawing(s) be held in abeyance. See	: 37 CFR 1.85(a	a).	
Replacement drawing sheet(s) including the correcti	on is required if the drawing(s) is obj	ected to. See 3	37 CFR 1.121(d).	
Priority under 35 U.S.C. § 119				
12) Acknowledgment is made of a claim for foreign	priority under 35 U.S.C. § 119(a)	-(d) or (f).		
Certified copies:	p	(2) 2: (:):		
a) ☐ All b) ☐ Some** c) ☐ None of the:				
1. Certified copies of the priority document	s have been received			
2. Certified copies of the priority document		ion No		
3. Copies of the certified copies of the prior	• •	-		
	-	od iii tiiis ivati	onar otago	
application from the International Bureau (PCT Rule 17.2(a)). ** See the attached detailed Office action for a list of the certified copies not received.				
oce the attached detailed office action for a list of the certified copies not received.				
Attachment(c)				
Attachment(s)	o. □	(DTO 110)		
1) Notice of References Cited (PTO-892)	3) Interview Summary			
2) Information Disclosure Statement(s) (PTO/SB/08a and/or PTO/S Paper No(s)/Mail Date	Paper No(s)/Mail Da 4) Other:	ile		

Application No.

Applicant(s)

Application/Control Number: 10/917,968 Page 2

Art Unit: 2647

1. The present application is being examined under the pre-AIA first to invent provisions.

DETAILED ACTION

Claim Rejections - 35 USC § 112

- 2. The following is a quotation of the first paragraph of 35 U.S.C. 112(a):
 - (a) IN GENERAL.—The specification shall contain a written description of the invention, and of the manner and process of making and using it, in such full, clear, concise, and exact terms as to enable any person skilled in the art to which it pertains, or with which it is most nearly connected, to make and use the same, and shall set forth the best mode contemplated by the inventor or joint inventor of carrying out the invention.

The following is a quotation of the first paragraph of pre-AIA 35 U.S.C. 112:

The specification shall contain a written description of the invention, and of the manner and process of making and using it, in such full, clear, concise, and exact terms as to enable any person skilled in the art to which it pertains, or with which it is most nearly connected, to make and use the same, and shall set forth the best mode contemplated by the inventor of carrying out his invention.

3. Claims 51, 58, 65, 72, 79, and 86 are rejected under 35 U.S.C. 112(a) or 35 U.S.C. 112 (pre-AIA), first paragraph, as failing to comply with the written description requirement. The claim(s) contains subject matter which was not described in the specification in such a way as to reasonably convey to one skilled in the relevant art that the inventor or a joint inventor, or for pre-AIA the inventor(s), at the time the application was filed, had possession of the claimed invention. In above claims, Applicant recites the limitations "receiving, by the UE, an indication of whether accumulation of transmit power control (TPC) commands is enabled, determining, by the UE, a path loss of a downlink channel, receiving, on a single physical channel by the UE if accumulation is enabled, an allocation of a scheduled uplink resource and a TPC command, wherein

Application/Control Number: 10/917,968 Page 3

Art Unit: 2647

the TPC command is accumulated with other received TPC commands, calculating, by the UE if accumulation is enabled, a transmit power for an uplink communication based on both the path loss and the accumulated TPC commands, and receiving, on the single physical channel by the UE if accumulation is not enabled, an allocation of a scheduled uplink resource to transmit data at a power level calculated by the UE based on the path loss. The Examiner states that above underlying parts are not found in the specification.

Double Patenting

4. The nonstatutory double patenting rejection is based on a judicially created doctrine grounded in public policy (a policy reflected in the statute) so as to prevent the unjustified or improper timewise extension of the "right to exclude" granted by a patent and to prevent possible harassment by multiple assignees. A nonstatutory double patenting rejection is appropriate where the claims at issue are not identical, but at least one examined application claim is not patentably distinct from the reference claim(s) because the examined application claim is either anticipated by, or would have been obvious over, the reference claim(s). See, e.g., *In re Berg*, 140 F.3d 1428, 46 USPQ2d 1226 (Fed. Cir. 1998); *In re Goodman*, 11 F.3d 1046, 29 USPQ2d 2010 (Fed. Cir. 1993); *In re Longi*, 759 F.2d 887, 225 USPQ 645 (Fed. Cir. 1985); *In re Van Ornum*, 686 F.2d 937, 214 USPQ 761 (CCPA 1982); *In re Vogel*, 422 F.2d 438, 164 USPQ 619 (CCPA 1970); and *In re Thorington*, 418 F.2d 528, 163 USPQ 644 (CCPA 1969).

Application/Control Number: 10/917,968 Page 4

Art Unit: 2647

A timely filed terminal disclaimer in compliance with 37 CFR 1.321(c) or 1.321(d) may be used to overcome an actual or provisional rejection based on a nonstatutory double patenting ground provided the reference application or patent either is shown to be commonly owned with this application, or claims an invention made as a result of activities undertaken within the scope of a joint research agreement. A terminal disclaimer must be signed in compliance with 37 CFR 1.321(b).

The USPTO internet Web site contains terminal disclaimer forms which may be used. Please visit http://www.uspto.gov/forms/. The filing date of the application will determine what form should be used. A web-based eTerminal Disclaimer may be filled out completely online using web-screens. An eTerminal Disclaimer that meets all requirements is auto-processed and approved immediately upon submission. For more information about eTerminal Disclaimers, refer to http://www.uspto.gov/patents/process/file/efs/guidance/eTD-info-I.jsp.

5. Claims 51-92 are rejected on the ground of nonstatutory obviousness-type double patenting as being unpatentable over claims 1-18 of co-pending application #13/726976 and 1-10 of co-pending application 13/727153. Although the conflicting claims are not identical, they are not patentably distinct from each other.

Conclusion

Any inquiry concerning this communication or earlier communications from the examiner should be directed to DOMINIC E. REGO whose telephone number is

Art Unit: 2647

(571)272-8132. The examiner can normally be reached on Monday-Friday, 9:00 am-5:30 pm.

If attempts to reach the examiner by telephone are unsuccessful, the examiner's supervisor, Nay A. Maung can be reached on 571-272-7882. The fax phone number for the organization where this application or proceeding is assigned is 571-273-8300.

Information regarding the status of an application may be obtained from the Patent Application Information Retrieval (PAIR) system. Status information for published applications may be obtained from either Private PAIR or Public PAIR. Status information for unpublished applications is available through Private PAIR only. For more information about the PAIR system, see http://pair-direct.uspto.gov. Should you have questions on access to the Private PAIR system, contact the Electronic Business Center (EBC) at 866-217-9197 (toll-free). If you would like assistance from a USPTO Customer Service Representative or access to the automated information system, call 800-786-9199 (IN USA OR CANADA) or 571-272-1000.

/DOMINIC E REGO/ Primary Examiner, Art Unit 2647 Tel 571-272-8132

Search Notes



Application/Control No.	Applicant(s)/Patent Under Reexamination
10917968	ANDERSON, NICHOLAS WILLIAM
Examiner	Art Unit
DOMINIC E REGO	2618

CPC- SEARCHED			
Symbol	Date	Examiner	
H04W 72/0473	6/13/2014	DR	
H04W 52/24	6/13/2014	DR	
H04W 52/242	6/13/2014	DR	
H04W 52/08	6/13/2014	DR	
H04W 52/10	6/13/2014	DR	
H04W 52/12	6/13/2014	DR	
H04W 52/221	6/13/2014	DR	
H04W 52/248	6/13/2014	DR	

CPC COMBINATION SETS - SEARC	CHED	
Symbol	Date	Examiner

	US CLASSIFICATION SEARCHED			
Class	Subclass	Date	Examiner	
455	522,68,69,115.3,126,127.1,296,127.2,67.11,434,436,135 ,226.3,277.2	7/28/2008	DR	
370	331,320,335,342,318,392,252,276,280	7/28/2008	DR	
375	147,130	7/28/2008	DR	

SEARCH NOTES		
Search Notes	Date	Examiner
Consulted SPE Duc Nguyen regarding Restriction requirement	3/13/08	DR
Updated East Search	7/28/2008	DR
Updated East, Google, Inventor, and NPL search	3/15/2009	DR
Updated East Search	12/31/2009	DR
Updated above search	6/13/2014	DR

INTERFEREN	CE SEARCH

U.S. Patent and Trademark Office Part of Paper No. : 20140613

US Class/ CPC Symbol	US Subclass / CPC Group	Date	Examiner

U.S. Patent and Trademark Office

Part of Paper No.: 20140613

EAST Search History

EAST Search History (Prior Art)

Ref #	Hits	Search Query	DBs	Default Operator	Plurals	Time Stamp
L5	489	(tpc power near control\$4 near command\$3) same (path\$loss path near loss)	US- PGPUB; USPAT	OR	ON	2014/06/13 23:46
L6	11	11 (tpc power near control\$4 near command\$3) US- OR with enabl\$3 same (path\$loss path near PGPUB; loss) USPAT			ON	2014/06/13 23:47
L7	3 6 and (@ad <= "20040812" @rlad <= US- OR ("20040812" @pd <= "20040812") PGPUB; USPAT		ON	2014/06/13 23:48		
S4	149	(nicholas near2 anderson).in.	US- PGPUB; USPAT	OR	ON	2014/05/18 08:27
S5	88	(intellectual near2 ventures near2 holding).as.	US- PGPUB; USPAT	OR	ON	2014/05/18 08:27
S6	((down\$link forward\$link forward near2 link) US- near5 (physical near2 channel) same resource near5 allocat\$3 same power with command\$3 same (up\$link reverse\$link reverse near link) with power near2 level same (path\$loss path near2 loss)).clm.				ON	2014/05/18 08:41
S7	2	((down\$link forward\$link forward near2 link) with channel same resource near5 allocat\$3 same power with command\$3 same (up\$link reverse\$link reverse near link) same power near2 level same (path\$loss path near2 loss)).clm.	US- PGPUB; USPAT	OR	ON	2014/05/18 08:42
S8	2	(resource with allocat\$3 same power with command\$3 same power with level same (path\$loss path near2 loss)).clm.	US- PGPUB; USPAT	OR	ON	2014/05/18 08:44
S9	2	S8 AND ((H04W52/06 OR H04W52/08 OR H04W52/10 OR H04W52/12 OR H04W52/221 OR H04W52/24 OR H04W52/242 OR H04W52/243 OR H04W72/0473).CPC.)	US- PGPUB; USPAT	OR	ON	2014/05/18 08:44
S10	2	(down\$link forward\$link forward near2 link) near5 (physical near2 channel) same resource near5 allocat\$3 same power with command\$3 same (up\$link reverse\$link reverse near link) with power near2 level same (path\$loss path near2 loss)	US- PGPUB; USPAT	OR	ON	2014/05/18 09:01
S11	2	(down\$link forward\$link forward near2 link) with channel same resource near5 allocat\$3 same power with command\$3 same (up\$link reverse\$link reverse near link) same power near2 level same (path\$loss path near2 loss)	US- PGPUB; USPAT	OR	ON	2014/05/18 09:01
S12	32556	455/522,68- 70,115.3,126,135,226.3,277.2,422.1,450- 453,456.2,464,509,510.ccls. 370/318.ccls.	US- PGPUB; USPAT	OR	ON	2014/05/18 09:02

S13	8530	(down\$link forward\$link forward near2 link) near5 (physical near2 channel)	US- PGPUB; USPAT	OR	ON	2014/05/18 09:03
S14	1419	S13 same resource near5 allocat\$3	US- PGPUB; USPAT	OR	ON	2014/05/18 09:04
S15	211	S14 same (power near3 command\$3 tpc)	US- PGPUB; USPAT	OR	ON	2014/05/18 09:04
S16	2	S15 same (up\$link reverse\$link reverse near link) with power near2 level	US- PGPUB; USPAT	OR	ON	2014/05/18 09:05
S17	2	S15 same power near2 level	US- PGPUB; USPAT	OR	ON	2014/05/18 09:05
S18	46085	(physical near2 channel)	US- PGPUB; USPAT	OR	ON	2014/05/18 09:15
S19	1106	S18 same (up\$link reverse\$link reverse near link) with resource near3 allocat\$3	US- PGPUB; USPAT	OR	ON	2014/05/18 09:16
S20	169	S19 same (power near3 command\$3 tpc)	US- PGPUB; USPAT	OR	ON	2014/05/18 09:16
S21	2	S20 same power near2 level	US- PGPUB; USPAT	OR	ON	2014/05/18 09:17
S22	4	\$20 same (path\$loss path near2 loss)	US- PGPUB; USPAT	OR	ON	2014/05/18 09:17

6/13/2014 11:49:11 PM

C:\ Users\ drego\ Documents\ EAST\ Workspaces\ 10917968b.wsp

Becejpt date: 06/13/2012

Doc description: Information Disclosure Statement (IDS) Filed

10917968 - GAJ-1096470) Approved for use through 07/31/2012. OMB 0651-0031 U.S. Patent and Trademark Office; U.S. DEPARTMENT OF COMMERCE

Under the Paperwork Reduction Act of 1995, no persons are required to respond to a collection of information unless it contains a valid OMB control number.

	Application Number		10917968
	Filing Date		2004-08-12
INFORMATION DISCLOSURE	First Named Inventor	Nicho	las William Anderson
STATEMENT BY APPLICANT (Not for submission under 37 CFR 1.99)	Art Unit		2618
(1100 101 Submission ander or of K 1100)	Examiner Name	Domir	nic E. Rego
	Attorney Docket Numb	er	IPW2-USAP191629

					U.S.F	PATENTS			Remove	
Examiner Initial*	Cite No	Patent Number	Kind Code ¹	Issue Da	te	Name of Pate of cited Docu	entee or Applicant iment	Relev	s,Columns,Lines where vant Passages or Relev es Appear	
	1	7277721		2007-10-0)2	Okumura et al		Corre	sponds to WO 03/010903	
If you wis	h to ac	 dd additional U.S. Pate	ent citatio	l n informat	ion pl	ease click the	Add button.		Add	
			U.S.P	ATENT A	PPLIC	CATION PUB	LICATIONS		Remove	
Examiner Initial*	Cite I	No Publication Number	Kind Code ¹	Publication Date	on	Name of Pate of cited Docu	entee or Applicant iment	Relev	s,Columns,Lines where vant Passages or Relev es Appear	
	1									
If you wis	h to ac	dd additional U.S. Pub	lished Ap	plication c	itation	ո information լ	olease click the Add	d butto	n. Add	
				FOREIGN	I PAT	ENT DOCUM	IENTS		Remove	
Examiner Initial*	Cite No	Foreign Document Number ³	Country Code ²	, ,	Kind Code⁴	Publication Date	Name of Patented Applicant of cited Document		Pages,Columns,Lines where Relevant Passages or Relevant Figures Appear	T5
	1	2004-040187	JP			2004-02-05	Kazuyuki et al.		English abstract provided	×
	2	2003010903	wo			2003-02-06	Okumura et al.			
If you wis	h to ac	l dd additional Foreign f	l Patent Do	cument ci	tation	information p	lease click the Add	buttor	Add	
			NON	N-PATENT	LITE	RATURE DO	CUMENTS		Remove	

Receipt date: 06/13/2012	Application Number		10917968	10917968	· GAU: 2647
INFORMATION BIOCH COURT	Filing Date		2004-08-12		
	First Named Inventor	Nicho	las William Anderso	on	
STATEMENT BY APPLICANT (Not for submission under 37 CFR 1.99)	Art Unit		2618		
(Not lot Submission under or or it 1.00)	Examiner Name	Domir	nic E. Rego		
	Attorney Docket Numb	er	IPW2-USAP19162	og .	

Examiner Initials*	Cite No	(book, m	name of the author (in CAPITAL LETTERS), t agazine, journal, serial, symposium, catalog, r, city and/or country where published.			T5
	1		ion for Japanese Application No. 2007-525302, iss achine translation have been provided)	sued March 13, 2012 (A copy of th	e office action and its	
	2		ENERATION PARTNERSHIP PROJECT, Technic Uplink Enhancements for UTRA TDD; (Release 6)			
If you wis	h to a	dd additio	nal non-patent literature document citation inf	ormation please click the Add b	utton Add	
			EXAMINER SIGNA	ATURE		
Examiner	Signa	ature	/Dominic Rego/	Date Considered	06/13/2014	
	FR: In	itial if refe	rence considered, whether or not citation is in	conformance with MPEP 609.	Draw line through a	

Index of Claims



Application/Control No.	Applicant(s)/Patent Under Reexamination
10917968	ANDERSON, NICHOLAS WILLIAM
Examiner	Art Unit
DOMINIC E REGO	2618

✓	Rejected
=	Allowed

-	Cancelled
÷	Restricted

N	Non-Elected
_	Interference

Α	Appeal
0	Objected

☐ Claims	renumbered	in the same	order as pr	esented by	applicant		□ СРА	T.D.	R.1.47
CL	AIM								
Final	Original	06/14/2007	03/13/2008	07/28/2008	03/15/2009	01/01/2010	06/13/2014		
	1	✓	÷	✓	✓	✓	-		
	2	✓	÷	✓	✓	✓	-		
	3	✓	÷	✓	✓	✓	-		
	4	✓	÷	✓	✓	✓	-		
	5	✓	÷	-	-	-	-		
	6	✓	÷	-	-	-	-		
	7	✓	÷	✓	✓	✓	-		
	8	√	÷	✓	✓	✓	-		
	9	✓	÷	✓	-	-	-		
	10	√	÷	N	-	-	-		
	11	✓	÷	N	-	-	-		
	12	✓	÷	✓	-	-	-		
	13	√	÷	N	-	-	-		
	14		÷	✓	-	-	-		
	15		÷	✓	✓	√	-		
	16		÷	✓	✓	√	-		
	17		÷	✓	√	√	-		
	18		÷	✓	-	-	-		
	19		÷	✓	-	-	-		
	20		÷	✓	-	-	-		
	21		÷	✓	-	-	-		
	22		÷	N	-	-	-		
	23		÷	✓	-	-	-		
	24		÷	✓	-	-	-		
	25		÷	✓	-	-	-		
	26		÷	✓	✓	✓	-		
	27		÷	✓	-	-	-		
	28		÷	✓	✓	✓	-		
	29		÷	✓	-	-	-		
	30		÷	✓	✓	√	-		
	31		÷	✓	✓	√	-		
	32		÷	✓	✓	√	-		
	33		÷	√	✓	√	-		
	34		÷	✓	✓	✓	-		
	35		÷	✓	-	-	-		

Part of Paper No.: 20140613

Index of Claims

Application/Control No.	Applicant(s)/Patent Under Reexamination
10917968	ANDERSON, NICHOLAS WILLIAM
Examiner	Art Unit
DOMINIC E REGO	2618

✓	Rejected	•
=	Allowed	•

-	Cancelled
÷	Restricted

N	Non-Elected
I	Interference

Α	Appeal
0	Objected

CL	AIM					DATE			
-inal	Original	06/14/2007	03/13/2008	07/28/2008	03/15/2009	01/01/2010	06/13/2014		Т
	36		÷	✓	-	-	-		+
	37		÷	✓	-	-	-		†
	38		÷	✓	-	-	-		+
	39		÷	✓	-	-	-		\top
	40		÷	N	-	-	-		
	41		÷	N	-	-	-		
	42		÷	N	-	-	-		
	43		÷	✓	✓	√	-		
	44		÷	✓	✓	✓	-		1
	45		÷	✓	✓	✓	-		1
	46		÷	✓	✓	✓	-		
	47		÷	✓	✓	✓	-		
	48		÷	✓	✓	√	-		
	49					✓	-		
	50					√	-		
	51						✓		
	52						✓		
	53						✓		
	54						✓		
	55						✓		
	56						✓		
	57						✓		
	58						✓		
	59						✓		
	60						✓		
	61						✓		
	62						✓		
	63						✓		
	64						✓		
	65						✓		
	66						✓		
	67						✓		
	68						✓		
	69						✓		

Part of Paper No.: 20140613

	Application/Control No.	Applicant(s)/Patent Under Reexamination
Index of Claims	10917968	ANDERSON, NICHOLAS WILLIAM
	Examiner	Art Unit
1 188181 11811 88111 18181 11811 11811 1811 1811 1811 1811 1811	DOMINIC E REGO	2618

✓	✓ Rejected			-	Can	celled		N	Non-E	lected		Α	Арј	peal
=	= Allowed			÷ Restricted			I Interference				0	Objected		
												_		
Ш	☐ Claims renumbered in the same order as presented by applicant ☐ CPA ☐ T.D. ☐ R.1.47													
	CLA	lМ							DATE					
	Final	Original	06/14/2	007	03/13/2008	07/28/2008	03/15/	/2009	01/01/2010	06/13/2014				
		71								✓				
		72								✓				
		73								✓				
		74								✓				
		75								✓				
		76								✓				
		77								✓				
		78								✓				
		79								✓				
		80								✓				
		81								✓				
		82								✓				
		83								✓				
		84								✓				
		85								✓				
		86								✓				
		87								✓				
		88								✓				

90 91 92

U.S. Patent and Trademark Office Part of Paper No. : 20140613

Doc code: RCEX Doc description: Request for Continued Examination (RCE)

PTO/SB/30EFS (07-09) Approved for use through 07/31/2012. OMB 0651-0031

U.S. Patent and Trademark Office; U.S. DEPARTMENT OF COMMERCE

Under the Paperwork Reduction Act of 1995, no persons are required to respond to a collection of information unless it contains a valid OMB control number.

REQUEST FOR CONTINUED EXAMINATION(RCE)TRANSMITTAL (Submitted Only via EFS-Web)									
Application Number	10917968	Filing Date	2004-08-12	Docket Number (if applicable)	IPW2-USAP191629	Art Unit	2647		
First Named Inventor	I NICOGIAS WIIIIAM ANGERSON			Examiner Name	Dominic E. Rego				
This is a Request for Continued Examination (RCE) under 37 CFR 1.114 of the above-identified application. Request for Continued Examination (RCE) practice under 37 CFR 1.114 does not apply to any utility or plant application filed prior to June 8 1995, or to any design application. The Instruction Sheet for this form is located at WWW.USPTO.GOV									
SUBMISSION REQUIRED UNDER 37 CFR 1.114									
Note: If the RCE is proper, any previously filed unentered amendments and amendments enclosed with the RCE will be entered in the order in which they were filed unless applicant instructs otherwise. If applicant does not wish to have any previously filed unentered amendment(s) entered, applicant must request non-entry of such amendment(s).									
Previously submitted. If a final Office action is outstanding, any amendments filed after the final Office action may be considered as a submission even if this box is not checked.									
Consider the arguments in the Appeal Brief or Reply Brief previously filed on									
Oth	ner ———								
▼ Enclosed									
☐ Information Disclosure Statement (IDS)									
Affidavit(s)/ Declaration(s)									
☐ Ot	her 								
MISCELLANEOUS									
Suspension of action on the above-identified application is requested under 37 CFR 1.103(c) for a period of months (Period of suspension shall not exceed 3 months; Fee under 37 CFR 1.17(i) required)									
Other									
FEES The RCE fee under 37 CFR 1.17(e) is required by 37 CFR 1.114 when the RCE is filed. The Director is hereby authorized to charge any underpayment of fees, or credit any overpayments, to Deposit Account No 220493									
SIGNATURE OF APPLICANT, ATTORNEY, OR AGENT REQUIRED									
	Practitioner Sign ant Signature	ature							

EFS - Web 2.1.15 Ericsson Exhibit 1010

Doc code: RCEX Doc description: Request for Continued Examination (RCE)

Approved for use through 07/31/2012. OMB 0651-0031

PTO/SB/30EFS (07-09)

U.S. Patent and Trademark Office; U.S. DEPARTMENT OF COMMERCE

Under the Paperwork Reduction Act of 1995, no persons are required to respond to a collection of information unless it contains a valid OMB control number.

Signature of Registered U.S. Patent Practitioner							
Signature	/Harry Vartanian/	Date (YYYY-MM-DD)	2014-04-30				
Name	Harry Vartanian	Registration Number	56787				

This collection of information is required by 37 CFR 1.114. The information is required to obtain or retain a benefit by the public which is to file (and by the USPTO to process) an application. Confidentiality is governed by 35 U.S.C. 122 and 37 CFR 1.11 and 1.14. This collection is estimated to take 12 minutes to complete, including gathering, preparing, and submitting the completed application form to the USPTO. Time will vary depending upon the individual case. Any comments on the amount of time you require to complete this form and/or suggestions for reducing this burden, should be sent to the Chief Information Officer, U.S. Patent and Trademark Office, U.S. Department of Commerce, P.O. Box 1450, Alexandria, VA 22313-1450.

If you need assistance in completing the form, call 1-800-PTO-9199 and select option 2.

EFS - Web 2.1.15 Ericsson Exhibit 1010

Privacy Act Statement

The Privacy Act of 1974 (P.L. 93-579) requires that you be given certain information in connection with your submission of the attached form related to a patent application or patent. Accordingly, pursuant to the requirements of the Act, please be advised that: (1) the general authority for the collection of this information is 35 U.S.C. 2(b)(2); (2) furnishing of the information solicited is voluntary; and (3) the principal purpose for which the information is used by the U.S. Patent and Trademark Office is to process and/or examine your submission related to a patent application or patent. If you do not furnish the requested information, the U.S. Patent and Trademark Office may not be able to process and/or examine your submission, which may result in termination of proceedings or abandonment of the application or expiration of the patent.

The information provided by you in this form will be subject to the following routine uses:

- 1. The information on this form will be treated confidentially to the extent allowed under the Freedom of Information Act (5 U.S.C. 552) and the Privacy Act (5 U.S.C. 552a). Records from this system of records may be disclosed to the Department of Justice to determine whether the Freedom of Information Act requires disclosure of these records.
- A record from this system of records may be disclosed, as a routine use, in the course of presenting evidence to a
 court, magistrate, or administrative tribunal, including disclosures to opposing counsel in the course of settlement
 negotiations.
- 3. A record in this system of records may be disclosed, as a routine use, to a Member of Congress submitting a request involving an individual, to whom the record pertains, when the individual has requested assistance from the Member with respect to the subject matter of the record.
- 4. A record in this system of records may be disclosed, as a routine use, to a contractor of the Agency having need for the information in order to perform a contract. Recipients of information shall be required to comply with the requirements of the Privacy Act of 1974, as amended, pursuant to 5 U.S.C. 552a(m).
- A record related to an International Application filed under the Patent Cooperation Treaty in this system of records may be disclosed, as a routine use, to the International Bureau of the World Intellectual Property Organization, pursuant to the Patent Cooperation Treaty.
- 6. A record in this system of records may be disclosed, as a routine use, to another federal agency for purposes of National Security review (35 U.S.C. 181) and for review pursuant to the Atomic Energy Act (42 U.S.C. 218(c)).
- 7. A record from this system of records may be disclosed, as a routine use, to the Administrator, General Services, or his/her designee, during an inspection of records conducted by GSA as part of that agency's responsibility to recommend improvements in records management practices and programs, under authority of 44 U.S.C. 2904 and 2906. Such disclosure shall be made in accordance with the GSA regulations governing inspection of records for this purpose, and any other relevant (i.e., GSA or Commerce) directive. Such disclosure shall not be used to make determinations about individuals.
- 8. A record from this system of records may be disclosed, as a routine use, to the public after either publication of the application pursuant to 35 U.S.C. 122(b) or issuance of a patent pursuant to 35 U.S.C. 151. Further, a record may be disclosed, subject to the limitations of 37 CFR 1.14, as a routine use, to the public if the record was filed in an application which became abandoned or in which the proceedings were terminated and which application is referenced by either a published application, an application open to public inspections or an issued patent.
- 9. A record from this system of records may be disclosed, as a routine use, to a Federal, State, or local law enforcement agency, if the USPTO becomes aware of a violation or potential violation of law or regulation.

IN THE UNITED STATES PATENT AND TRADEMARK OFFICE

In the **PATENT APPLICATION** of:

Nicholas William Anderson

Application No.: 10/917,968

Confirmation No.: 3609

Filed: August 12, 2004

For: Power control in a wireless

communication system

Group: 2647

Examiner: Dominic E. Rego

Our File: IPW2-USAP191629

Date:

April 30, 2014

REPLY PURSUANT TO 37 C.F.R. §1.114

Mail Stop RCE Commissioner for Patents P.O. Box 1450 Alexandria, VA 22313-1450

This Reply is being timely filed in response to the Board Decision dated March 3, 2014. A Request for Continued Examination (RCE) is filed concurrently herewith.

Please amend the application without prejudice or disclaimer as follows:

Application No: 10/917,968

Amendments to the Claims

This listing of claims will replace all prior versions, and listings, of claims in

the application:

1-50. (CANCELED)

51. (NEW) A method performed by user equipment (UE), the method

comprising:

receiving, by the UE, an indication of whether accumulation of transmit

power control (TPC) commands is enabled;

determining, by the UE, a path loss of a downlink channel;

receiving, on a single physical channel by the UE if accumulation is enabled,

an allocation of a scheduled uplink resource and a TPC command, wherein the TPC

command is accumulated with other received TPC commands;

calculating, by the UE if accumulation is enabled, a transmit power for an

uplink communication based on both the path loss and the accumulated TPC

commands; and

receiving, on the single physical channel by the UE if accumulation is not

enabled, an allocation of a scheduled uplink resource to transmit data at a power

level calculated by the UE based on the path loss.

52. (NEW) The method of claim 51, wherein the TPC command is a

multilevel TPC command.

- 2 -

Application No: 10/917,968

53. (NEW) The method of claim 51, wherein the UE is a code division

multiple access (CDMA) UE.

54. (NEW) The method of claim 51, wherein the UE is a time division

duplex (TDD) UE.

55. (NEW) The method of claim 51, wherein the determining the path loss

further includes computing a difference between a signaled transmit power and a

measured received power of the downlink channel.

56. (NEW) The method of claim 51, wherein the calculated transmit power

is based on a selected transport format.

57. (NEW) The method of claim 51, wherein the downlink channel or the

single physical channel is each associated with a spreading factor or a code division

multiple access (CDMA) code.

58. (NEW) A user equipment (UE) comprising:

circuitry configured to receive, by the UE, an indication of whether

accumulation of transmit power control (TPC) commands is enabled;

- 3 -

Application No: 10/917,968

circuitry to determine a path loss of a downlink channel;

the circuitry is further configured to receive, on a single physical channel if

accumulation is enabled, an allocation of a scheduled uplink resource and a TPC

command, wherein the TPC command is accumulated with other received TPC

commands;

circuitry configured to calculate, by the UE if accumulation is enabled, a

transmit power for an uplink communication based on both the path loss and the

accumulated TPC commands; and

the circuitry is further configured to receive, on the single physical channel

by the UE if accumulation is not enabled, an allocation of a scheduled uplink

resource to transmit data at a power level calculated by the UE based on the path

loss.

59. (NEW) The UE of claim 58, wherein the TPC command is a multilevel

TPC command.

60. (NEW) The UE of claim 58, wherein the UE is a code division multiple

access (CDMA) UE.

61. (NEW) The UE of claim 58, wherein the UE is a time division duplex

(TDD) UE.

- 4 -

Application No: 10/917,968

62. (NEW) The UE of claim 58, wherein the determination of the path loss

further includes a computation of a difference between a signaled transmit power

and a measured received power of the downlink channel.

63. (NEW) The UE of claim 58, wherein the calculated transmit power is

based on a selected transport format.

64. (NEW) The UE of claim 58, wherein the downlink channel or the single

physical channel is each associated with a spreading factor or a code division

multiple access (CDMA) code.

65. (NEW) A method performed by a wireless network, the method

comprising:

sending, by the wireless network, an indication of whether accumulation of

transmit power control (TPC) commands is enabled;

determining, by a user equipment (UE), a path loss of a downlink channel;

receiving, on a single physical channel by the UE if accumulation is enabled,

an allocation of a scheduled uplink resource and a TPC command, wherein the TPC

command is accumulated with other received TPC commands;

- 5 -

Application No: 10/917,968

calculating, by the UE if accumulation is enabled, a transmit power for an

uplink communication based on both the path loss and the accumulated TPC

commands; and

receiving, on the single physical channel by the UE if accumulation is not

enabled, an allocation of a scheduled uplink resource to transmit data to the

wireless network at a power level calculated by the UE based on the path loss.

66. (NEW) The method of claim 65, wherein the TPC command is a

multilevel TPC command.

67. (NEW) The method of claim 65, wherein the UE is a code division

multiple access (CDMA) UE.

68. (NEW) The method of claim 65, wherein the UE is a time division

duplex (TDD) UE.

69. (NEW) The method of claim 65, wherein the determining the path loss

further includes computing a difference between a signaled transmit power and a

measured received power of the downlink channel.

- 6 -

2966645-2

Ericsson Exhibit 1010

Application No: 10/917,968

70. (NEW) The method of claim 65, wherein the calculated transmit power

is based on a selected transport format.

71. (NEW) The method of claim 65, wherein the downlink channel or the

single physical channel is each associated with a spreading factor or a code division

multiple access (CDMA) code.

72. (NEW) A wireless network comprising:

the wireless network configured to send an indication of whether

accumulation of transmit power control (TPC) commands is enabled;

a user equipment (UE) comprising:

circuitry configured to determine, by the UE, a path loss of a downlink

channel;

circuitry configured to receive, on a single physical channel if

accumulation is enabled, an allocation of a scheduled uplink resource and a

TPC command, wherein the TPC command is accumulated with other

received TPC commands;

circuitry configured to calculate, by the UE if accumulation is enabled,

a transmit power for an uplink communication based on both the path loss

and the accumulated TPC commands; and

- 7 -

Application No: 10/917,968

the circuitry is further configured to receive, on the single physical

channel by the UE if accumulation is not enabled, an allocation of a

scheduled uplink resource to transmit data to the wireless network at a

power level calculated by the UE based on the path loss.

73. (NEW) The wireless network of claim 72, wherein the TPC command is

a multilevel TPC command.

74. (NEW) The wireless network of claim 72, wherein the UE is a code

division multiple access (CDMA) UE.

75. (NEW) The wireless network of claim 72, wherein the UE is a time

division duplex (TDD) UE.

76. (NEW) The wireless network of claim 72, wherein the determination of

the path loss further includes a computation of a difference between a signaled

transmit power and a measured received power of the downlink channel.

77. (NEW) The wireless network of claim 72, wherein the calculated

transmit power is based on a selected transport format.

- 8 -

Application No: 10/917,968

78. (NEW) The wireless network of claim 72, wherein the downlink channel

or the single physical channel is each associated with a spreading factor or a code

division multiple access (CDMA) code.

79. (NEW) A method performed by a network device, the method

comprising:

sending, by the network device, an indication of whether accumulation of

transmit power control (TPC) commands is enabled;

sending, on a single physical channel by the network device if accumulation

is enabled, an allocation of a scheduled uplink resource and a TPC command to be

accumulated with other received TPC commands at a user equipment (UE);

receiving, by the network device if accumulation is enabled, uplink

communication at a transmit power, wherein the transmit power is calculated at

the UE based on both a determined path loss of a downlink channel and the

accumulated TPC commands; and

sending, on the single physical channel to the UE if accumulation is not

enabled, an allocation of a scheduled uplink resource to transmit data to the

network device at a power level calculated at the UE based on the path loss.

80. (NEW) The method of claim 79, wherein the TPC command is a

multilevel TPC command.

- 9 -

Application No: 10/917,968

81. (NEW) The method of claim 79, wherein the network device is a code

division multiple access (CDMA) network device.

82. (NEW) The method of claim 79, wherein the network device is a time

division duplex (TDD) network device.

83. (NEW) The method of claim 79, wherein the determined path loss

further includes computing a difference between a signaled transmit power and a

measured received power of the downlink channel.

84. (NEW) The method of claim 79, wherein the calculated transmit power

is based on a selected transport format.

85. (NEW) The method of claim 79, wherein the downlink channel or the

single physical channel is each associated with a spreading factor or a code division

multiple access (CDMA) code.

86. (NEW) A network device comprising:

circuitry configured to send, by the network device, an indication of whether

accumulation of transmit power control (TPC) commands is enabled;

- 10 -

Application No: 10/917,968

the circuitry is further configured to send, on a single physical channel if

accumulation is enabled, an allocation of a scheduled uplink resource and a TPC

command to be accumulated with other received TPC commands at a user

equipment (UE);

circuitry configured to receive, if accumulation is enabled, uplink

communication at a transmit power, wherein the transmit power is calculated at

the UE based on both a determined path loss of a downlink channel and the

accumulated TPC commands; and

the circuitry is further configured to send, on the single physical channel if

accumulation is not enabled, an allocation of a scheduled uplink resource to

transmit data to the network device at a power level calculated at the UE based on

the path loss.

87. (NEW) The network device of claim 86, wherein the TPC command is a

multilevel TPC command.

88. (NEW) The network device of claim 86, wherein the network device is a

code division multiple access (CDMA) network device.

89. (NEW) The network device of claim 86, wherein the network device is a

time division duplex (TDD) network device.

- 11 -

Application No: 10/917,968

90. (NEW) The network device of claim 86, wherein the determined path

loss further includes a computation of a difference between a signaled transmit

power and a measured received power of the downlink channel.

91. (NEW) The network device of claim 86, wherein the calculated transmit

power is based on a selected transport format.

92. (NEW) The network device of claim 86, wherein the downlink channel or

the single physical channel is each associated with a spreading factor or a code

division multiple access (CDMA) code.

- 12 -

Application No: 10/917,968

Amendments to the Specification:

Please replace paragraph [0025] of the originally filed application with the

following amended paragraph:

[0025] FIGURE 1 shows a block diagram of a wireless communication system. A

network 100 may include one or more base station controllers [[120]] 110, such as a

radio network controller (RNC), and one or more base stations [[110,]] 120, 130 such

as a Node-B, wherein each Node-B is connected to an RNC. The network 100

communicates with one or more users 140, 150 through a channel 160, also referred

to as a radio link, created between a base station and a user.

Please substitute the Abstract with the following new Abstract:

- 13 -

2966645-2

Ericsson Exhibit 1010 Page 107

Application No: 10/917,968

ABSTRACT

Power control in a wireless network is disclosed. Transmit power control

(TPC) commands may be accumulated by a user equipment (UE). If accumulation

is enabled, the UE may receive on a single physical channel an allocation of a

scheduled uplink resource and a TPC command. The TPC command may be

accumulated with other received TPC commands. A transmit power for an uplink

communication based on both the path loss and the accumulated TPC commands

may then be calculated by the UE. If accumulation is not enabled, the UE may

receive an allocation of a scheduled uplink resource to transmit data at a calculated

power level.

- 14 -

Applicant: Nicholas William Anderson

Application No: 10/917,968

REMARKS/ARGUMENTS

After the foregoing Amendment, claims 51-92 are currently pending in this

application. Claims 1-50 are canceled. New claims 51-92 are added. In the

specification, paragraph [0025] is amended. No new matter is added by any of these

amendments.

New Claims Added in Response to Board Decision

A Board Decision on March 3, 2014 affirmed rejections of some of claims 1-50.

Applicant respectfully disagrees with the Board's decision. However, rejected

claims 1-50 are canceled and new claims 51-92 added in response to the decision.

New claims 51-92 are allowable over the art used in the rejection of canceled claims

1-50. However, new claims 51-92 are within the same scope of search of canceled

claims 1-50.

- 15 -

2966645-2

Applicant: Nicholas William Anderson

Application No: 10/917,968

Conclusion

It should also be noted that although arguments have been presented with

respect to certain claims herein, the recited subject matter as well as various other

subject matter and/or combinations of subject matter may be patentable for other

reasons. Further, the failure to address any statement by the Examiner herein

should not be interpreted as acquiescence or agreement with such statement. The

Applicants expressly reserve the right to set forth additional and/or alternative

reasons for patentability and/or allowance with the present Application or in any

other future proceeding, and to rebut any statement presented by the Examiner in

this or other papers during prosecution of the present Application.

If the Examiner believes that any additional minor formal matters need to be

addressed in order to place this application in condition for allowance, or that a

telephonic interview will help to materially advance the prosecution of this

application, the Examiner is invited to contact the undersigned by telephone at the

Examiner's convenience.

In view of the foregoing, Applicant respectfully submits that the present

application is in condition for allowance and a notice to that effect is respectfully

requested.

- 16 -

2966645-2

Ericsson Exhibit 1010

Applicant: Nicholas William Anderson **Application No:** 10/917,968

Respectfully submitted,

Nicholas William Anderson

By <u>/Harry Vartanian/</u> Harry Vartanian Registration No. 56,787

Volpe and Koenig, P.C. United Plaza 30 South 17th Street Philadelphia, PA 19103-4009 Telephone: (215) 568-6400 Facsimile: (215) 568-6499

HV/eam

Electronic Patent Application Fee Transmittal					
Application Number:	10	917968			
Filing Date:	12	-Aug-2004			
Title of Invention:	Power control in a wireless communication system				
First Named Inventor/Applicant Name:	Nicholas William Anderson				
Filer:	Harry Vartanian/Elizabeth McGinty				
Attorney Docket Number:	ΙΡV	V2-USAP191629			
Filed as Large Entity					
Utility under 35 USC 111(a) Filing Fees					
Description		Fee Code	Quantity	Amount	Sub-Total in USD(\$)
Basic Filing:					
Pages:					
Claims:					
Miscellaneous-Filing:					
Petition:					
Patent-Appeals-and-Interference:					
Post-Allowance-and-Post-Issuance:					
Extension-of-Time:					

Description	Fee Code	Quantity	Amount	Sub-Total in USD(\$)
Miscellaneous:				
RCE - 2nd and Subsequent Request	1820	1	1700	1700
	Tot	al in USD	(\$)	1700

Electronic Acknowledgement Receipt				
EFS ID:	18908196			
Application Number:	10917968			
International Application Number:				
Confirmation Number:	3609			
Title of Invention:	Power control in a wireless communication system			
First Named Inventor/Applicant Name:	Nicholas William Anderson			
Customer Number:	3624			
Filer:	Harry Vartanian/Elizabeth McGinty			
Filer Authorized By:	Harry Vartanian			
Attorney Docket Number:	IPW2-USAP191629			
Receipt Date:	30-APR-2014			
Filing Date:	12-AUG-2004			
Time Stamp:	17:11:02			
Application Type:	Utility under 35 USC 111(a)			

Payment information:

Submitted with Payment	yes
Payment Type	Credit Card
Payment was successfully received in RAM	\$1700
RAM confirmation Number	4625
Deposit Account	220493
Authorized User	VARTANIAN, HARRY

The Director of the USPTO is hereby authorized to charge indicated fees and credit any overpayment as follows:

Charge any Additional Fees required under 37 C.F.R. Section 1.16 (National application filing, search, and examination fees)

Charge any Additional Fees required under 37 C.F.R. Section 1.17 (Patent application and reexamination processing fees)

Charge any Additional Fees required under 37 C.F.R. Section 1.19 (Document supply fees)

Charge any Additional Fees required under 37 C.F.R. Section 1.20 (Post Issuance fees)

Charge any Additional Fees required under 37 C.F.R. Section 1.21 (Miscellaneous fees and charges)

File Listing:

Document Number	Document Description	File Name	File Size(Bytes)/ Message Digest	Multi Part /.zip	Pages (if appl.)
1	Request for Continued Examination	IPW2-USAP191629-	705749	no	3
·	(RCE)	RCETransmittal.PDF	db392895ae249641fcbce7c9bf4dff5937be 8407		
Warnings:					
Information:					
2		IPW2-USAP191629-RCE-Reply.	92682	yes	17
2		PDF	eea994b2dbf6f2834bae9d288c7c1d3d543 8953b	yes	17
	Multip	part Description/PDF files in .	zip description		
	Document De	Start	E	nd	
	Amendment Submitted/Entere	1	1		
	Claims	2	12		
	Specificat	13	1	3	
	Abstrac	14		4	
	Applicant Arguments/Remarks	15 17		7	
Warnings:					
Information:					
3	Fee Worksheet (SB06)	fee-info.pdf	30124	no	2
	ree worksheet (3000) Tee-Into.par		d3ba7ce79b1a0bc7134858778eb9fecdf63 16b88	110	2
Warnings:				'	
Information:					
		Total Files Size (in bytes)	82	28555	

This Acknowledgement Receipt evidences receipt on the noted date by the USPTO of the indicated documents, characterized by the applicant, and including page counts, where applicable. It serves as evidence of receipt similar to a Post Card, as described in MPEP 503.

New Applications Under 35 U.S.C. 111

If a new application is being filed and the application includes the necessary components for a filing date (see 37 CFR 1.53(b)-(d) and MPEP 506), a Filing Receipt (37 CFR 1.54) will be issued in due course and the date shown on this Acknowledgement Receipt will establish the filing date of the application.

National Stage of an International Application under 35 U.S.C. 371

If a timely submission to enter the national stage of an international application is compliant with the conditions of 35 U.S.C. 371 and other applicable requirements a Form PCT/DO/EO/903 indicating acceptance of the application as a national stage submission under 35 U.S.C. 371 will be issued in addition to the Filing Receipt, in due course.

New International Application Filed with the USPTO as a Receiving Office

If a new international application is being filed and the international application includes the necessary components for an international filing date (see PCT Article 11 and MPEP 1810), a Notification of the International Application Number and of the International Filing Date (Form PCT/RO/105) will be issued in due course, subject to prescriptions concerning national security, and the date shown on this Acknowledgement Receipt will establish the international filing date of the application.

to a collection of information unless it displays a valid OMB control num

P	PATENT APPLICATION FEE DETERMINATION RECORD Substitute for Form PTO-875			Application	n or Docket Number 1/917,968	Filing Date 08/12/2004	To be Mailed		
							ENTITY: 🛛 L	ARGE 🗌 SMA	LL MICRO
				APPLIC	ATION AS FIL	ED – PAR	ΤI		,
			(Column	1)	(Column 2)				
	FOR		NUMBER FI	_ED	NUMBER EXTRA		RATE (\$)	F	FEE (\$)
	BASIC FEE N/A N/A N/A		N/A		N/A				
	SEARCH FEE (37 CFR 1.16(k), (i), o	or (m))	N/A		N/A		N/A		
	EXAMINATION FE (37 CFR 1.16(o), (p),		N/A		N/A		N/A		
	TAL CLAIMS CFR 1.16(i))		mir	nus 20 = *			X \$ =		
	EPENDENT CLAIM CFR 1.16(h))	S	m	inus 3 = *			X \$ =		
Ď	If the specification and drawings exceed 100 sheets of paper, the application size fee due is \$310 (\$155 for small entity) for each additional 50 sheets or fraction thereof. See 35 U.S.C. 41(a)(1)(G) and 37 CFR 1.16(s).								
	MULTIPLE DEPEN	IDENT CLAI	M PRESENT (3	7 CFR 1.16(j))					
* If t	he difference in colu	ımn 1 is less	than zero, ente	r "0" in column 2.			TOTAL		
	APPLICATION AS AMENDED – PART II (Column 1) (Column 2) (Column 3)								
AMENDMENT	04/30/2014	CLAIMS REMAININ AFTER AMENDME		HIGHEST NUMBER PREVIOUSLY PAID FOR	PRESENT EX	TRA	RATE (\$)	ADDITIO	ONAL FEE (\$)
)ME	Total (37 CFR 1.16(i))	* 42	Minus	** 46	= 0		× \$80 =		0
EN	Independent (37 CFR 1.16(h))	* 6	Minus	***10	= 0		× \$420 =		0
AMI	Application Si	ze Fee (37 C	CFR 1.16(s))						
	FIRST PRESEN	NTATION OF M	IULTIPLE DEPEN	DENT CLAIM (37 CF	R 1.16(j))				
							TOTAL ADD'L FEI	≣ .	0
		(Column	1)	(Column 2)	(Column 3)			
L		CLAIMS REMAINII AFTER AMENDME	NG I	HIGHEST NUMBER PREVIOUSLY PAID FOR	PRESENT EX	TRA	RATE (\$)	ADDITIO	ONAL FEE (\$)
ENT	Total (37 CFR 1.16(i))	*	Minus	**	=		X \$ =		
ENDM	Independent (37 CFR 1.16(h))	*	Minus	***	=		X \$ =		
1EN	Application Si	ze Fee (37 C	FR 1.16(s))						
AM	FIRST PRESEN	NTATION OF M	IULTIPLE DEPEN	DENT CLAIM (37 CF	R 1.16(j))				
							TOTAL ADD'L FEI		
** If ***	the entry in column of the "Highest Numbe f the "Highest Numb "Highest Number P	er Previously er Previously	Paid For" IN Th y Paid For" IN T	HIS SPACE is less HIS SPACE is less	than 20, enter "20" s than 3, enter "3".		LIE /DELEACHES		

This collection of information is required by 37 CFR 1.16. The information is required to obtain or retain a benefit by the public which is to file (and by the USPTO to process) an application. Confidentiality is governed by 35 U.S.C. 122 and 37 CFR 1.14. This collection is estimated to take 12 minutes to complete, including gathering, preparing, and submitting the completed application form to the USPTO. Time will vary depending upon the individual case. Any comments on the amount of time you require to complete this form and/or suggestions for reducing this burden, should be sent to the Chief Information Officer, U.S. Patent and Trademark Office, U.S. Department of Commerce, P.O. Box 1450, Alexandria, VA 22313-1450. DO NOT SEND FEES OR COMPLETED FORMS TO THIS

ADDRESS. SEND TO: Commissioner for Patents, P.O. Box 1450, Alexandria, VA 22313-1450.

If you need assistance in completing the form, call 1-800-PTO-9199 and select option 2.

UNITED STATES DEPARTMENT OF COMMERCE United States Patent and Trademark Office Address: COMMISSIONER FOR PATENTS P.O. Box 1450 Alexandria, Virginia 22313-1450 www.uspto.gov

APPLICATION NO.	FILING DATE	FIRST NAMED INVENTOR	ATTORNEY DOCKET NO.	CONFIRMATION NO.
10/917,968	N/917,968 08/12/2004 Nicholas William Anderson		IPW2-USAP191629	3609
3624 VOLPE AND K	7590 04/23/201 KOENIG. P.C.	EXAMINER		
UNITED PLAZ	ZA.	REGO, DOMINIC E		
30 SOUTH 17TH STREET PHILADELPHIA, PA 19103			ART UNIT	PAPER NUMBER
			2647	
			NOTIFICATION DATE	DELIVERY MODE
			04/23/2014	ELECTRONIC

Please find below and/or attached an Office communication concerning this application or proceeding.

The time period for reply, if any, is set in the attached communication.

Notice of the Office communication was sent electronically on above-indicated "Notification Date" to the following e-mail address(es):

eoffice@volpe-koenig.com



UNITED STATES DEPARTMENT OF COMMERCE **U.S. Patent and Trademark Office**

Address: COMMISSIONER FOR PATENTS P.O. Box 1450 Alexandria, Virginia 22313-1450

APPLICATION NO./ CONTROL NO.	FILING DATE	FIRST NAMED INVENTOR / PATENT IN REEXAMINATION	ATTORNEY DOCKET NO.	
10/917,968	12 August, 2004	ANDERSON, NICHOLAS WILLIAM		IPW2-USAP191629
				EXAMINER
VOLPE AND KOENIG, I UNITED PLAZA			DC	DMINIC E. REGO
30 SOUTH 17TH STRE PHILADELPHIA, PA 19	- ·		ART UNIT	PAPER
			2647	20140417

DATE MAILED:

Please find below and/or attached an Office communication concerning this application or proceeding.

Commissioner for Patents

A notice of abandonment was sent on 4/16/2014 has been withdraw Applicant for reconsideration.	n. After Patent Board Decision, at least 2 months should given to
	/DOMINIC E REGO/ Primary Examiner, Art Unit 2647
	,
PTO-90C (Rev.04-03)	

PTO-90C (Rev.04-03)

UNITED STATES DEPARTMENT OF COMMERCE United States Patent and Trademark Office Address: COMMISSIONER FOR PATENTS P.O. Box 1450 Alexandria, Virginia 22313-1450 www.uspto.gov

APPLICATION NO.	FILING DATE	FIRST NAMED INVENTOR	ATTORNEY DOCKET NO.	CONFIRMATION NO.
10/917,968	10/917,968 08/12/2004 Nicholas William Anderson		IPW2-USAP191629	3609
3624 VOLPE AND K	7590 04/16/201 KOENIG. P.C.	EXAMINER		
UNITED PLAZ	ZA .	REGO, DOMINIC E		
30 SOUTH 17TH STREET PHILADELPHIA, PA 19103			ART UNIT	PAPER NUMBER
			2647	
			NOTIFICATION DATE	DELIVERY MODE
			04/16/2014	ELECTRONIC

Please find below and/or attached an Office communication concerning this application or proceeding.

The time period for reply, if any, is set in the attached communication.

Notice of the Office communication was sent electronically on above-indicated "Notification Date" to the following e-mail address(es):

eoffice@volpe-koenig.com

	Application No.	Applicant(s)
Notice of Abandonment	10/917,968	ANDERSON, NICHOLAS WILLIAM
	Examiner	Art Unit
	DOMINIC E. REGO	2647
The MAILING DATE of this communication ap	pears on the cover sheet with the o	correspondence address
This application is abandoned in view of:		
Applicant's failure to timely file a proper reply to the Offical A reply was received on (with a Certificate of period for reply (including a total extension of time of the content of t	Mailing or Transmission dated	
(b) A proposed reply was received on, but it does		-
(A proper reply under 37 CFR 1.113 to a final rejection application in condition for allowance; (2) a timely file Continued Examination (RCE) in compliance with 37	ed Notice of Appeal (with appeal fee);	
(c) ☐ A reply was received on but it does not const final rejection. See 37 CFR 1.85(a) and 1.111. (See (d) ☒ No reply has been received.		empt at a proper reply, to the non-
(d) M No reply has been received.		
2. Applicant's failure to timely pay the required issue fee a from the mailing date of the Notice of Allowance (PTOL-	-85).	• •
(a) The issue fee and publication fee, if applicable, was		
(b) ☐ The submitted fee of \$ is insufficient. A balan- The issue fee required by 37 CFR 1.18 is \$		CFR 1.18(d), is \$
(c) The issue fee and publication fee, if applicable, has	not been received.	
3. Applicant's failure to timely file corrected drawings as red Allowability (PTO-37).	quired by, and within the three-month	period set in, the Notice of
(a) ☐ Proposed corrected drawings were received on after the expiration of the period for reply.	(with a Certificate of Mailing or Trai	nsmission dated), which is
(b) No corrected drawings have been received.		
4. The letter of express abandonment which is signed by the signed by th	he attorney or agent of record or other	party authorized under 37 CFR
5. The letter of express abandonment which is signed by a 1.34) upon the filing of a continuing application.	an attorney or agent (acting in a repres	sentative capacity under 37 CFR
6. The decision by the Board of Patent Appeals and Interfer of the decision has expired and there are no allowed class		se the period for seeking court review
7. 🛮 The reason(s) below:		
An Appeal Brief for this case was filed on 12/17/20 03/29/2011. Patent Board Decision"Examier Affii month after Patent Board Decision. Therefore, the	med" was made on 03/03/2014. T	
	/DOMINIC E REGO/	
	Primary Examiner, Art Un	it 2647
Petitions to revive under 37 CFR 1.137, or requests to withdraw the h	<u> </u>	81, should be promptly filed to minimize
any negative effects on patent term. U.S. Patent and Trademark Office		

PTOL-1432 (Rev. 11-13)

Part of Paper No. 20140410

Notice of Abandonment

UNITED STATES DEPARTMENT OF COMMERCE United States Patent and Trademark Office Address: COMMISSIONER FOR PATENTS P.O. Box 1450 Alexandria, Virginia 22313-1450 www.uspto.gov

APPLICATION NO.	FILING DATE	FIRST NAMED INVENTOR	ATTORNEY DOCKET NO.	CONFIRMATION NO.
10/917,968			IPW2-USAP191629	3609
3624 VOLPE AND K	7590 03/03/201. KOENIG, P.C.	EXAMINER		
UNITED PLAZ	ZA .	REGO, DOMINIC E		
30 SOUTH 17T PHILADELPH	·=		ART UNIT	PAPER NUMBER
			2647	
			NOTIFICATION DATE	DELIVERY MODE
			03/03/2014	ELECTRONIC

Please find below and/or attached an Office communication concerning this application or proceeding.

The time period for reply, if any, is set in the attached communication.

Notice of the Office communication was sent electronically on above-indicated "Notification Date" to the following e-mail address(es):

eoffice@volpe-koenig.com

UNITED STATES PATENT AND TRADEMARK OFFICE

BEFORE THE PATENT TRIAL AND APPEAL BOARD

Ex parte NICHOLAS WILLIAM ANDERSON

Appeal 2011-010366 Application 10/917,968 Technology Center 2600

Before JOSEPH L. DIXON, HUNG H. BUI, and DANIEL N. FISHMAN, *Administrative Patent Judges*.

BUI, Administrative Patent Judge.

DECISION ON APPEAL

Appellant¹ seeks our review under 35 U.S.C. § 134(a) of the Examiner's final rejections of claims 1-4, 7, 8, 15-17, 26, 28, 30-34, and 43-50. We have jurisdiction under 35 U.S.C. § 6(b).

We AFFIRM.²

¹ The Real Party in Interest is Wireless Technology Solutions LLC.

STATEMENT OF THE CASE

Appellant's Invention

Appellant's invention relates to a method and system of controlling power levels in a wireless communication system. A method includes measuring a power level of a received signal, receiving a transmit power control (TPC) command, and calculating a transmit power level based on the power level of the received signal and the TPC command. Abstract.

Claims on Appeal

Claims 1, 26, 43, 46, 49, and 50 are the independent claims on appeal. Claim 1 is representative of the Appellant's invention, as reproduced with disputed limitations emphasized below:

1. A method of power control in a radio communication system, the method comprising, at a remote transceiver:

determining a path loss for a radio channel between a base station and the remote transceiver; and

on a *shared physical channel* used to carry allocation and scheduling information from the base station to the remote transceiver, receiving an allocation of a scheduled uplink transmission resource and transmit power control (TPC) command; and

calculating at the remote transceiver, a transmit power level for transmission by the remote transceiver on the scheduled uplink transmission resource based upon the path loss and the TPC command.

² Our decision refers to Appellant's Appeal Brief filed December 17, 2010 ("App. Br."); Reply Brief filed May 31, 2011 ("Reply Br."); Examiner's Answer mailed March 29, 2011 ("Ans."); Final Office Action mailed January 8, 2010 ("Final Rej."); and the original Specification filed August 12, 2004 ("Spec.").

Evidence Considered

The prior art relied upon by the Examiner in rejecting the claims on appeal is:

Zeira	WO 00/57574	Sep. 28, 2000
Chen	US 2005/0025056 A1	Feb. 3, 2005
Van Lieshout	US 2001/0036823 A1	Nov. 1, 2001
Shiu	US 6,983,166 B2	Jan. 3, 2006
Krishnan	US 2005/0176455 A1	Aug. 11, 2005

Examiner's Rejections³

- (1) Claims 1-4, 7, 15, 26, 28, 32, 33, 43, 46, 49, and 50 stand rejected under 35 U.S.C. §103(a) as being unpatentable over Zeira, Chen, and Van Lieshout. Ans. 3-18.
- (2) Claims 8 and 34 stand rejected under 35 U.S.C. §103(a) as being unpatentable over Zeira, Chen, Van Lieshout, and Shiu. Ans. 18-19.
- (3) Claims 16, 17, 30, 31, 44, 45, 47, and 48 stand rejected under 35 U.S.C. §103(a) as being unpatentable over Zeira, Chen, Van Lieshout, Shiu, and Krishna. Ans. 19-21.

ISSUE

Based on Appellant's arguments, the issue on appeal is whether the Examiner erred in rejecting claims 1-4, 7, 15, 26, 28, 32, 33, 43, 46, 49, and 50 under 35 U.S.C. §103(a) as being unpatentable over Zeira, Chen, and Van

³ Claims 26, 28, 30-34, and 46-48 were also rejected under 35 U.S.C. § 101 and under 35 U.S.C. § 112, first paragraph. <u>See App. Br. 8</u>. However, the rejections of these claims have been withdrawn as per Ans. 21.

Lieshout. In particular, the appeal turns on whether the Examiner's combination of Zeira, Chen, and Van Lieshout discloses or suggests the limitation "on a shared physical channel used to carry allocation and scheduling information from the base station to the remote transceiver, receiving an allocation of a scheduled uplink transmission resource and transmit power control (TPC) command," as recited in independent claims 1 and 26, and similarly recited in independent claims 43, 46, 49, and 50. App. Br. 13-15.

ANALYSIS

The Examiner finds Zeira discloses a similar system power control in a radio communications and a similar method determining a path loss of a wireless radio channel between a base station and a remote transceiver, receiving a transmit power control (TPC) command, and calculating at the remote transceiver a transmit power level for transmission by the remote transceiver on the scheduled uplink transmission resource based upon the path loss and the TPC command. Ans. 4 and 21-22 (citing Zeira, p. 2, Il. 14-21; p. 4, Il. 17-18; p. 5, Il. 8; FIG. 4 and Abstract).

FIG. 4 of Zeira is reproduced below.

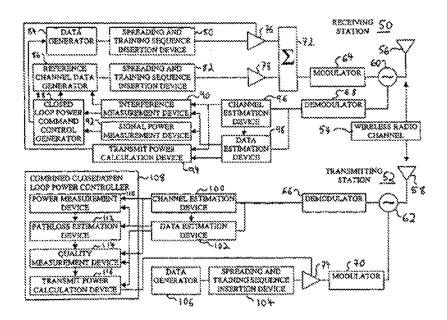


FIG. 4 of Zeira shows a receiving station 50 as Appellant's claimed "base station" and a transmitting station 52 as Appellant's claimed "remote transceiver"

The Examiner acknowledges that Zeira discloses a wireless radio channel 54, shown in FIG. 4, but does not explicitly disclose "a shared physical channel used to carry allocation and scheduling information from the base station to the remote transceiver". *Id.* at 4-5 and 22. The Examiner then finds Chen discloses using a dedicated control channel to carry allocation and scheduling information from the base station to the remote transceiver and receiving an allocation of a scheduled uplink transmission resource. *Id.* at 5 and 22 (citing Chen, ¶ [0012], [0052]-[0057]). The Examiner acknowledges that Chen does not specifically disclose "a shared physical channel". However, the Examiner finds Van Lieshout discloses explicitly a shared physical channel used to carry information. *Id.* at 6 and 23 (citing Van Lieshout, ¶ [0006]).

Based on these disclosures and their same field of endeavor, the Examiner concludes that:

[i]t would have been obvious ... to combine the methods of determining a path loss of a radio channel between a base station and the remote transceiver, receiving a transmit power control (TPC) command, and calculating at the remote transceiver a transmit power level for transmission by the remote transceiver on the scheduled uplink transmission resource based upon the path loss and the TPC command of Zeira with the receiving an allocation of a scheduled uplink transmission resource on a dedicated control channel to carry allocation and scheduling information from the base station to the remote transceiver method step of Chen in order to perform the efficient scheduling processing and to allocate radio resources efficiently in the uplink high-speed packet communications (Chen, par.12)... to combine ... with the shared physical channel used to carry information of Van Lieshout so that the mobile unit can find out the available resources that it can use from the base station.

Id. at 6.

Appellant disputes the Examiner's findings regarding Van Lieshout, and raises several arguments based on a premise that Van Lieshout does not disclose the missing feature "a shared physical channel" used to convey allocation and scheduling information. App. Br. 14. In particular, Appellant argues that Van Lieshout discloses a shared radio channel (i.e., shared physical channel, shown in FIG. 3 of Van Lieshout) to transport data between a remote device and a base station, but that shared radio channel does not convey allocation and scheduling information. *Id.* at 14-15. According to Appellant, Van Lieshout uses a non-shared downlink channel instead to convey downlink (not uplink) resources and, as a result, fails to teach sending uplink allocation and scheduling information on a shared

physical channel as recited in Appellant's independent claims 1, 26, 43, 49, and 50. *Id*.

We do not find Appellant's arguments persuasive. Contrary to Appellant's contentions, we find Van Lieshout discloses the missing feature of Zeira and Chen, as correctly found by the Examiner. Ans. 6 and 21-23. The combination of Zeira and Chen discloses all the features specified by the claims except for a "shared" physical channel. Van Lieshout discloses this missing feature, i.e., a shared radio channel used to transmit data between a remote device and a base station. Ans. 23 (citing Van Lieshout, Abstract and FIGS. 3-4). Van Lieshout alone may not suggest conveying allocation and scheduling data over a shared radio channel, but with the combination of Chen and Van Lieshout discloses conveying allocation and scheduling data over a shared radio channel.

When a claimed invention "simply arranges old elements with each performing the same function it had been known to perform' and yields no more than one would expect from such an arrangement, the combination is obvious." *KSR International Co. v. Teleflex, Inc.*, 550 U.S. 398, 417 (2007) (quoting *Sakraida v. Ag Pro, Inc.*, 425 U.S. 273, 282 (1976)). We find that the mere combining of Zeira, Chen, and Van Lieshout would have been obvious to one skilled in the art.

For the reasons set forth above, Appellant's contentions have not persuaded us of any error in the Examiner's position. Accordingly, we sustain the Examiner's obviousness rejection of independent claims 1, 26, 43, 46, 49, and 50 based on Zeira, Chen, and Van Lieshout.

Appellant presents no separate patentability arguments with respect to dependent claims 2-4, 7, 8, 15-17, 28, 30-34, 44-45, and 47-48. For the

Appeal 2011-010366 Application 10/917,968

same reasons discussed, we also sustain the Examiner's obviousness rejection of claims 2-4, 7, 8, 15-17, 28, 30-34, 44-45, and 47-48.

CONCLUSION

On the record before us and arguments presented by Appellant, we conclude that the Examiner has not erred in rejecting claims 1-4, 7, 8, 15-17, 26, 28, 30-34, and 43-50 under 35 U.S.C. § 103(a).

DECISION

As such, we AFFIRM the Examiner's final rejection of claims 1-4, 7, 8, 15-17, 26, 28, 30-34, and 43-50.

No time period for taking any subsequent action in connection with this appeal may be extended under 37 C.F.R. § 1.136(a) (1) (iv).

AFFIRMED

sld

IN THE UNITED STATES PATENT AND TRADEMARK OFFICE

In the **PATENT APPLICATION** of:

Nicholas W. Anderson

Application No.: 10/917,968

Confirmation No.: 3609

Filed: August 12, 2004

For: POWER CONTROL IN A WIRELESS

COMMUNICATION SYSTEM

Group: 2647

Examiner: Dominic E. Rego

Our File: IPW2-USAP191629

Date: June 3, 2013

COMMUNICATION RE APPEAL BOARD DECISION

Commissioner for Patents P.O. Box 1450 Alexandria, VA 22313-1450

Applicant respectfully requests notification of the status of the above-identified application. More than twenty-one months have passed since the Advisory Action was received and applicant has not received any substantive action. Applicant respectfully requests a timeline for an Appeal Board decision.

Respectfully submitted,

Nicholas W. Anderson

By /Harry Vartanian/
Harry Vartanian
Registration No. 56787
(215) 568-6400

Volpe and Koenig, P.C. United Plaza 30 South 17th Street Philadelphia, PA 19103-4009

HV/eam

Electronic Ac	knowledgement Receipt
EFS ID:	15933420
Application Number:	10917968
International Application Number:	
Confirmation Number:	3609
Title of Invention:	Power control in a wireless communication system
First Named Inventor/Applicant Name:	Nicholas William Anderson
Customer Number:	3624
Filer:	Harry Vartanian/Elizabeth McGinty
Filer Authorized By:	Harry Vartanian
Attorney Docket Number:	IPW2-USAP191629
Receipt Date:	03-JUN-2013
Filing Date:	12-AUG-2004
Time Stamp:	16:32:03
Application Type:	Utility under 35 USC 111(a)

Payment information:

Submitted with Payment no

File Listing:

	Document Description	File Name	Message Digest	Part /.zip	Pages (if appl.)
1	Miscellaneous Incoming Letter	IPW2- USAP191629_StatusRequest. PDF	52715 5a9814108b21b4dcc3a2540ccfe836fcb6c1 f78b	no	1

Warnings:

Information:

This Acknowledgement Receipt evidences receipt on the noted date by the USPTO of the indicated documents, characterized by the applicant, and including page counts, where applicable. It serves as evidence of receipt similar to a Post Card, as described in MPEP 503.

New Applications Under 35 U.S.C. 111

If a new application is being filed and the application includes the necessary components for a filing date (see 37 CFR 1.53(b)-(d) and MPEP 506), a Filing Receipt (37 CFR 1.54) will be issued in due course and the date shown on this Acknowledgement Receipt will establish the filing date of the application.

National Stage of an International Application under 35 U.S.C. 371

If a timely submission to enter the national stage of an international application is compliant with the conditions of 35 U.S.C. 371 and other applicable requirements a Form PCT/DO/EO/903 indicating acceptance of the application as a national stage submission under 35 U.S.C. 371 will be issued in addition to the Filing Receipt, in due course.

New International Application Filed with the USPTO as a Receiving Office

If a new international application is being filed and the international application includes the necessary components for an international filing date (see PCT Article 11 and MPEP 1810), a Notification of the International Application Number and of the International Filing Date (Form PCT/RO/105) will be issued in due course, subject to prescriptions concerning national security, and the date shown on this Acknowledgement Receipt will establish the international filing date of the application.



UNITED STATES PATENT AND TRADEMARK OFFICE

UNITED STATES DEPARTMENT OF COMMERCE United States Patent and Trademark Office Address: COMMISSIONER FOR PATENTS PO. Box 1450 Alexandria, Viiginia 22313-1450 www.uspto.gov

APPLICATION NUMBER FILING OR 371(C) DATE FIRST NAMED APPLICANT ATTY. DOCKET NO./TITLE

10/917,968 08/12/2004 Nicholas William Anderson

9010-96606-US

3624 VOLPE AND KOENIG, P.C. UNITED PLAZA 30 SOUTH 17TH STREET PHILADELPHIA, PA 19103 CONFIRMATION NO. 3609
POA ACCEPTANCE LETTER



Date Mailed: 07/23/2012

NOTICE OF ACCEPTANCE OF POWER OF ATTORNEY

This is in response to the Power of Attorney filed 07/14/2012.

The Power of Attorney in this application is accepted. Correspondence in this application will be mailed to the above address as provided by 37 CFR 1.33.

/tnnguyen/				
000	 	 	 	

Office of Data Management, Application Assistance Unit (571) 272-4000, or (571) 272-4200, or 1-888-786-0101



UNITED STATES PATENT AND TRADEMARK OFFICE

UNITED STATES DEPARTMENT OF COMMERCE UNITED STATES DEPARTMENT OF COMMI United States Patent and Trademark Office Address: COMMISSIONER FOR PATENTS PO. Box 1450 Alexandria, Virginia 22313-1450 www.uspto.gov

APPLICATION NUMBER FILING OR 371(C) DATE FIRST NAMED APPLICANT ATTY. DOCKET NO./TITLE 10/917,968 08/12/2004 Nicholas William Anderson 9010-96606-US

22242 FITCH EVEN TABIN & FLANNERY, LLP 120 SOUTH LASALLE STREET **SUITE 1600** CHICAGO, IL 60603-3406

CONFIRMATION NO. 3609 POWER OF ATTORNEY NOTICE



Date Mailed: 07/23/2012

NOTICE REGARDING CHANGE OF POWER OF ATTORNEY

This is in response to the Power of Attorney filed 07/14/2012.

 The Power of Attorney to you in this application has been revoked by the assignee who has intervened as provided by 37 CFR 3.71. Future correspondence will be mailed to the new address of record(37 CFR 1.33).

/tnnguyen/		
Office of Data Management, Application Assistance Unit (571)) 272-4000, or (571) 272-4200, or 1-888-786-010)1

POWER OF ATTORNEY TO PROSECUTE APPLICATIONS BEFORE THE USPTO

Lhereby revo	ike all previous powers of at (b).	tomey given	in the application	identified in	the attached st	atement under
I hereby app	******************************	***************************************		******************	***************************************	
OR	oners associated with the Cus ner(s) named below (if more tha		30		customer numbe	r must be used):
	Name	Registration Number		Name		Registration Number
any and all paten	gent(s) to represent the undersign t applications assigned <u>only</u> to the orm in accordance with 37 CFR 3.7	undersigned acc	nited States Petent ar rording to the USPTO	od Trademark (assignment rec	Office (USPTO) in c cords or assignmen	onnection with i documents
X The a	e the correspondence address ddress associaled with Custom		ion identified in the	attached state	ament under 37 C	FR 3.73(b) to:
OR Firm or Individual	Name					
Address		***************************************				
City		State		Zip		
Country		Telephon	8	Email	***************************************	
Intellectual 7251 W. Li Suite 300	ne and Address: Ventures Holding 81 LL0 ake Mead Bivd. , NV 89128					
filed in each ap the practitions	form, together with a stateme oplication in which this form i rs appointed in this form if th lify the application in which t	s used. The s e appointed p	itatement under 37 ractitioner is autho	CFR 3.73(b) orized to act	may be complete	ted by one of
	The individual whose/signature		f Assignee of Rece died below is authoriz		half of the assigned	
Signature	Mrs III			Date 24	May 2012	
Name	Jøremý Sanders			Telephone		
Title	Authorized Person for In	tellectual V	antures Holding	81 LLC	***************************************	

This collection of Information is required by 37 CFR 131, 1.32 and 1.33. The information is required to obtain or retain a benefit by the public which is to file (and by the USPTO to process) an application. Confidentiality is governed by 35 U.S.C. 122 and 37 CFR 1.11 and 1.14. This collection is estimated to take 3 minutes to complete, including gethering, preparing, and submitting the completed application form to the USPTO. Time will vary depending upon the individual case. Any comments on the amount of time you require to complete this form and/or suggestions for reducing this burden, should be sent to the Chief Information Officer, U.S. Patent and Trademark Office, U.S. Ospaniment of Commence, P.O. Box 1450, Alexandria, VA 22313-1450, DO NOT SEND FEES OR COMPLETED FORMS TO THIS ADDRESS. SEND TO: Commissioner for Patents, P.O. Box 1450, Alexandria, VA 22313-1450.

If you need assistance in completing the form, call 1-800-PTO-9199 and select option 2.

DECLARATION REGARDING AUTHORITY TO SIGN ON BEHALF OF A LEGAL ENTITY (37 C.F.R. 3.73(b)(2)(i))

, Jeremy Sanders (whose title is supplied below), hereby declare that I am authorized to sign or	7
pehajf, of Intellectival Ventures Holding 81 LLC.	
Chy. Dr	
Peremy/Sanders, Authorized Person for Intellectual Ventures Holding 81 LLC	
<u>24 may 2012</u>	
date]	

STATEMENT UNDER	R 37 CFR 3.73(b)
Applicant/Patent Owner: Intellectual Ventures Holding 81 LLC	
Application No./Patent No.: 10/917,968	Filed/Issue Date: August 12, 2004
Titled: POWER CONTROL IN A WIRELESS COMMUNICATION	ON SYSTEM
INTELLECTUAL VENTURES HOLDING 81 LLC , a LIMITE	D LIABILITY COMPANY
(Name of Assignee) (Type of	Assignee, e.g., corporation, partnership, university, government agency, etc.
states that it is:	
1. X the assignee of the entire right, title, and interest in;	
2. an assignee of less than the entire right, title, and interest i (The extent (by percentage) of its ownership interest is	
3. the assignee of an undivided interest in the entirety of (a co	omplete assignment from one of the joint inventors was made)
the patent application/patent identified above, by virtue of either:	
the United States Patent and Trademark Office at Reel	on/patent identified above. The assignment was recorded in, Frame, or for which a
copy therefore is attached. OR	
B. X A chain of title from the inventor(s), of the patent application	n/patent identified above, to the current assignee as follows:
1. From: NICHOLAS WILLIAM ANDERSON	To: IPWIRELESS, INC.
The document was recorded in the United States	
Reel <u>015474</u> , Frame <u>0248</u>	or for which a copy thereof is attached.
2. From: IPWIRELESS, INC.	To: NORTHROP GRUMMAN INFORMATION TEC
The document was recorded in the United States	
Reel <u>022102</u> , Frame <u>0891</u>	or for which a copy thereof is attached.
3. From: NORTHROP GRUMMAN INFORMATION	TEC To: IPWIRELESS, INC.
The document was recorded in the United States	s Patent and Trademark Office at
Reel <u>024006</u> , Frame <u>0144</u>	, or for which a copy thereof is attached.
Additional documents in the chain of title are listed on a se	upplemental sheet(s).
As required by 37 CFR 3.73(b)(1)(i), the documentary evidence or concurrently is being, submitted for recordation pursuant to 3	e of the chain of title from the original owner to the assignee was, 37 CFR 3.11.
[NOTE: A separate copy (i.e., a true copy of the original assign accordance with 37 CFR Part 3, to record the assignment in the	nment document(s)) must be submitted to Assignment Division in a records of the USPTO. <u>See</u> MPEP 302.08]
The undersigned (whose title is supplied below) is authorized to act or	n behalf of the assignee.
/Jeremy Sanders/	May 24, 2012
Signature	Date
Jeremy Sanders	Authorized Person IVH81LLC
Drinted or Typed Neme	

This collection of information is required by 37 CFR 3.73(b). The information is required to obtain or retain a benefit by the public which is to file (and by the USPTO to process) an application. Confidentiality is governed by 35 U.S.C. 122 and 37 CFR 1.11 and 1.14. This collection is estimated to take 12 minutes to complete, including gathering, preparing, and submitting the completed application form to the USPTO. Time will vary depending upon the individual case. Any comments on the amount of time you require to complete this form and/or suggestions for reducing this burden, should be sent to the Chief Information Officer, U.S. Patent and Trademark Office, U.S. Department of Commerce, P.O. Box 1450, Alexandria, VA 22313-1450. DO NOT SEND FEES OR COMPLETED FORMS TO THIS ADDRESS. SEND TO: Commissioner for Patents, P.O. Box 1450, Alexandria, VA 22313-1450.

Privacy Act Statement

The **Privacy Act of 1974 (P.L. 93-579)** requires that you be given certain information in connection with your submission of the attached form related to a patent application or patent. Accordingly, pursuant to the requirements of the Act, please be advised that: (1) the general authority for the collection of this information is 35 U.S.C. 2(b)(2); (2) furnishing of the information solicited is voluntary; and (3) the principal purpose for which the information is used by the U.S. Patent and Trademark Office is to process and/or examine your submission related to a patent application or patent. If you do not furnish the requested information, the U.S. Patent and Trademark Office may not be able to process and/or examine your submission, which may result in termination of proceedings or abandonment of the application or expiration of the patent.

The information provided by you in this form will be subject to the following routine uses:

- 1. The information on this form will be treated confidentially to the extent allowed under the Freedom of Information Act (5 U.S.C. 552) and the Privacy Act (5 U.S.C 552a). Records from this system of records may be disclosed to the Department of Justice to determine whether disclosure of these records is required by the Freedom of Information Act.
- 2. A record from this system of records may be disclosed, as a routine use, in the course of presenting evidence to a court, magistrate, or administrative tribunal, including disclosures to opposing counsel in the course of settlement negotiations.
- A record in this system of records may be disclosed, as a routine use, to a Member of Congress submitting a request involving an individual, to whom the record pertains, when the individual has requested assistance from the Member with respect to the subject matter of the record
- 4. A record in this system of records may be disclosed, as a routine use, to a contractor of the Agency having need for the information in order to perform a contract. Recipients of information shall be required to comply with the requirements of the Privacy Act of 1974, as amended, pursuant to 5 U.S.C. 552a(m).
- 5. A record related to an International Application filed under the Patent Cooperation Treaty in this system of records may be disclosed, as a routine use, to the International Bureau of the World Intellectual Property Organization, pursuant to the Patent Cooperation Treaty.
- 6. A record in this system of records may be disclosed, as a routine use, to another federal agency for purposes of National Security review (35 U.S.C. 181) and for review pursuant to the Atomic Energy Act (42 U.S.C. 218(c)).
- 7. A record from this system of records may be disclosed, as a routine use, to the Administrator, General Services, or his/her designee, during an inspection of records conducted by GSA as part of that agency's responsibility to recommend improvements in records management practices and programs, under authority of 44 U.S.C. 2904 and 2906. Such disclosure shall be made in accordance with the GSA regulations governing inspection of records for this purpose, and any other relevant (i.e., GSA or Commerce) directive. Such disclosure shall not be used to make determinations about individuals.
- 8. A record from this system of records may be disclosed, as a routine use, to the public after either publication of the application pursuant to 35 U.S.C. 122(b) or issuance of a patent pursuant to 35 U.S.C. 151. Further, a record may be disclosed, subject to the limitations of 37 CFR 1.14, as a routine use, to the public if the record was filed in an application which became abandoned or in which the proceedings were terminated and which application is referenced by either a published application, an application open to public inspection or an issued patent.
- 9. A record from this system of records may be disclosed, as a routine use, to a Federal, State, or local law enforcement agency, if the USPTO becomes aware of a violation or potential violation of law or regulation.

STATEMENT UNDER 37 CFR 3.73(b) CONTINUED

Applicant/Patent Owner: Intellectual Ventures Holding 81 LLC

Application No./Patent No.: 10/917,968

Filed/Issue Date: August 12, 2004

Titled: POWER CONTROL IN A WIRELESS COMMUNICATION SYSTEM

4. From: IP WIRELESS, INC. To: WIRELESS TECHNOLOGY SOLUTIONS LLC

The document was recorded in the United States Patent and Trademark Office at

Reel <u>024305</u> , Frame <u>0492</u>

5. From: WIRELESS To: IPWIRELESS, INC.

TECHNOLOGY SOLUTIONS LLC

The document was recorded in the United States Patent and Trademark Office at

Reel 027910 , Frame <u>0649</u>

6. To: INTELLECTUAL VENTURES HOLDING 81 LLC From: <u>IPWIRELESS, INC.</u>

The document was recorded in the United States Patent and Trademark Office at

Reel 028175 , Frame <u>0237</u>

Electronic Acknowledgement Receipt EFS ID: 13251267 Application Number: 10917968 International Application Number: 3609 Title of Invention: Power control in a wireless communication system First Named Inventor/Applicant Name: Nicholas William Anderson Customer Number: 22242 Filer: Harry Vartanian			
EFS ID:	13251267		
Application Number:	10917968		
International Application Number:			
Confirmation Number:	3609		
Title of Invention:	Power control in a wireless communication system		
First Named Inventor/Applicant Name:	Nicholas William Anderson		
Customer Number:	22242		
Filer:	Harry Vartanian		
Filer Authorized By:			
Attorney Docket Number:	9010-96606-US		
Receipt Date:	14-JUL-2012		
Filing Date:	12-AUG-2004		
Time Stamp:	11:00:23		
Application Type:	Utility under 35 USC 111(a)		

Payment information:

Submitted with Payment no

File Listing:

1 Power of Attorney IPW2_USAP191629_POA.PDF 911781 no 1	Document Number	Document Description	File Name	File Size(Bytes)/ Message Digest	Multi Part /.zip	Pages (if appl.)
69cff9b09771e28471c033f443d31dfef1f4d	1	Power of Attorney	IPW2_USAP191629_POA_PDE	911781	no	1
	'	rower of Attorney				'

Warnings:

Information:

2	Assignee showing of ownership per 37	IPW2_USAP191629_3_73b_Aut	208010	no	1			
2	CFR 3.73(b).	horization.PDF	fc97659ff2f6d1a5020cec38c4160d94c6cfec 36		'			
Warnings:								
Information:								
3	Assignee showing of ownership per 37	561873	no	2				
	CFR 3.73(b).	tement.PDF	f6085eca706753395079c4196cb86cbf69bc 2108	110	_			
Warnings:								
Information	!							
4	Assignee showing of ownership per 37			no	1			
	CFR 3.73(b).	ntinued.PDF	c63adf4824ce141c3ce44c24db8f41dfc0df1 19f					
Warnings:								
Information								
		Total Files Size (in bytes)	17	46738				

This Acknowledgement Receipt evidences receipt on the noted date by the USPTO of the indicated documents, characterized by the applicant, and including page counts, where applicable. It serves as evidence of receipt similar to a Post Card, as described in MPEP 503.

New Applications Under 35 U.S.C. 111

If a new application is being filed and the application includes the necessary components for a filing date (see 37 CFR 1.53(b)-(d) and MPEP 506), a Filing Receipt (37 CFR 1.54) will be issued in due course and the date shown on this Acknowledgement Receipt will establish the filing date of the application.

National Stage of an International Application under 35 U.S.C. 371

If a timely submission to enter the national stage of an international application is compliant with the conditions of 35 U.S.C. 371 and other applicable requirements a Form PCT/DO/EO/903 indicating acceptance of the application as a national stage submission under 35 U.S.C. 371 will be issued in addition to the Filing Receipt, in due course.

New International Application Filed with the USPTO as a Receiving Office

If a new international application is being filed and the international application includes the necessary components for an international filing date (see PCT Article 11 and MPEP 1810), a Notification of the International Application Number and of the International Filing Date (Form PCT/RO/105) will be issued in due course, subject to prescriptions concerning national security, and the date shown on this Acknowledgement Receipt will establish the international filing date of the application.

PTO/SB/08a (01-10)
Approved for use through 07/31/2012. OMB 0651-0031
U.S. Patent and Trademark Office; U.S. DEPARTMENT OF COMMERCE

Under the Paperwork Reduction Act of 1995, no persons are required to respond to a collection of information unless it contains a valid OMB control number.

INFORMATION DISCLOSURE STATEMENT BY APPLICANT (Not for submission under 37 CFR 1.99) Application Number 10917968 Filing Date 2004-08-12 First Named Inventor Nicholas William Anderson Art Unit 2618 Examiner Name Dominic E. Rego Attorney Docket Number IPW2-USAP191629

					U.S.F	PATENTS			Remove	
Examiner Initial*	Cite No	Patent Number	Kind Code ¹	Issue Da	ıte	Name of Pate of cited Docu	entee or Applicant ment	Relev	s,Columns,Lines where vant Passages or Relev es Appear	
	1	7277721		2007-10-0	02	Okumura et al.		Corres	sponds to WO 03/010903	
If you wisl	h to ac	_	nt citatio	ı n informat	tion pl	ease click the	Add button.		Add	
			U.S.P	ATENT A	PPLIC	CATION PUBI	LICATIONS		Remove	
Examiner Initial*	Cite N	No Publication Number	Kind Code ¹	Publication Date	on	Name of Pate of cited Docu	entee or Applicant ment	Relev	s,Columns,Lines where vant Passages or Relev es Appear	
	1									
If you wisl	h to ac	Id additional U.S. Publ	ished Ap	plication o	citation	n information p	please click the Add	d butto	n. Add	
				FOREIGN	N PAT	ENT DOCUM	ENTS		Remove	
Examiner Initial*	Cite No	Foreign Document Number ³	Country Code ²	, ,	Kind Code4	Publication Date	Name of Patented Applicant of cited Document		Pages,Columns,Lines where Relevant Passages or Relevant Figures Appear	T5
	1	2004-040187	JP			2004-02-05	Kazuyuki et al.		English abstract provided	×
	2	2003010903	wo			2003-02-06	Okumura et al.			
If you wisl	h to ac	ld additional Foreign F	⊥ Patent Do	cument ci	itation	information pl	ease click the Add	buttor	Add	
		_				RATURE DO			Remove	

INFORMATION DISCLOSURE STATEMENT BY APPLICANT

(Not for submission under 37 CFR 1.99)

Application Number		10917968		
Filing Date		2004-08-12		
First Named Inventor	Nicholas William Anderson			
Art Unit		2618		
Examiner Name	Dominic E. Rego			
Attorney Docket Number		IPW2-USAP191629		

Examiner Initials*	Cite No	Include name of the author (in CAPITAL LETTERS), title of the article (when appropriate), title of the item (book, magazine, journal, serial, symposium, catalog, etc), date, pages(s), volume-issue number(s), publisher, city and/or country where published.						
	1		Action for Japanese Application No. 2007-525302, issued March 13, 2012 (A copy of the office action and its h machine translation have been provided)					
	2		IRD GENERATION PARTNERSHIP PROJECT, Technical Specification Group Radio Access Network; Feasibility Indy on Uplink Enhancements for UTRA TDD; (Release 6); 3GPP TR 25.804 V6.0.0 (2005-03)					
If you wish to add additional non-patent literature document citation information please click the Add button Add								
			EXAMINER SIGNATURE					
Examiner Signature Date Considered								
*EXAMINER: Initial if reference considered, whether or not citation is in conformance with MPEP 609. Draw line through a citation if not in conformance and not considered. Include copy of this form with next communication to applicant.								
¹ See Kind Codes of USPTO Patent Documents at www.uspto.gov or MPEP 901.04. ² Enter office that issued the document, by the two-letter code (WIPO Standard ST.3). ³ For Japanese patent documents, the indication of the year of the reign of the Emperor must precede the serial number of the patent document. ⁴ Kind of document by the appropriate symbols as indicated on the document under WIPO Standard ST.16 if possible. ⁵ Applicant is to place a check mark here if English language translation is attached.								

INFORMATION DISCLOSURE STATEMENT BY APPLICANT

(Not for submission under 37 CFR 1.99)

Application Number		10917968		
Filing Date		2004-08-12		
First Named Inventor	Nicho	las William Anderson		
Art Unit		2618		
Examiner Name	Dominic E. Rego			
Attorney Docket Number		IPW2-USAP191629		

each item o	.97 and 1.98 to make the appro					
	of information contained in the					
		oreign application not more than thre	s first cited in any communication e months prior to the filing of the			
n patent of making reas ndividual de	fice in a counterpart foreign a sonable inquiry, no item of info esignated in 37 CFR 1.56(c)	pplication, and, to the knowledge of to property of the proper	he person signing the certification disclosure statement was known to			
ittached cer	tification statement.					
ee set forth	in 37 CFR 1.17 (p) has been s	ubmitted herewith.				
tification sta	tement is not submitted herew	ith.				
e of the appeared	plicant or representative is req		.18. Please see CFR 1.4(d) for the			
ignature /Harry Vartanian/ Date (YYYY-MM-DD) 2012-06-13						
t	Harry Vartanian	Registration Number	56,787			
ור היו בי	n patent of making real adividual denent. See 3 attached ceres est forth defication states of the appropriate of the appropriat	n patent office in a counterpart foreign a making reasonable inquiry, no item of infondividual designated in 37 CFR 1.56(c) innent. See 37 CFR 1.97(e)(2). Ittached certification statement. See set forth in 37 CFR 1.17 (p) has been suffication statement is not submitted herewarder of the applicant or representative is requestignature. Harry Vartanian/	n patent office in a counterpart foreign application, and, to the knowledge of the making reasonable inquiry, no item of information contained in the information of individual designated in 37 CFR 1.56(c) more than three months prior to the ment. See 37 CFR 1.97(e)(2). Ittached certification statement. See set forth in 37 CFR 1.17 (p) has been submitted herewith. SIGNATURE The of the applicant or representative is required in accordance with CFR 1.33, 10 assignature. Marry Vartanian/ Date (YYYY-MM-DD)	ttached certification statement. ee set forth in 37 CFR 1.17 (p) has been submitted herewith. ification statement is not submitted herewith. SIGNATURE ee of the applicant or representative is required in accordance with CFR 1.33, 10.18. Please see CFR 1.4(d) for the signature. Harry Vartanian/ Date (YYYY-MM-DD) 2012-06-13		

1.14. This collection is estimated to take 1 hour to complete, including gathering, preparing and submitting the completed application form to the USPTO. Time will vary depending upon the individual case. Any comments on the amount of time you require to complete this form and/or suggestions for reducing this burden, should be sent to the Chief Information Officer, U.S. Patent and Trademark Office, U.S. Department of Commerce, P.O. Box 1450, Alexandria, VA 22313-1450. DO NOT SEND FEES OR COMPLETED FORMS TO THIS ADDRESS. **SEND TO: Commissioner for Patents, P.O. Box 1450, Alexandria**,

VA 22313-1450.

Privacy Act Statement

The Privacy Act of 1974 (P.L. 93-579) requires that you be given certain information in connection with your submission of the attached form related to a patent application or patent. Accordingly, pursuant to the requirements of the Act, please be advised that: (1) the general authority for the collection of this information is 35 U.S.C. 2(b)(2); (2) furnishing of the information solicited is voluntary; and (3) the principal purpose for which the information is used by the U.S. Patent and Trademark Office is to process and/or examine your submission related to a patent application or patent. If you do not furnish the requested information, the U.S. Patent and Trademark Office may not be able to process and/or examine your submission, which may result in termination of proceedings or abandonment of the application or expiration of the patent.

The information provided by you in this form will be subject to the following routine uses:

- 1. The information on this form will be treated confidentially to the extent allowed under the Freedom of Information Act (5 U.S.C. 552) and the Privacy Act (5 U.S.C. 552a). Records from this system of records may be disclosed to the Department of Justice to determine whether the Freedom of Information Act requires disclosure of these record s.
- 2. A record from this system of records may be disclosed, as a routine use, in the course of presenting evidence to a court, magistrate, or administrative tribunal, including disclosures to opposing counsel in the course of settlement negotiations.
- 3. A record in this system of records may be disclosed, as a routine use, to a Member of Congress submitting a request involving an individual, to whom the record pertains, when the individual has requested assistance from the Member with respect to the subject matter of the record.
- 4. A record in this system of records may be disclosed, as a routine use, to a contractor of the Agency having need for the information in order to perform a contract. Recipients of information shall be required to comply with the requirements of the Privacy Act of 1974, as amended, pursuant to 5 U.S.C. 552a(m).
- 5. A record related to an International Application filed under the Patent Cooperation Treaty in this system of records may be disclosed, as a routine use, to the International Bureau of the World Intellectual Property Organization, pursuant to the Patent Cooperation Treaty.
- 6. A record in this system of records may be disclosed, as a routine use, to another federal agency for purposes of National Security review (35 U.S.C. 181) and for review pursuant to the Atomic Energy Act (42 U.S.C. 218(c)).
- 7. A record from this system of records may be disclosed, as a routine use, to the Administrator, General Services, or his/her designee, during an inspection of records conducted by GSA as part of that agency's responsibility to recommend improvements in records management practices and programs, under authority of 44 U.S.C. 2904 and 2906. Such disclosure shall be made in accordance with the GSA regulations governing inspection of records for this purpose, and any other relevant (i.e., GSA or Commerce) directive. Such disclosure shall not be used to make determinations about individuals.
- 8. A record from this system of records may be disclosed, as a routine use, to the public after either publication of the application pursuant to 35 U.S.C. 122(b) or issuance of a patent pursuant to 35 U.S.C. 151. Further, a record may be disclosed, subject to the limitations of 37 CFR 1.14, as a routine use, to the public if the record was filed in an application which became abandoned or in which the proceedings were terminated and which application is referenced by either a published application, an application open to public inspections or an issued patent.
- 9. A record from this system of records may be disclosed, as a routine use, to a Federal, State, or local law enforcement agency, if the USPTO becomes aware of a violation or potential violation of law or regulation.

Electronic Patent Application Fee Transmittal						
Application Number:	10	10917968				
Filing Date:	12-Aug-2004					
Title of Invention:	Power control in a wireless communication system					
First Named Inventor/Applicant Name:	Nicholas William Anderson					
Filer:	Ha	rry Vartanian				
Attorney Docket Number:	90	10-96606-US				
Filed as Large Entity						
Utility under 35 USC 111(a) Filing Fees						
Description		Fee Code	Quantity	Amount	Sub-Total in USD(\$)	
Basic Filing:						
Pages:						
Claims:						
Miscellaneous-Filing:						
Petition:	Petition:					
Patent-Appeals-and-Interference:						
Post-Allowance-and-Post-Issuance:						
Extension-of-Time:						

Description	Fee Code	Quantity	Amount	Sub-Total in USD(\$)
Miscellaneous:				
Submission- Information Disclosure Stmt	1806	1	180	180
	Tot	al in USD	(\$)	180

Electronic Acknowledgement Receipt				
EFS ID:	13002092			
Application Number:	10917968			
International Application Number:				
Confirmation Number:	3609			
Title of Invention:	Power control in a wireless communication system			
First Named Inventor/Applicant Name:	Nicholas William Anderson			
Customer Number:	22242			
Filer:	Harry Vartanian			
Filer Authorized By:				
Attorney Docket Number:	9010-96606-US			
Receipt Date:	13-JUN-2012			
Filing Date:	12-AUG-2004			
Time Stamp:	13:22:34			
Application Type:	Utility under 35 USC 111(a)			

Payment information:

Submitted with Payment	yes
Payment Type	Credit Card
Payment was successfully received in RAM	\$180
RAM confirmation Number	11001
Deposit Account	220493
Authorized User	VARTANIAN,HARRY

The Director of the USPTO is hereby authorized to charge indicated fees and credit any overpayment as follows:

Charge any Additional Fees required under 37 C.F.R. Section 1.16 (National application filing, search, and examination fees)

Charge any Additional Fees required under 37 C.F.R. Section 1.17 (Patent application and reexamination processing fees)

Charge any Additional Fees required under 37 C.F.R. Section 1.19 (Document supply fees)

Charge any Additional Fees required under 37 C.F.R. Section 1.20 (Post Issuance fees)

Charge any Additional Fees required under 37 C.F.R. Section 1.21 (Miscellaneous fees and charges)

File Listing:

Document Number	Document Description	File Name	File Size(Bytes)/ Message Digest	Multi Part /.zip	Pages (if appl.)
1	Non Patent Literature	25804_V600.pdf	653415	no	56
Warnings:			1fc252b2d1746c8446c0ff7aa39f2f6a30252 02a		
Information:					
2	Non Patent Literature	Japanese_Office_Action.pdf	317737	no	3
			198cb9e502677945c33512a6c82c78386c5 59f24		
Warnings:					
Information:					
3	Foreign Reference	JP2004040187.pdf	2836738	no	22
			cabb44eb4fb113015737d50275e8a9b086c 2f91a		
Warnings:					
Information:				-	
4	Foreign Reference	WO03010903.PDF	11267785	no	119
			846e5c0c17705da32125c9788db9945634f e2d8a		
Warnings:					
Information:					
5	Foreign Reference	Machine_Translation_JP_2007_ 525302.PDF	47501	no	4
		323302.PDF	b21cffa02e2f248b03b7dd2a3a2c769fc456 6ab9		
Warnings:					
Information:					
6	Information Disclosure Statement (IDS)	20120613_IPW2_USAP191629_	782962	no	4
-	Form (SB08)	SB08_IDS5.PDF	42fd2bc54f413ac00274fd0a4bdde5f1e6c6 56b0		·
Warnings:					
Information:					
7	Fee Worksheet (SB06)	fee-info.pdf	29799	no	2
		(3333) Tee mo.pui			
Warnings:					
Information:			1		
		Total Files Size (in bytes)	159	935937	

This Acknowledgement Receipt evidences receipt on the noted date by the USPTO of the indicated documents, characterized by the applicant, and including page counts, where applicable. It serves as evidence of receipt similar to a Post Card, as described in MPEP 503.

New Applications Under 35 U.S.C. 111

If a new application is being filed and the application includes the necessary components for a filing date (see 37 CFR 1.53(b)-(d) and MPEP 506), a Filing Receipt (37 CFR 1.54) will be issued in due course and the date shown on this Acknowledgement Receipt will establish the filing date of the application.

National Stage of an International Application under 35 U.S.C. 371

If a timely submission to enter the national stage of an international application is compliant with the conditions of 35 U.S.C. 371 and other applicable requirements a Form PCT/DO/EO/903 indicating acceptance of the application as a national stage submission under 35 U.S.C. 371 will be issued in addition to the Filing Receipt, in due course.

New International Application Filed with the USPTO as a Receiving Office

If a new international application is being filed and the international application includes the necessary components for an international filing date (see PCT Article 11 and MPEP 1810), a Notification of the International Application Number and of the International Filing Date (Form PCT/RO/105) will be issued in due course, subject to prescriptions concerning national security, and the date shown on this Acknowledgement Receipt will establish the international filing date of the application.

PATENT ABSTRACTS OF JAPAN

(11)Publication number: 2004-040187(43)Date of publication of application: 05.02.2004

(51)Int.Cl. H04B 7/26

H04J 13/00 H04Q 7/22 H04Q 7/36

(21)Application number: 2002-190554 (71)Applicant: MATSUSHITA ELECTRIC IND CO

LTD

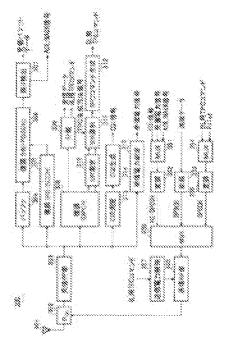
(22)Date of filing: 28.06.2002 (72)Inventor: MIYA KAZUYUKI

ARIMA KENSHIN KANEMOTO HIDEKI

(54) TRANSMISSION POWER CONTROL METHOD, SIGNALING METHOD, COMMUNICATION TERMINAL. AND BASE STATION APPARATUS

(57) Abstract:

PROBLEM TO BE SOLVED: To improve a system throughput by properly controlling transmission power of an A-DPCH in a radio communication system performing HSDPA services. SOLUTION: An SIR measurement section 310 measures a received SIR of a downlink channel for each base station apparatus to be connected. An SIR selection section 311 receives a TPC generating method signal demodulated by a demodulation section 308 and demultiplexed from a data by a demultiplexer section 309, and outputs the composite value of the received SIR to a TPC command generating section 312 when the TPC generating method signal indicates a TPC command generating method of a composite value reference. The SIR selection section 311 outputs, on the other hand, only the received SIR of a signal transmitted from a primary base station apparatus to the TPC command generating section 312 when the TPC generating method signal indicates a TPC command generating method of a primary reference. The TPC command generating section 312 generates a TPC command for DL on the basis of the



magnitude relation between the received SIR outputted from the SIR selection section 311 and the target SIR.

(19) **日本国特許庁(JP)**

(12) 公 開 特 許 公 報(A)

(11)特許出願公開番号

特開2004-40187 (P2004-40187A)

(43) 公開日 平成16年2月5日 (2004.2.5)

(51) Int.C1. ⁷		F 1			テーマコード(参考)
H 0 4B	7/26	HO4B	7/26	102	5KO22
H 0 4J	13/00	HO4B	7/26	1 O 4 A	5KO67
H04Q	7/22	HO4B	7/26	108B	
H 0 4Q	7/36	HO4 J	13/00	A	

審査請求 未請求 請求項の数 11 OL (全 21 頁)

		普直請水	不請水 請水頃の数 II UL (主 21 貝)
(21) 出願番号 (22) 出願日	特願2002-190554 (P2002-190554) 平成14年6月28日 (2002.6.28)	(71) 出願人	000005821 松下電器産業株式会社
		- · · · · · ·	大阪府門其市大字門其1006番地
		(74) 代理人	100105050
			弁理士 鷲田 公一
		(72) 発明者	宮 和行
			神奈川県横浜市港北区綱島東四丁目3番1
			号 松下通信工業株式会社内
		(72) 発明者	有馬 健晋
			神奈川県横浜市港北区綱島東四丁目3番1
			号 松下通信工業株式会社内
		(72) 発明者	金本 英樹
		` ′	神奈川県横浜市港北区綱島東四丁目3番1
			号 松下通信工業株式会社内
		Fターム (参	考) 5KO22 EE01 EE14 EE22 EE32
		,	最終百に続く

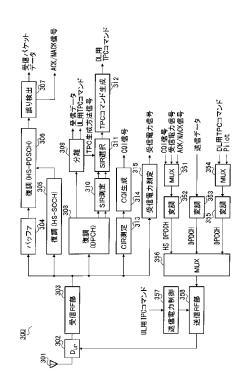
(54) 【発明の名称】送信電力制御方法、シグナリング方法、通信端末装置及び基地局装置

(57)【要約】

【課題】HSDPAサービスを行う無線通信システムにおいてA-DPCHの送信電力を適正に制御し、システムスループットの向上を図ること。

【解決手段】SIR測定部310は、下り回線の受信SIRを、接続する基地局装置毎に測定する。SIR選択部311は、復調部308で復調され、分離部309でデータと分離されたTPC生成方法信号を入力し、TPC生成方法信号が合成値基準のTPCコマンド生成方法を示す場合、受信SIRの合成値をTPCコマンド生成部312に出力する。一方、SIR選択部311は、TPC生成方法信号がプライマリ基準のTPCコマンド生成方法を示す場合、プライマリ基地局装置から送信された信号の受信SIRのみをTPCコマンド生成部312に出力する。TPCコマンド生成部312は、SIR選択部311から出力された受信SIRと目標SIRとの大小関係によりDL用TPCコマンドを生成する。

【選択図】 図4



【特許請求の範囲】

【請求項1】

HS-SCCHで信号を送信する第1基地局装置が、HSDPAサービスを受ける通信端末装置に対して、HS-PDSCHにて信号を送信する際に自局のA-DPCHの受信SIRと目標SIRとの比較結果に基づいて下り回線用のTPCコマンドを生成することを指示し、前記通信端末装置から送信されたTPCコマンドに基づいてA-DPCHの送信電力を制御することを特徴とする送信電力制御方法。

【請求項2】

HSDPAサービスを受ける通信端末装置が、制御局装置から送信された第1信号によりHS-SCCHで信号を送信する第1基地局装置のA-DPCHの受信SIRと目標SIRとの比較結果に基づく第1のTPCコマンド生成方法を指示された場合、前記第1の基地局装置から送信されたTPCコマンド生成方法の切り替えを指示する第2信号に基づいてTPCコマンドを生成し、前記第1の基地局装置が、前記通信端末装置から送信されたTPCコマンドに基づいてA-DPCHの送信電力を制御することを特徴とする送信電力制御方法。

【請求項3】

第1基地局装置が、HS-PDSCHにて信号を送信する際に、自局のA-DPCHの受信SIRと目標SIRとの比較結果に基づいて下り回線用のTPCコマンドを生成することを指示し、HS-PDSCHにて信号を送信しない際には、接続する基地局装置のA-DPCHの受信SIRの合成値と目標SIRとの比較結果に基づいて下り回線用のTPCコマンドを生成することを指示する第2信号を生成することを特徴とする請求項2記載の送信電力制御方法。

【請求項4】

制御局装置が、HS-SCCHで信号を送信する第1基地局装置のA-DPCHの受信SIRと目標SIRとの比較結果に基づく第1のTPCコマンド生成方法、あるいは、接続する基地局装置のA-DPCHの受信SIRの合成値と目標SIRとの比較結果に基づく第2のTPCコマンド生成方法のどちらかを指示する第1信号を生成し、基地局装置が、HS-PDSCHで送信する信号の有無に基づいて前記第1のTPCコマンド生成方法あるいは前記第2のTPCコマンド生成方法のどちらかを指示する第2信号を生成し、通信端末装置が、受信した前記第1信号及び前記第2信号の指示に基づいてTPCコマンド生成方法を選択することを特徴とするシグナリング方法。

【請求項5】

制御局装置が、HSDPAサービスを受ける通信端末装置の中でハンドオーバ状態にある ものに対して、第1のTPCコマンド生成方法を指示する第1信号を生成することを特徴 とする請求項4記載のシグナリング方法。

【請求項6】

基地局装置が、HS-PDSCHにて信号を送信する際に第1のTPCコマンド生成方法を指示し、HS-PDSCHにて信号を送信しない際には、接続する基地局装置のA-DPCHの受信SIRの合成値と目標SIRとの比較結果に基づいて下り回線用のTPCコマンドを生成することを指示する第2信号を生成することを特徴とする請求項4又は請求項5記載のシグナリング方法。

【請求項7】

通信端末装置が、第1信号及び第2信号が第1のTPCコマンド生成方法を指示する場合のみ、HS-SCCHで信号を送信する第1基地局装置のA-DPCHの受信SIRと目標SIRとの比較結果に基づいてTPCコマンドを生成することを特徴とする請求項6記載のシグナリング方法。

【請求項8】

接続する基地局装置のDPCHの受信SIRを測定するSIR測定手段と、HS-SCCHで信号を送信する第1基地局装置のA-DPCHの受信SIRあるいは測定された受信SIRの合成値のいずれかを制御局装置にて生成された第1信号及び基地局装置にて生成

50

10

20

30

10

20

30

40

された第2信号の指示に基づいて選択するSIR選択手段と、このSIR選択手段に選択された値と目標SIRとの比較結果に基づいて下り回線用のTPCコマンドを生成するTPC生成手段とを具備することを特徴とする通信端末装置。

【請求項9】

SIR選択手段は、第1信号及び第2信号が第1基地局装置のA-DPCHの受信SIRの選択を指示する場合のみ、第1基地局装置のA-DPCHの受信SIRを選択することを特徴とする請求項8記載の通信端末装置。

【請求項10】

請求項8又は請求項9記載の通信端末装置にHS-PDSCHにて送信するパケット信号を蓄積するバッファと、前記バッファにパケット信号が蓄積されているか否かに基づいて第2信号を生成する切替手段とを具備することを特徴とする基地局装置。

【請求項11】

切替手段は、バッファにパケット信号が蓄積されている際に、自局のA - D P C H の受信 S I R の選択を指示する第 2 信号を生成することを特徴とする請求項 1 0 記載の基地局装置。

【発明の詳細な説明】

 $[0 \ 0 \ 0 \ 1]$

【発明の属する技術分野】

本発明は、下り回線で高速パケット伝送を行う無線通信システムに使用される送信電力制御方法、シグナリング方法、通信端末装置及び基地局装置に関し、特に、W-CDMA方式におけるHSDPAに適用するに好適である。

[0002]

【従来の技術】

無線通信システムの分野において、高速大容量な下りチャネルを複数の通信端末装置が共有し、下り回線で高速パケット伝送を行うHSDPA(High Speed Downlink Packet Access)が提案されている。HSDPAでは、HS-PDSCH(High Speed - Physical Downlink Shared Channel)、HS-SCCH(Shared Control Channel of HS-PDSCH)、A-DPCH(Associated-Dedicated Physical Channel for HS-PDSCH)等の複数のチャネルが用いられる。なお、A-DPCHはHSDPA伝送を行う際に付随チャネルとして使用するために設けられたDPCHチャネルであり、そのチャネル構成やハンドオーバ制御等はDPCHとかわらない。

[0003]

HS-PDSCHは、パケットの伝送に使用される下り方向の共有チャネルでる。HS-SCCHは、下り方向の共有チャネルであり、リソース割り当てに関する情報(TFRI: Transport-format and Resource related Information)、H-ARQ(Hybrid-Automatic Repeat Request)制御に関する情報等が伝送される。

[0004]

A - D P C H は、上り方向及び下り方向の個別付随チャネルであり、パイロット信号、T P C コマンド等が伝送され、上り方向では、これらに加えて A C K 信号あるいは N A C K 信号、C Q I (C h a n n e 1 Q u a 1 i t y I n d i c a t o r) 信号が伝達される。なお、A C K 信号とは、基地局装置から送信された H S - P D S C H 上の高速パケットが、通信端末装置において正しく復調できたことを示す信号であり、N A C K 信号とは、基地局装置から送信された H S - P D S C H 上の高速パケットが、通信端末装置において正しく復調できなかったことを示す信号である。また、C Q I は、当該各通信端末装置において復調可能なパケットデータの変調方式及び符号化率を示す信号である。

[0005]

以下、A-DPCHとHS-SCCHとの受信SIR(Signal to Inter 50

Ericsson Exhibit 1010
Page 156

ference Ratio)の関係について図12、図13を用いて説明する。図12は、HO(Hand Over)状態ではない場合を示し、図13は、HO状態の場合を示す。ここでHO状態とは、複数の基地局またはセクタと同時に通信回線を接続している状態を示し、一般的に良く知られているソフトハンドオーバ(SHO)状態であることを示す。

[0006]

図12に示すように、A-D P C H の送信電力11は、一般的に良く知られているクローズドループ送信電力制御方法によって、<math>A-D P C H の受信 <math>S I R 1 2 が目標 S I R 1 3 となるように制御される。

[00007]

HS-SCCHの送信電力 2 1 は、HS-SCCHの所要 SIR 2 3 が A-DPCHの目標 SIR 1 3 と異なるため、A-DPCHの送信電力 1 1 にオフセットをつけて設定される。これにより、HO状態ではない場合には、HS-SCCHの受信 SIR 2 2 がほぼ所要 SIR 2 3 に保たれる。

[0008]

ここで、DPCHは、HO状態時には複数の受信信号を合成したSIRが目標SIRとなるように送信電力が制御される。これにより、ダイバーシチゲインによりHO状態でない場合に比較して送信電力を低減することができる。従来方式では、A-DPCHの送信電力も、DPCHと同様に、HO状態時には、複数の受信信号を合成した後の品質が所要品質を満足するように制御している。

[0009]

一方、HS-PDSCH及びHS-SCCHは、伝搬路状態に応じた適応的なMCS(Modulation and Coding Scheme:変調方式と誤り訂正符号の組み合わせ)選択、H-ARQ制御が行われるためSHO(Soft Hand Over)状態にはならずにHHO(Hard Hand Over)が適用され、常に、1つの基地局装置から信号が送信される(以下、HS-SCCHで信号を送信する基地局装置を「プライマリ基地局装置」という)。

[0010]

したがって、HO状態にないA-DPCHの送信電力に基づいて上記電力オフセット値を設定すると、A-DPCHがHO状態にある場合においてHS-SCCHの受信SIRが所要SIRに届かず、受信品質が劣化してしまい、再送回数が増大してシステムスループットが劣化してしまう。

[0011]

例えば、図13において、通信端末装置が基地局装置A及び基地局装置Bと接続しているとすると、通信端末装置は、基地局装置AのA-DPCHの受信SIR31と基地局装置BのA-DPCHの受信SIR32を合成したSIR33が目標SIR34となるようにTPCコマンドを生成する。したがって、基地局装置AのA-DPCHの受信SIR31は目標SIR34よりも低くなる。

[0012]

このとき、基地局装置 A がプライマリ基地局装置であるとすると、 H S - S C C H の送信電力は、基地局装置 A の A - D P C H の送信電力にオフセットつけて設定されるので、 H O 状態では H S - S C C H の受信 S I R 4 1 が所要 S I R 4 2 を満たさなくなる。

[0013]

【発明が解決しようとする課題】

しかしながら、HO状態においてもHS-SCCHの受信SIRが所要SIRを満たすように上記電力オフセット値を大きく設定すると、A-DPCHがHO状態にない場合においてHS-SCCHの送信電力が過剰となり、有限な無線リソースである送信電力を余計に消費してしまい、システムスループットが低下してしまうという問題がある。

[0014]

本発明はかかる点に鑑みてなされたものであり、HSDPAサービスを行う無線通信シス 50

20

30

40

10

Ericsson Exhibit 1010 Page 157

10

20

30

40

50

テムにおいてシステムスループットの向上を図ることができる送信電力制御方法、シグナリング方法、通信端末装置及び基地局装置を提供することを目的とする。

[0015]

【課題を解決するための手段】

本発明の送信電力制御方法は、HS-SCCHで信号を送信する第1基地局装置が、HSDPA サービスを受ける通信端末装置に対して、HS-PDSCH にて信号を送信する際に自局のA-DPCH の受信SIR と目標SIR との比較結果に基づいて下り回線用のTPC コマンドを生成することを指示し、前記通信端末装置から送信されたTPC コマンドに基づい TPC の TPC の

[0016]

本発明の送信電力制御方法は、HSDPAサービスを受ける通信端末装置が、制御局装置から送信された第1信号によりHS-SCCHで信号を送信する第1基地局装置のA-DPCHの受信SIRと目標SIRとの比較結果に基づく第1のTPCコマンド生成方法を指示された場合、前記第1の基地局装置から送信されたTPCコマンド生成方法の切り替えを指示する第2信号に基づいてTPCコマンドを生成し、前記第1の基地局装置が、前記通信端末装置から送信されたTPCコマンドに基づいてA-DPCHの送信電力を制御する方法をとる。

[0017]

本発明の送信電力制御方法は、第1基地局装置が、HS-PDSCHにて信号を送信する際に、自局のA-DPCHの受信SIRと目標SIRとの比較結果に基づいて下り回線用のTPCコマンドを生成することを指示し、HS-PDSCHにて信号を送信しない際には、接続する基地局装置のA-DPCHの受信SIRの合成値と目標SIRとの比較結果に基づいて下り回線用のTPCコマンドを生成することを指示する第2信号を生成する方法をとる。

[0018]

これらの方法により、HS-SCCHで信号を送信する基地局装置のA-DPCHの送信電力を抑えることができるので、システム容量の減少を防止することができる。

[0019]

本発明のシグナリング方法は、制御局装置が、HS-SCCHで信号を送信する第1基地局装置のA-DPCHの受信SIRと目標SIRとの比較結果に基づく第1のTPCコマンド生成方法、あるいは、接続する基地局装置のA-DPCHの受信SIRの合成値と目標SIRとの比較結果に基づく第2のTPCコマンド生成方法のどちらかを指示する第1信号を生成し、基地局装置が、HS-PDSCHで送信する信号の有無に基づいて前記第1のTPCコマンド生成方法あるいは前記第2のTPCコマンド生成方法のどちらかを指示する第2信号を生成し、通信端末装置が、受信した前記第1信号及び前記第2信号の指示に基づいてTPCコマンド生成方法を選択する方法をとる。

[0020]

本発明のシグナリング方法は、制御局装置が、HSDPAサービスを受ける通信端末装置の中でハンドオーバ状態にあるものに対して、第1のTPCコマンド生成方法を指示する第1信号を生成する方法をとる。

[0021]

本発明のシグナリング方法は、基地局装置が、HS-PDSCHにて信号を送信する際に第 1 の TPC コマンド生成方法を指示し、HS-PDSCHにて信号を送信しない際には、接続する基地局装置のA-DPCHの受信SIRの合成値と目標SIRとの比較結果に基づいて下り回線用のTPC コマンドを生成することを指示する第 2 信号を生成する方法をとる。

[0022]

本発明のシグナリング方法は、通信端末装置が、第1信号及び第2信号が第1のTPCコマンド生成方法を指示する場合のみ、HS-SCCHで信号を送信する第1基地局装置のA-DPCHの受信SIRと目標SIRとの比較結果に基づいてTPCコマンドを生成す

Ericsson Exhibit 1010

Page 158

る方法をとる。

[0023]

これらの方法により、HS-SCCHで信号を送信する基地局装置のA-DPCHの送信電力を抑えることができるので、システム容量の減少を防止することができる。

[0024]

本発明の通信端末装置は、接続する基地局装置のDPCHの受信SIRを測定するSIR測定手段と、HS-SCCHで信号を送信する第1基地局装置のA-DPCHの受信SIRあるいは測定された受信SIRの合成値のいずれかを制御局装置にて生成された第1信号及び基地局装置にて生成された第2信号の指示に基づいて選択するSIR選択手段と、このSIR選択手段に選択された値と目標SIRとの比較結果に基づいて下り回線用のTPCコマンドを生成するTPC生成手段とを具備する構成をとる。

[0025]

本発明の通信端末装置におけるSIR選択手段は、第1信号及び第2信号が第1基地局装置のA-DPCHの受信SIRの選択を指示する場合のみ、第1基地局装置のA-DPCHの受信SIRを選択する構成をとる。

[0026]

本発明の基地局装置は、上記の通信端末装置にHS-PDSCHにて送信するパケット信号を蓄積するバッファと、前記バッファにパケット信号が蓄積されているか否かに基づいて第2信号を生成する切替手段とを具備する構成をとる。

[0027]

本発明の基地局装置における切替手段は、バッファにパケット信号が蓄積されている際に、自局のA-DPCHの受信SIRの選択を指示する第2信号を生成する構成をとる。

[0028]

これらの構成により、HS-SCCHで信号を送信する基地局装置のA-DPCHの送信電力を抑えることができるので、システム容量の減少を防止することができる。

[0029]

【発明の実施の形態】

本発明の骨子は、HSDPAサービスを受ける通信端末装置において、少なくともHO状態である場合には、プライマリ基地局装置のA-DPCHの受信SIRが目標SIRとなるようにTPCコマンドを生成することである。なお、本発明において、HSDPAサービスとは、HSDPA伝送によって実現されるパケット通信サービスのことをいうものとする。

[0030]

以下、本発明の実施の形態について、添付図面を参照して詳細に説明する。

[0031]

(実施の形態1)

図1は、本発明の実施の形態1のシステム構成図である。

[0032]

図1において、制御局(RNC)100は、複数の基地局装置(NodeB)200と有線接続し、各基地局装置200は、複数の通信端末装置(UE)300と無線通信を行う。なお、以下の説明では、制御局装置100が2つの基地局装置200と有線接続し、各基地局装置200が3つの通信端末装置300と無線通信を行う場合を想定する。

[0033]

次に、制御局装置100の構成について図2のブロック図を用いて説明する。

[0034]

信号処理部101は、接続する基地局装置の数だけ用意され、通信端末装置300から送信され、基地局装置200にて復号された信号を入力し、この信号をネットワーク網で伝送するに適した状態に処理し、分離部102に出力する。

[0035]

分離部102は、接続する基地局装置の数だけ用意され、信号処理部101の出力信号か 50

10

20

30

らデータと制御信号を分離する。データは、ネットワーク網に出力される。分離部102 にてデータと分離された制御信号の中には、通信端末装置300が測定した周辺基地局装 置の共通制御チャネルの受信電力を示す信号(以下、「受信電力信号」という)等が含まれる。

[0036]

ハンドオーバ制御部 1 0 3 は、受信電力信号に基づいて各通信端末装置について H O 状態にあるか否か、すなわち、セルエッジに存在するか否かを判定し、判定結果を示す信号(以下、「H O 端末信号」という)を T P C 生成方法選択部 1 0 4 に出力する。

[0037]

TPC生成方法選択部104は、接続する基地局装置の数だけ用意され、HSDPAサービスを受ける通信端末装置であって、かつ、HO状態であるものに対して、プライマリ基地局装置のA-DPCHの受信SIRが目標SIRとなるようにTPCコマンドを生成する方法(以下、「プライマリ基準のTPCコマンド生成方法」という)を選択する。一方、HSDPAサービスを受ける通信端末装置であって、かつ、HO状態にないものに対して、接続する基地局装置のDPCHあるいはA-DPCHの受信SIRの合成値が目標SIRとなるようにTPCコマンドを生成する方法(以下、「合成値基準のTPCコマンド生成方法」という)を選択する。そして、TPC生成方法選択部104は、選択したTPCコマンド生成方法を示す信号(以下、「TPC生成方法信号」という)を多重部(MUX)105に出力する。

[0038]

多重部105は、接続する基地局装置の数だけ用意され、ネットワーク網からの入力信号にTPC生成方法信号を多重して、信号処理部106に出力する。信号処理部106は、接続する基地局装置の数だけ用意され、多重部105の出力信号を基地局装置で伝送するに適した状態に処理し、多重部107に出力する。

[0039]

多重部107は、接続する基地局装置の数だけ用意され、信号処理部106の出力信号にパケット伝送用制御信号及びHS-SCCHのA-DPCHに対する送信電力のオフセット値を示すオフセット信号等を多重して基地局装置200に出力する。

[0040]

次に、基地局装置 2 0 0 の構成について図 3 のブロック図を用いて説明する。基地局装置 2 0 0 は、各端末装置に送信するための個別データ、パケットデータ、パケット伝送用制御信号及びオフセット信号を制御局装置 1 0 0 から入力する。また、基地局装置 2 0 0 は、接続中の通信端末装置から無線送信された信号を受信する。

[0041]

共用器202は、アンテナ201に受信された信号を受信RF部203に出力する。また、共用器202は、送信RF部266から出力された信号をアンテナ201から無線送信する。

[0042]

受信RF部203は、共用器202から出力された無線周波数の受信信号をベースバンドのディジタル信号に変換し、復調部204に出力する。

[0043]

復調部204は、無線通信を行う通信端末装置の数だけ用意され、受信ベースバンド信号に対して逆拡散、RAKE合成、誤り訂正復号等の復調処理を行い、分離部205に出力する。

[0044]

分離部205は、復調部204の出力信号をデータと制御信号とに分離する。分離部205にて分離された制御信号には、DL(Down Link)用TPCコマンド、CQI信号、ACK/NACK信号、受信電力信号等が含まれる。CQI信号及びACK/NACK信号はスケジューラ251に出力され、DL用TPCコマンドは送信電力制御部258に出力され、データ及び受信電力信号は制御局装置100に出力される。

50

20

30

[0045]

SIR測定部206は、無線通信を行う通信端末装置の数だけ用意され、復調の過程で測定される希望波レベル及び干渉波レベルによって上り回線の受信SIRを測定し、SIRを示す信号をTPCコマンド生成部207に出力する。

[0046]

TPCコマンド生成部207は、無線通信を行う通信端末装置の数だけ用意され、上り回線の受信SIRと目標SIRとの大小関係により、上り回線の送信電力の増減を指示するUL(Up Link)用TPCコマンドを生成する。

[0047]

スケジューラ251は、各通信端末装置からのCQI信号及びパケット伝送用制御信号等に基づいてパケットを送信する通信端末装置(以下、「送信先装置」という)を決定し、送信先装置を示す情報をバッファ(Queue)252に出力する。その際、スケジューラ251は、ACK信号を入力した場合には新しいデータを送信するように、NACK信号を入力した場合には新しいデータを送信するように、NACK信号を入力した場合には新しいデータを送信するようにバッファ252に指示する。また、スケジューラ251は、パケットデータの送信電力制御部254に出力する。なお、本発明においてはパケットデータの送信電力制御お254に出力する。なお、本発明制御を行わなくとも良い。また、スケジューラ251は、HS-SCCHによって送信先装置に送信する信号(以下、「HS-SCCH用信号」という)を増幅部261に出力する。HS-SCCH用信号には、パケットデータを送信するタイミング、パケットデータの符号化率及び変調方式等を示す情報(TFRI)が含まれる。

[0048]

バッファ 2 5 2 は、スケジューラ 2 5 1 に指示された送信先装置に対するパケットデータを変調部 2 5 3 に出力する。

[0049]

変調部253は、スケジューラ251の指示に従ってパケットデータに対して誤り訂正符号化、変調及び拡散を行って増幅部255に出力する。

[0050]

送信電力制御部254は、増幅部255の増幅量を制御することにより、変調部253の 出力信号の送信電力を制御する。増幅部255の出力信号は、HS-PDSCHで送信される信号であって、多重部265に出力される。

 $[0\ 0\ 5\ 1]$

多重部 2 5 6 は、無線通信を行う通信端末装置の数だけ用意され、各通信端末装置に送信する個別データ(制御信号も含む)にパイロット信号及び U L 用 T P C コマンドを多重して変調部 2 5 7 に出力する。

[0052]

変調部257は、無線通信を行う通信端末装置の数だけ用意され、多重部256の出力信号に対して誤り訂正符号化、変調及び拡散を行って増幅部259に出力する。

[0053]

送信電力制御部258は、無線通信を行う通信端末装置の数だけ用意され、DL用TPCコマンドに従って増幅部259の増幅量を制御することにより、変調部257の出力信号の送信電力を制御する。また、送信電力制御部258は、送信電力値を示す信号を送信電力制御部260に出力する。増幅部259にて増幅された信号は、DPCH(A-DPCHを含む)で送信される信号であって、多重部265に出力される。

[0054]

送信電力制御部260は、送信電力制御部258の送信電力値にオフセットをつけた値で増幅部261の増幅量を制御することにより、スケジューラ251から出力されたHS-SCCH用信号の送信電力を制御する。増幅部261にて増幅された信号は、HS-SCCHで送信される信号であって、多重部265に出力される。なお、送信電力制御部26

Page 161

Ericsson Exhibit 1010

20

30

40

0は、再送状態等によりオフセット値を補正してもよい。

[0055]

変調部262は、共通制御データに対して誤り訂正符号化、変調及び拡散を行って増幅部264に出力する。送信電力制御部263は、増幅部264の増幅量を制御することにより、変調部262の出力信号の送信電力を制御する。増幅部264の出力信号は、CPICH等で送信される信号であって、多重部265に出力される。

[0056]

多重部 2 6 5 は、増幅部 2 5 5 、増幅部 2 5 9 、増幅部 2 6 1 及び増幅部 2 6 4 の各出力信号を多重し、送信 R F 部 2 6 6 に出力する。

[0057]

送信RF部266は、多重部265から出力されたベースバンドのディジタル信号を無線 周波数の信号に変換して共用器202に出力する。

[0058]

次に、通信端末装置300の構成について図4のブロック図を用いて説明する。通信端末装置300は、基地局装置200から個別データ、共通制御データ、パケットデータ、HS-SCCH用信号を受信する。

[0059]

共用器 3 0 2 は、アンテナ 3 0 1 に受信された信号を受信 R F 部 3 0 3 に出力する。また、共用器 3 0 2 は、送信 R F 部 3 5 8 から出力された信号をアンテナ 3 0 1 から無線送信する。

[0060]

受信RF部303は、共用器302から出力された無線周波数の受信信号をベースバンドのディジタル信号に変換し、HS-PDSCHの信号をバッファ304に出力し、HS-SCCH用信号を復調部305に出力し、DPCHの信号を復調部308に出力し、共通制御チャネルの信号をCIR(Carrier to Interference Ratio)測定部313にする。

[0061]

バッファ304は、HS-PDSCHの信号を一時的に保存して復調部306に出力する

[0062]

復調部305は、HS-SCCH用信号に対して逆拡散、RAKE合成、誤り訂正復号等の復調処理を行い、自局宛パケットデータの到来タイミング、当該パケットデータの符号化率及び変調方式等、パケットデータの復調に必要な情報を取得して復調部306に出力する。

[0063]

復調部306は、復調部305にて取得された情報に基づいてバッファに保存されている HS-PDSCHの信号に対して逆拡散、RAKE合成、誤り訂正復号等の復調処理を行い、復調処理によって得られたパケットデータを誤り検出部307に出力する。

[0064]

誤り検出部307は、復調部306から出力されたパケットデータに対して誤り検出を行い、誤りが検出されなかった場合にはACK信号を、誤りが検出されなかった場合にはN ACK信号を多重部351に出力する。

[0065]

復調部308は、DPCHの信号に対して逆拡散、RAKE合成、誤り訂正復号等の復調 処理を行い、分離部309に出力する。

[0066]

分離部309は、復調部308の出力信号をデータと制御信号とに分離する。分離部309にて分離された制御信号には、UL用TPCコマンド、TPC生成方法信号等が含まれる。UL用TPCコマンドは送信電力制御部357に出力され、TPC生成方法信号はSIR選択部311に出力される。

40

10

20

30

10

20

30

40

[0067]

SIR測定部310は、復調の過程で測定される希望波レベル及び干渉波レベルによって下り回線の受信SIRを、接続する基地局装置毎に測定し、測定した全ての受信SIRをSIR選択部311に出力する。

[0068]

SIR選択部311は、TPC生成方法信号が合成値基準のTPCコマンド生成方法を示す場合、受信SIRの合成値をTPCコマンド生成部312に出力する。一方、SIR選択部311は、TPC生成方法信号がプライマリ基準のTPCコマンド生成方法を示す場合、プライマリ基地局装置から送信された信号の受信SIRのみをTPCコマンド生成部312に出力する。

[0069]

TPCコマンド生成部312は、SIR選択部311から出力された受信SIRと目標SIRとの大小関係によりDL用TPCコマンドを生成し、多重部354に出力する。

[0070]

CIR測定部313は、プライマリ基地局装置からの共通制御チャネルの信号を用いてCIRを測定し、測定結果をCQI生成部314に出力する。CQI生成部314は、プライマリ基地局装置から送信された信号のCIRに基づくCQI信号を生成して多重部351に出力する。

[0071]

受信電力測定部315は、プライマリ基地局装置以外の周辺基地局装置からの共通制御チャネルの受信電力を示す受信電力を測定して、受信電力信号を多重部351に出力する。

[0072]

多重部 3 5 1 は、 C Q I 信号、受信電力信号及び A C K / N A C K 信号を多重して変調部 3 5 2 に出力する。変調部 3 5 2 は、多重部 3 5 1 の出力信号に対して誤り訂正符号化、変調及び拡散を行って多重部 3 5 6 に出力する。

[0073]

変調部353は、基地局装置200に送信するデータに対して誤り訂正符号化、変調及び拡散を行って多重部356に出力する。

[0074]

多重部 3 5 4 は、 D L 用 T P C コマンド、パイロット信号を多重して変調部 3 5 5 に出力する。変調部 3 5 5 は、多重部 3 5 4 の出力信号に対して誤り訂正符号化、変調及び拡散を行って多重部 3 5 6 に出力する。

[0075]

多重部 3 5 6 は、変調部 3 5 2 、変調部 3 5 3 及び変調部 3 5 5 の各出力信号を多重し、送信 R F 部 3 5 8 に出力する。

[0076]

送信電力制御部357は、UL用TPCコマンドに従って送信RF部358の増幅量を制御することにより、多重部356の出力信号の送信電力を制御する。なお、複数の基地局装置と接続している場合、送信電力制御部357は、全てのUL用TPCコマンドが送信電力の上昇を指示する場合のみ送信電力を上昇させる制御を行う。

[0077]

送信RF部358は、多重部356から出力されたベースバンドのディジタル信号を増幅し、無線周波数の信号に変換して共用器302に出力する。

[0078]

次に、本実施の形態に係るハンドオーバ時のTPCコマンド生成方法について、図5及び図6を用いて詳細に説明する。図5は通信端末装置がHSDPAサービスを受けない場合を示し、図6は通信端末装置がHSDPAサービスを受ける場合を示す。なお、図5及び図6において、合成値基準を示すTPC生成方法信号を「0」、プライマリ基準を示すTPC生成方法信号を「1」とする。

[0079]

図 5 (a) \sim (c)に示すように、通常、制御局装置 5 0 1 は、H S D P A サービスを受けない通信端末装置に対して、常に合成値基準を示す T P C 生成方法を指示する。

[0080]

図5(a)は、通信端末装置504が、基地局装置502と無線通信を行っている状態を示している。この場合、制御局装置501は基地局装置502に信号「0」を出力し、基地局装置502はDPCHで信号「0」を通信端末装置504に送信する。この結果、通信端末装置504は、基地局装置502のDPCHの受信SIRと目標SIRとの大小関係によりDL用TPCコマンドを作成する。

[0081]

その後、図5(b)に示すように、通信端末装置504が、基地局装置502のセルと基地局装置503のセルとが重なる部分に移動し、HO状態になったとする。この場合、制御局装置501は基地局装置502及び基地局装置503に信号「0」を出力し、基地局装置502及び基地局装置503はそれぞれDPCHで信号「0」を通信端末装置504に送信する。この結果、通信端末装置504は、基地局装置502及び基地局装置503のDPCHの受信SIRの合成値と目標SIRとの大小関係によりDL用TPCコマンドを作成する。

[0082]

その後、図5(c)に示すように、通信端末装置504が、基地局装置503のセルに移動し、HOではない状態になったとする。この場合、制御局装置501は基地局装置503に信号「0」を出力し、基地局装置503はDPCHで信号「0」を通信端末装置504に送信する。この結果、通信端末装置504は、基地局装置503のDPCHの受信SIRと目標SIRとの大小関係によりDL用TPCコマンドを作成する。

[0083]

図6(a)は、通信端末装置604が、基地局装置602と無線通信を行い、HSDPAサービスを受けている状態を示している。この場合、図5(a)と同様に、制御局装置601は基地局装置602に信号「0」を出力し、基地局装置602はA-DPCHで信号「0」を通信端末装置604に送信する。この結果、通信端末装置604は、基地局装置602のA-DPCHの受信SIRと目標SIRとの大小関係によりDL用TPCコマンドを作成する。

[0084]

その後、図6(b)、(c)に示すように、通信端末装置604が、基地局装置602のセルと基地局装置603のセルとが重なる部分に移動し、HO状態になったとする。この場合、制御局装置601は基地局装置602及び基地局装置603に信号「1」を出力し、基地局装置602及び基地局装置603はそれぞれA-DPCHで信号「1」を通信端末装置604に送信する。この結果、通信端末装置604は、プライマリ基地局装置となる基地局装置602あるいは基地局装置603のいずれかのA-DPCHの受信SIRと目標SIRとの大小関係によりDL用TPCコマンドを作成する。なお、図6(b)はプライマリ基地局装置が基地局装置が基地局装置602である場合を示し、図6(c)はプライマリ基地局装置が基地局装置603である場合を示す。

[0085]

その後、図6(d)に示すように、通信端末装置604が、基地局装置603のセルに移動し、HOではない状態になったとする。この場合、図5(c)と同様に、制御局装置601は基地局装置603に信号「0」を出力し、基地局装置603はA-DPCHで信号「0」を通信端末装置604に送信する。この結果、通信端末装置604は、基地局装置603のDPCHの受信SIRと目標SIRとの大小関係によりDL用TPCコマンドを作成する。

[0086]

なお、本実施の形態では、制御局装置が、HSDPAサービスを受ける通信端末装置がHO状態にあるか否かを判断し、HO状態にある通信端末装置に対してプライマリ基準を示すTPC生成方法信号を送信する場合について説明したが、本発明では、制御局装置が、

30

40

50

20

Ericsson Exhibit 1010 Page 164 HSDPAサービスを受ける通信端末装置に対して、常にプライマリ基準を示すTPC生成方法信号を送信してもよい。

[0087]

このように、HSDPAサービスを受ける通信端末装置において、少なくともHO状態である場合には、プライマリ基地局装置のA-DPCHの受信SIRが目標SIRとなるようにTPCコマンドを生成することにより、プライマリ基地局装置においてHS-SCCHの送信電力をA-DPCHの送信電力に所定のオフセット値を加えて設定すれば、常に、HS-SCCHの受信電力を所要のSIRとすることができるので、HSDPAサービスを行う無線通信システムにおいてシステムスループットの向上を図ることができる。

[0088]

(実施の形態2)

実施の形態1において、HSDPAサービスを受ける通信端末装置がHO状態の場合、プライマリ基地局装置以外の基地局装置からもA-DPCHの信号が送信される。そして、通信端末装置は、プライマリ基地局装置のA-DPCHの受信SIRが目標SIRとなるようにTPCコマンドを生成する。したがって、プライマリ基地局装置以外の基地局装置から送信されるA-DPCHの信号は、当該通信端末装置において過剰品質となり、他の通信端末装置にとっては与干渉となる。ゆえに、プライマリ基地局装置以外の基地局装置から送信されるA-DPCHの送信電力を、TPCコマンドによらずに制御しなければ、システム容量が減少してしまう。実施の形態2は、この点に鑑みてなされたものである。

[0089]

図7は、本発明の実施の形態2に係る制御局装置の構成を示すブロック図である。なお、図7に示す制御局装置700において、図2に示した制御局装置100と共通する構成部分には、図2と同一符号を付して説明を省略する。

[0090]

図7に示す制御局装置700は、図2の制御局装置100に対してプライマリ選択部70 1を追加した構成を採る。

[0091]

プライマリ選択部701は、HO端末信号を参照して、プライマリ基地局装置を示す信号 (以下、「プライマリ信号」という)を生成する。

[0092]

多重部 1 0 7 は、信号処理部 1 0 6 の出力信号にプライマリ信号を含むパケット伝送用制御信号及びオフセット信号等を多重して基地局装置 2 0 0 に出力する。

[0093]

図8は、本発明の実施の形態2に係る基地局装置の構成を示すブロック図である。なお、図8に示す基地局装置800において、図3に示した基地局装置200と共通する構成部分には、図3と同一符号を付して説明を省略する。

[0094]

図8に示す基地局装置800は、スケジューラ801及び送信電力制御部802の作用が、図3のスケジューラ251及び送信電力制御部258と異なる。

[0095]

スケジューラ801は、図3に示したスケジューラ251の作用に加えて、プライマリ信号に基づいて自局が各通信端末装置に対してプライマリ基地局装置であるか否かを判定し、判定結果を送信電力制御部802に出力する。

[0096]

送信電力制御部802は、自局がプライマリ基地局装置である場合には、DL用TPCコマンドに従って増幅部259の増幅量を制御する。

[0097]

一方、自局がプライマリ基地局装置でない場合には、DL用TPCコマンドによらずに増幅部259の増幅量を制御する。例えば、送信電力を変化させないために、送信電力増加および減少を交互に繰り返す制御を行う。あるいは、他移動局への干渉を低減するために

10

20

30

40

50

Ericsson Exhibit 1010 Page 165 、送信電力を徐々に減少させる制御を行う。

[0098]

このように、HO状態において、プライマリ基地局装置以外の基地局装置のA-DPCHの送信電力をTPCコマンドによらずに制御することにより、A-DPCHの送信電力の過剰な増加を抑えて、システム容量の減少を防止することができる。

[0099]

(実施の形態3)

実施の形態 3 は、実施の形態 2 と同様に A-D P C H の送信電力を抑えて、システム容量の減少を防止することを目的とし、実施の形態 2 とは異なる方法で実現するものである。具体的には、プライマリ基地局装置が、H S D P A サービスを受ける通信端末装置に対して、H S - P D S C H にて信号を送信する場合にはプライマリ基準の T P C コマンド生成方法を、他の場合には合成値基準の T P C コマンド生成方法を選択するように指示することである。これは、パケットデータは間欠的に送信され、パケットデータを送信しない時間においては H S - S C C H の送信電力を制御する必要がなく、プライマリ基地局装置のA - D P C H の送信電力を低くしても問題が生じないことによるものである。

図9は、本発明の実施の形態3に係る基地局装置の構成を示すブロック図である。なお、図9に示す基地局装置900において、図8に示した基地局装置800と共通する構成部分には、図8と同一符号を付して説明を省略する。

[0101]

図 9 に示す基地局装置 9 0 0 は、図 8 に示した基地局装置に対して切替制御部 9 0 1 及び補正値設定部 9 0 2 を追加した構成を採る。

[0102]

切替制御部901は、各通信端末装置のパケットデータがバッファ252に蓄積されているか否かを監視し、監視結果に基づいてTPCコマンド生成方法の切り替えを指示する信号(以下、「切替信号」という)を多重部256に出力する。具体的には、切替制御部901は、バッファ252にパケットデータが蓄積されている場合にはプライマリ基準のTPCコマンド生成方法に切り替える旨を指示する切替信号を出力し、バッファ252にパケットデータが蓄積されていない場合には合成値基準のTPCコマンド生成方法に切り替える旨を指示する切替信号を出力する。

[0103]

多重部256は、無線通信を行う通信端末装置の数だけ用意され、各通信端末装置に送信する個別データにパイロット信号及びUL用TPCコマンド、切替信号を多重して変調部257に出力する。

[0104]

HSDPAサービスでないときは、TPCコマンド生成方法信号及び切替信号が不要であるので、図10(a)のA-DPCHのフレームフォーマットに示すように、各スロットにパイロット信号(PL)、UL用TPCコマンド(TPC)及びデータ(data1、data2)が配置されるフレーム構成となる。

[0105]

一方、HSDPAサービスの際には、TPCコマンド生成方法信号及び切替信号を送信する必要がある。そこで、図10(b)のA-DPCHのフレームフォーマットに示すように、データ部の一部をパンクチャリングしてTPCコマンド生成方法信号及び切替信号を多重するフレーム構成をとることにする。

[0106]

通信端末装置は、HSDPAサービスを受けているか否かで、どちらのフレーム構成かを判断することが可能であり、HSDPAサービスを受けている場合には、上記パンクチャドにより多重された切替信号を見て、TPCコマンド生成方法を切替える。なお、HSDPAサービスを受けていない場合は、従来どおりデータ部として復調する。

[0107]

50

20

30

これにより、従来どおりの基本的なフレーム構成案を踏襲したままで切替信号の伝送が可能になり、信号伝送の効率化を図ることができる。

[0108]

補正値設定部902は、再送状態及びACK/NACK信号に基づいてHS-SCCHの送信電力の補正値を設定し、送信電力制御部260に出力する。

[0109]

[0110]

さらに、送信電力制御部260は、設定した送信電力に補正値設定部902から入力した補正値を加算することによりアウターループ制御を行う。送信電力制御部260が、送信電力をアウターループ制御することにより、再送時だけでなく初回送信も含めたHS-SCCHの送信電力を補正することが可能になり、再送回数を減らしてスループットの向上を図ることができる。

ただし、補正値設定部902は、再送情報だけでは、通信端末装置においてHS-SCCHを正しく受信することができたにも関わらず、パケットデータであるHS-PDSCHを正しく受信することができなかったために、HS-PDSCHもきは、HS-SCCHを正しく受信することができなかったために、HS-PDSCHも受信することができずに再送になったかを見分けることはできない。よって、初回の送信電力を含めたHS-SCCHの送信電力に関するアウターループ制御には、再送情報だACK/NACK信号が受信できずに、再送状態になった場合には、その端末がHS-SCCHを正しく受信できないために発生した可能性が高いと判断される。よって、その発生月度が高い場合は、補正値設定部902は、CQI信号の内容(報告値)から設定すると日の送信電力をそれまでよりも高い補正値に設定する。これにより、初回の送信電力も含めたHS-SCCHの送信電力に関するアウターループ制御が可能になる。また、補正値設定部902は、再送回数が増えるほど補正値を高く設定する。

[0112]

なお、アウターループ制御として、通信端末装置毎に行う方法と全体で一括して行う方法の2通りが考えられる。通信端末装置毎に行う方法では、各通信端末装置での回線状態(マルチパス状態や移動速度など)に応じた制御ができるため、各端末とのスループットの向上を最大限に図ることができる。一方、全体で一括して行う方法の場合には、基地局装置の設置場所などに固有な回線条件(マルチパス数など)による補正が可能であり、さらに通信端末装置毎に行う方法に比べてアウターループ制御に必要な処理量の削減を図ることができる。

[0113]

次に、送信電力制御部260におけるアウターループ制御の送信電力の算出方法について 具体的に説明する。

[0114]

送信電力制御部 261 は、以下の式(1)により HS-SCCHの送信電力を算出する。 $P_{HS-SCCH}=P_{A-DPCH}+offset$ value + (adjustment value 2)・・・(1)

20

30

40

ただし、式(1)において、

 $P_{H\ S\ -\ S\ C\ C\ H}$: $H\ S\ -\ S\ C\ C\ H$ の送信電力

P_{A-DPCH} : 各端末のA-DPCHの送信電力

offset value: 上位装置より指定されたA-DPCHの送信電力に対するオフセット値

adjustment value1: アウターループ制御により補正された値(ユーザごとの補正または全体での補正の2通りがある。)

adjustment value 2: 再送制御により補正された値

[0115]

なお、 P_{A-DPCH} が1スロット毎に変化するため、 $P_{HS-SCCH}$ も1スロット毎 1に変化する。

[0116]

図11は、本発明の実施の形態3に係る通信端末装置の構成を示すブロック図である。なお、図11に示す通信端末装置1100において、図4に示した通信端末装置400と共通する構成部分には、図4と同一符号を付して説明を省略する。

$[0 \ 1 \ 1 \ 7]$

図11に示す通信端末装置1100は、SIR選択部1101の作用が、図4のSIR選択部311と異なる。

[0118]

分離部309にて分離された制御信号には、UL用TPCコマンド、TPC生成方法信号、切替信号等が含まれる。UL用TPCコマンドは送信電力制御部357に出力され、TPC生成方法信号及び切替信号はSIR選択部1101に出力される。

[0119]

SIR選択部1101は、TPC生成方法信号が合成値基準のTPCコマンド生成方法を示す場合、受信SIRの合成値をTPCコマンド生成部312に出力する。一方、SIR選択部1101は、TPC生成方法信号がプライマリ基準のTPCコマンド生成方法を示す場合、切替信号の内容を判断する。その結果、切替信号が、合成値基準のTPCコマンド生成方法を示す場合、受信SIRの合成値をTPCコマンド生成部312に出力し、プライマリ基準のTPCコマンド生成方法を示す場合、プライマリ基地局装置から送信された信号の受信SIRのみをTPCコマンド生成部312に出力する。

[0120]

このように、プライマリ基地局装置が、HSDPAサービスを受ける通信端末装置に対して、HS-PDSCHで信号を送信しない場合には合成値基準のTPCコマンド生成方法を選択することを指示することにより、HS-PDSCHにて信号を送信しない時間においてA-DPCHの送信電力を抑えることができ、システム容量またはシステムスループットの減少を防止することができる。

[0121]

なお、上記の説明では、便宜上、W-CDMAシステムに使用されるチャネルの名称を使用しているが、本発明は、W-CDMAシステムに限らず、下り回線でパケット伝送を行う他システムにも適用することができる。さらに、本発明は上記のチャネルに限らず、一般にSHOを適用するチャネルとHHOを適用するチャネルが混在する場合に、SHOを適用するチャネルのTPCコマンド生成方法を切り替えるよう適用可能である。

[0122]

【発明の効果】

以上説明したように、本発明によれば、常に、HS-SCCHの受信電力を所要のSIRとすることができるので、HSDPAサービスを行う無線通信システムにおいてシステムスループットの向上を図ることができる。

【図面の簡単な説明】

【図1】本発明の実施の形態1のシステム構成図

【図2】上記実施の形態に係る制御局装置の構成を示すブロック図

50

20

10

20

- 【図3】上記実施の形態に係る基地局装置の構成を示すブロック図
- 【図4】上記実施の形態に係る通信端末装置の構成を示すブロック図
- 【図5】上記実施の形態に係るTPCコマンド生成方法を説明する図
- 【図6】上記実施の形態に係るTPCコマンド生成方法を説明する図
- 【図7】本発明の実施の形態2に係る制御局装置の構成を示すブロック図
- 【図8】上記実施の形態に係る基地局装置の構成を示すブロック図
- 【図9】本発明の実施の形態3に係る基地局装置の構成を示すブロック図
- 【図10】切替信号の伝送方法を説明するための図
- 【図11】上記実施の形態に係る通信端末装置の構成を示すブロック図
- 【図12】A-DPCHとHS-SCCHとの受信SIRの関係を説明する図
- 【図13】A-DPCHとHS-SCCHとの受信SIRの関係を説明する図

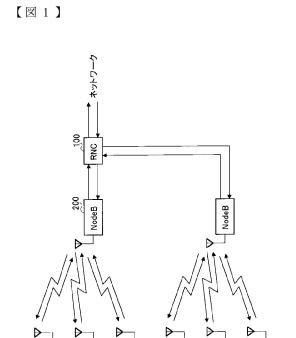
【符号の説明】

- 103 ハンドオーバ制御部
- 104 TPC生成方法選択部
- 251、801 スケジューラ
- 252 バッファ
- 253、257、262 変調部
- 254、258、260、263、802 送信電力制御部
- 255、259、261、264 増幅部
- 256、265 多重部
- 304 バッファ
- 305、306、308 復調部
- 307 誤り検出部
- 3 1 0 S I R 測定部
- 3 1 1 S I R 選択部
- 3 1 2 T P C コマンド生成部
- 701 プライマリ選択部
- 901 切替制御部
- 902 補正值設定部

Ericsson Exhibit 1010 Page 169 핌

Ħ

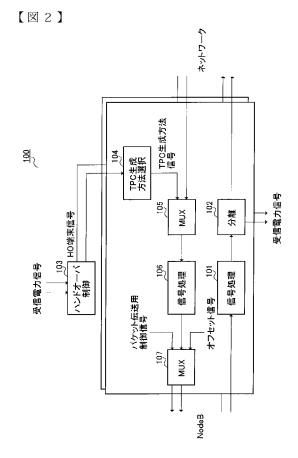
H

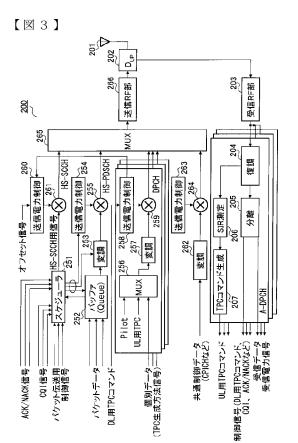


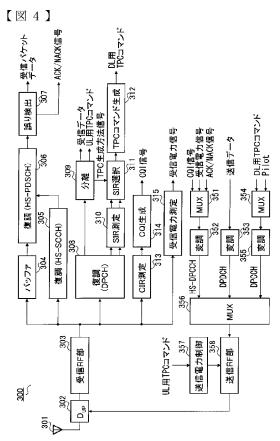
UE

빙

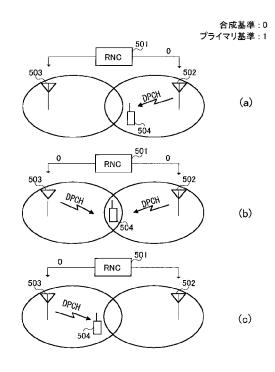
믱

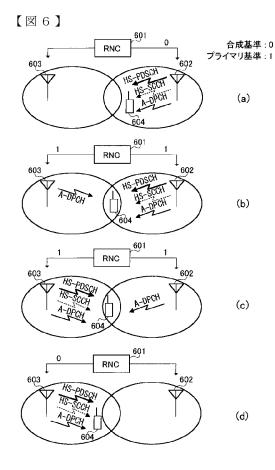


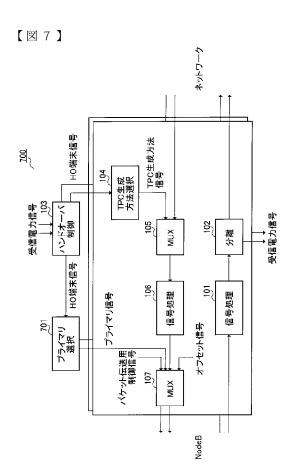


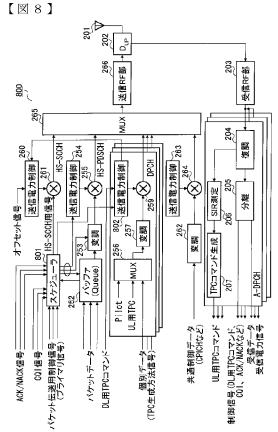


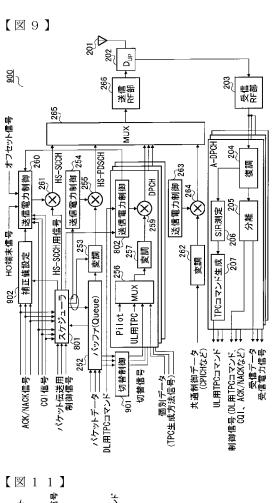
【図5】



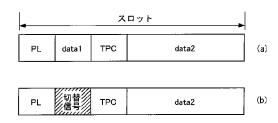




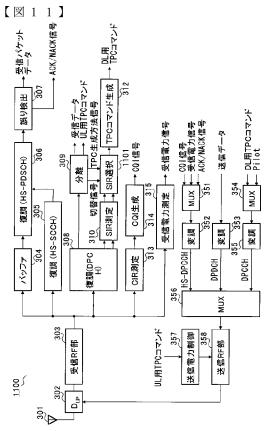


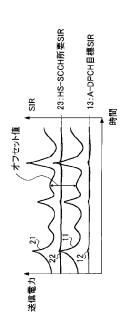




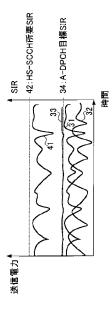








【図13】



フロントページの続き

F ターム(参考) 5K067 AA13 BB41 CC08 CC10 DD27 EE02 EE10 EE16 GG08 HH22 JJ43

(19) 世界知的所有権機関 国際事務局



(43) 国際公開日 2003年2月6日(06.02.2003)

PCT

(10) 国際公開番号 WO 03/010903 A1

(51) 国際特許分類7: H04B 7/26

(21) 国際出願番号: PCT/JP02/07453

(22) 国際出願日: 2002 年7 月23 日 (23.07.2002)

(25) 国際出願の言語: 日本語

(26) 国際公開の言語: 日本語

(30) 優先権データ:

特願2001-223652 2001年7月24日(24.07.2001) JP 特願2001-233872 2001年8月1日(01.08.2001) JP 2001年8月10日(10.08.2001) 特願2001-245100

- (71) 出願人 (米国を除く全ての指定国について): 株式会 社工ヌ・ティ・ティ・ドコモ (NTT DOCOMO, INC.) [JP/JP]; 〒100-6150 東京都 千代田区 永田町二丁目 11番1号 Tokyo (JP).
- (72) 発明者; および
- (75) 発明者/出願人 (米国についてのみ): 奥村 幸彦 (OKU-MURA, Yukihiko) [JP/JP]; 〒100-6150 東京都 千代田区

永田町2丁目11番1号山王パークタワー 株式会 社エヌ·ティ·ティ·ドコモ 知的財産部内 Tokyo (JP). 小川 真資 (OGAWA, Shinsuke) [JP/JP]; 〒100-6150 東 京都 千代田区 永田町2丁目11番1号山王パーク タワー 株式会社エヌ・ティ・ティ・ドコモ 知的財産部 内 Tokyo (JP).

- (74) 代理人: 伊東 忠彦 (ITOH, Tadahiko); 〒150-6032 東京 都 渋谷区 恵比寿 4 丁目 2 0 番 3 号 恵比寿ガーデン プレイスタワー32階 Tokyo (JP).
- (81) 指定国 (国内): AU, CA, CN, JP, KR, SG, US.
- (84) 指定国 (広域): ヨーロッパ特許 (AT, BE, BG, CH, CY, CZ, DE, DK, EE, ES, FI, FR, GB, GR, IE, IT, LU, MC, NL, PT, SE, SK, TR).

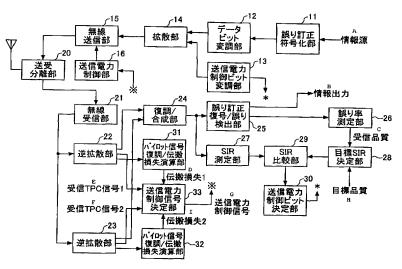
添付公開書類:

国際調査報告書

/続葉有/

(54) Title: TRANSMISSION POWER CONTROL APPARATUS AND METHOD IN A MOBILE COMMUNICATION SYSTEM. MOBILE STATION, AND COMMUNICATION APPARATUS

(54) 発明の名称:移動通信システムにおける送信電力制御装置及び方法並びに移動局及び通信装置



- 15...RADIO TRANSMISSION UNIT
- 14...SPREADING UNIT
- 12...DATA BIT MODULATION UNIT
- 11...ERROR CORRECTION ENCODING UNIT
- A...INFORMATION SOURCE
- 20...TRANSMISSION/RECEPTION ISOLATING UNIT
- 16...TRANSMISSION POWER CONTROL UNIT
- 13...TRANSMISSION POWER CONTROL BIT MODULATION UNIT
- 21...RADIO RECEPTION UNIT
- 24...DEMODULATION/SYNTHESIS UNIT
- 25 .. ERROR CORRECTION DEMODULATION/ERROR DETECTION UNIT B...INFORMATION OUTPUT
- 26...ERROR RATIO MEASUREMENT UNIT
- C...RECEPTION QUALITY
- 22...DESPREADING UNIT
- 31...PILOT SIGNAL DEMODULATION/PROPAGATION LOSS CALCULATION IINTT
- 27...SIR MEASUREMENT UNIT
- 29...SIR COMPARISON UNIT 28...TARGET SIR DECISION UNIT
- D...PROPAGATION LOSS 1
- E...RECEPTION TPC SIGNAL 1
- F...RECEPTION TPC SIGNAL 2
- 33...TRANSMISSION POWER CONTROL SIGNAL DECISION UNIT
- G...TRANSMISSION POWER CONTROL SIGNAL
- 30...TRANSMISSION POWER CONTROL BIT DECISION UNIT
- H...TARGET QUALITY
- I...PROPAGATION LOSS 2
- 23...DESPREADING UNIT
- 32...PILOT SIGNAL DEMODULATION/PROPAGATION LOSS CALCULATION

(57) Abstract: A transmission power control apparatus includes propagation loss calculation means for calculating propagation loss in a radio wave propagation path between a mobile station and each of base stations. Transmission power control information to be used for transmission power control of a mobile station is decided according to

/続葉有/

2文字コード及び他の略語については、定期発行される各PCTガゼットの巻頭に掲載されている「コードと略語のガイダンスノート」を参照。

transmission power control information from a base station obtained at a mobile station and the propagation loss of the radio wave propagation path between each base station and a mobile station. When a reception signal quality is decided to have been lowered than a predetermined quality, an autonomous control procedure functions so that the transmission power is increased according to a predetermined characteristic independently of transmission power control information from another communication apparatus. After synchronization is established in a mobile station for a signal from a base station, the transmission power is controlled from the initial value according to a predetermined characteristic independently of the transmission power control information from the base station.

(57) 要約:

本発明は、移動局と各基地局との間の電波伝送路での伝搬損失を演算する伝搬損失演算手段と、移動局にて得られる各基地局からの送信電力制御情報と、上記伝搬損失演算手段にて演算された各基地局と移動局との間の電波伝送路の伝搬損失とに基づいて移動局の送信電力制御に用いられるべき送信電力制御情報を決定し、受信信号品質が所定の品質より低下したと判定されたときには、送信電力を、他の通信装置からの送信電力制御情報にかかわらず、当該判定時の送信電力値から所定の特性に従って上昇させる自律制御手順を有し、基地局からの信号に対する移動局での同期が確立された後に、基地局からの送信電力制御情報に係わらず、送信電力を、初期値から所定の特性に従って上昇させるように制御することである。

明細書

移動通信システムにおける送信電力制御装置及び方法並びに移動局及び通信装置

5 技術分野

10

本発明は、移動通信システムにおける送信電力制御装置及び方法並びに移動局 及び通信装置に係り、詳しくは、移動通信システムにおける複数の基地局と無線 通信を行う移動局の送信電力制御を行う送信電力制御装置及び方法並びに移動局 及び通信装置、あるいは、他の通信装置と信号の無線送受信を行い、受信信号品 質に基づいて決定した上記他の通信装置での送信電力制御に用いられるべき送信 電力制御情報を送信する通信装置での送信電力を制御する送信電力制御方法及び 装置に関する。

背景技術

または電力維持)を行う。

15 従来、例えば、特開平 9-312609 には、CDMA方式の移動通信システムにおいて、移動局が複数の基地局と無線通信を行ってソフトハンドオーバを行う際の送信電力制御方法が開示されている。

この送信電力制御方法では、ソフトハンドオーバに際して、移動局からの信号を受信する2つの基地局のそれぞれは、受信信号に対して希望波対干渉波及び雑20 音電力比(以下、受信SIR(SIR: Signal to Interference plus noise power Ratio)という)を測定し、その受信SIRが目標SIRに近づくように送信電力制御ビット(電力増加または電力減少を表す)を生成する。そして、その生成された送信電力制御ビットが各基地局から移動局に伝送される。移動局は、当該2つの基地局のそれぞれからの信号に対する受信SIRを測定し、その各基地局の受信SIRを対応する基地局からの送信電力制御ビットの信頼度として考慮しつつ、各基地局からの送信電力制御ビットに基づいて送信電力制御(電力増加、電力減少

具体的には、一方の基地局の受信SIRが所定の基準値以下である場合には、 その基地局からの送信電力制御ビットは信頼度が低いとして無視され、他方の基

5

10

15

20

25

地局からの送信電力ビットに基づいて送信電力制御(電力増加または電力減少)がなされる。また、双方の基地局の受信SIRが所定の基準値以下である場合には、双方の基地局からの送信電力制御ビットの信頼度が低いものとして、そられの送信電力制御ビットにかかわらず、現在の送信電力が維持される。更に、双方の基地局の受信SIRが所定の基準値より大きくなる場合、送信電力がより小さくなるように選択された送信電力制御ビット(電力減少を表す)に基づいて送信電力制御がなされる。

このような移動局での送信電力制御によれば、各基地局から受信される複数の 送信電力制御ビットのうちより信頼性の高い送信電力制御ビットに基づいてより 送信電力が小さくなるように移動局での送信電力制御がなされるので、安定した 通信品質を維持しつつ無駄のない送信電力制御が可能となる。

なお、移動局は、複数の基地局について上記のように測定した各受信SIRを 最大比合成し、その合成にて得られたSIRに基づいて送信電力制御ビットを生 成する。そして、その生成された送信電力制御ビットが移動局から各基地局に伝 送され、各基地局は、移動局から受信される送信電力制御ビットに基づいて送信 電力制御を行う。

上述した移動通信システムにおける移動局での送信電力制御では、各基地局についての受信SIRを対応する基地局からの送信電力制御ビットの信頼度として扱っている。しかし、その受信SIRは、移動局での信号受信品質(上記合成SIR)があるレベルになるように各基地局にて送信電力制御がなされつつ送信された信号に基づいて当該移動局にて測定されるため、常に移動局と各基地局との間の電波伝送路の状態(フェージングの状態、距離など)を忠実に反映したものになっているとは限らない。ソフトハンドオーバに際しては移動する移動局と各基地局との間の電波伝送路の状態(特に、距離)が時々刻々と変化するため、そのような電波伝送路の状態をより忠実に考慮しつつ移動局の送信電力制御を行うことが所望の通信品質を満たしながら移動局の送信電力を低減させるうえで好ましい。

また、従来、CDMA方式の移動通信システムにおいて相互に信号の無線送受信を行う移動局と基地局のそれぞれは、次のようにして送信電力制御を行ってい

る。

5

10

15

20

移動局は、基地局からの受信信号に対する希望波対干渉波及び雑音電力比(以下、受信SIR (Signal to Interference plus noise power ratio)を受信信号品質として測定し、その受信SIRと目標SIRとの差に基づいて送信電力制御ビット(電力増加または送信電力減少を表す)を生成する。そして、移動局は、その送信電力制御ビット(送信電力制御情報)を基地局に送信する。

基地局は、移動局からの送信電力制御ビットに基づいて送信電力を制御する一方、移動局からの受信信号に対する受信SIRを測定し、その受信SIRと目標 SIRとの差に基づいて送信電力制御ビットを生成する。そして、基地局は、その送信電力制御ビットを移動局に送信する。

移動局は、上述したように基地局に送信すべき送信電力制御ビットを生成する と共に、基地局からの送信電力制御ビットに基づいて自局における送信電力を制 御する。

上記のような移動局及び基地局での送信電力制御により、移動局では、基地局での受信SIRが目標SIRに近づくように送信電力の制御がなされる。また、基地局でも、同様に、移動局での受信SIRが目標SIRに近づくように送信電力制御がなされる。このような送信電力制御により、移動局と基地局との間の電波伝送路の状態(距離、フェージングの状態等)が変動しても、移動局及び基地局は、受信信号品質が安定した状態で無駄のない送信電力にて信号の送受信を行うことが可能となる。

移動局及び基地局において上述した送信電力制御が正常になされている場合、 移動局及び基地局では、例えば、図20の正常で示す領域のように、受信SIR が目標SIRを挟む比較的狭い範囲を推移するようになる。しかし、上述したよ うな送信電力制御を行っていても、例えば、図20の異常で示す領域のように、

25 受信SIRが目標SIRに近づくことなく順次低下してしまうことがある。このような現象は、次のような理由に基づくものであると考えられる。

移動局での受信SIRが上記のように低下してしまう場合を例にすると、これは、移動局にて生成された送信電力制御ビットに基づいた基地局での送信電力制御が正常になされていないことである。その理由の一つとして、移動局から上り

5

10

15

20

25

リンクで伝送される送信電力制御ビットの基地局での受信品質が十分ではなく、移動局で生成された送信電力制御ビットの値と異なった値にて基地局での送信電力制御がなされていることが考えられる。このような状況は、移動局から送信電力制御ビットを送信する際の送信電力制御がその送信電力制御ビットの基地局での受信品質を所定レベルに維持できるように必ずしもなされていないことによるものである。

即ち、上記のような状況では、移動局での受信SIRの低下に起因して基地局からの送信電力制御ビットの移動局での受信品質が低下して当該移動局での送信電力制御が正常に行なわれなくなり、その正常でない送信電力制御に起因して移動局からの送信電力制御ビットの基地局での受信品質が低下してしまう。そして、更に、その基地局での送信電力制御ビットの受信品質の低下により基地局での送信電力制御が正常に行なわれなくなって、移動局での受信SIRが益々低下してしまう。このような状況が続くと、移動局と基地局との間の通信が切断される事態に至ってしまうおそれがある。

また、従来、CDMA方式の移動通信システムにおいて、基地局と移動局との間で情報データの伝送を開始する前に、基地局と移動局は、共通制御チャネルを用いて種々の情報(使用する固有拡散符号に関する情報、個別チャネルの信号フォーマットに関する情報等)の送受信を行い、その後、上記各種の情報に基づいて決められた個別チャネルを用いて所定フォーマットによる信号の送受信を行って、双方の局での信号同期をとるようにしている。その同期をとるための処理は、例えば、図21に示す手順に従って行われる。

図21において、基地局200が所定フォーマットによる信号の送信(下り送信)を開始する(①)。この下り送信される信号は、所定のパターンとなる送信電力制御ビット(電力増加または電力減少を表す送信電力制御情報)が含まれる。移動局100は、受信される基地局200からの信号の同期引き込み処理を行う(②)。この同期引き込みの処理により同期が確立(下り同期確立)したことが判定されると(③)、移動局100は、受信される上記所定パターンの送信電力制御ビットに従って送信電力制御を行いつつ所定フォーマットによる信号の送信(上り送信)を開始する(④)。

基地局200は、受信される移動局100からの信号の同期引き込み処理を行う(⑤)。この同期引き込み処理により、当該基地局200での同期が確立される(上り同期確立)(⑥)。基地局200が信号の送信を開始(①)してから当該基地局200での上り同期確立(⑥)がなされるまで、有限の時間を要する。

5 上述したような同期をとるための処理の過程で、移動局100の送信電力制御は、例えば、図22に示すようになされる。

基地局 200 は、当初、移動局 100 からの信号を受信していない状態で、下り送信を開始しなければならないので(図 21 の①参照)、例えば、常に電力増加を表すパターン(例えば、全て「1」のパターン)の送信電力制御ビットを当該信号と共に送信する。移動局 100 は、下り同期確立(図 21 における③)の判定を行った後に、図 22 に示すように、上り送信開始(図 21 における④)の時刻 t1 から、送信電力を上記のような送信電力制御ビット($1,1,1,1,\cdots$)に従って、例えば、伝搬損失等に基づいて決められた初期値 P0 から順次上昇させる。

10

15

20

25

上記送信電力制御ビットに従った送信電力制御周期は、上記移動局100と基地局200にて同期確立がなされるまでに要する時間より非常に短い。そのため、上記送信電力制御ビットに従った送信電力制御により、送信電力値が上昇して最大値Pmaxに達すると、送信電力がその最大値Pmaxに維持される。

このようにして移動局100が最大値Pmax となるように送信電力制御を行いつつ信号を送信する過程で、その信号の基地局200での同期引き込みにより上り同期が確立すると(時刻 t 2)、それ以後、基地局200は、移動局100からの信号に対する希望波対干渉波及び雑音電力比(以下、受信SIR(Signal to Interference plus noise power ratio)という)を受信信号品質として測定し、その受信SIRと別に定められた目標SIRとの差に基づいて送信電力制御ビット(電力増加または電力減少を表す)を生成する。そして、基地局200は、そのように生成された送信電力制御ビットを移動局100に送信(下り送信)する。

上記のように基地局200での上り同期が確立した時点(時刻t2)では、移動局100は最大値Pmaxとなるように送信電力制御を行っているので、当該移動局100からの受信SIRは目標SIRより非常に大きな値となっており(過剰品質)、その上り同期が確立した直後においては、通常、連続的に電力減少を

表す送信電力制御ビット(例えば、「0」)が生成される。

上記のように基地局200での上り同期確立がなされた以後(時刻t2以後)、移動局100は、上記のようにして基地局200にて生成される送信電力制御ビットに基づいて送信電力制御(閉ループ制御)を行いつつ信号の送信を行う(上り送信)。その結果、移動局100の送信電力は、基地局200での受信SIRが目標SIRに維持され得る適正な値に制御される。このような状態において、所定のタイミングにて、移動局100は、情報データを含めた信号を開始する

上記のような基地局200と移動局100との間で情報データの伝送を開始する前における移動局100での送信電力制御方法では、基地局200からの信号の移動局100での下り同期が確立した後(図22における時刻t1後)において、移動局100は、基地局200からの連続的に電力増加を表す送信電力制御ビット(1,1,1,1,…)に基づいて送信電力を急速に上昇させるように制御しつつ信号の送信を行う。このような送信電力制御により、基地局200における移動局100からの信号の受信品質が急速に向上する。このため、基地局200での下り同期確立をより早期に実現することができるようになる。

しかし、基地局200と移動局100との信号の送受信において、移動局100での送信電力は、基地局200での受信信号品質(例えば、受信SIR)が目標品質(例えば、目標SIR)に維持されるものであれば十分である(図22における時刻 t2以降の送信電力値参照)。このように基地局200での受信信号品質が目標品質に維持されるように移動局100での送信電力を制御すれば足りるにもかかわらず、前述したように、移動局100での送信電力を最大値Pmaxに制御したり、その最大値Pmaxに近い値に制御すると、基地局200と移動局100との間で情報データの伝送が開始される直前において移動局100の送信電力が一時的に過剰な値になり、上り回線における無駄な電力消費がなされると共に、基地局200にて無線リソースが無駄に費やされてしまう。

発明の開示

5

10

15

20

25

そこで、本発明の第一の課題は、移動局が複数の基地局と無線通信を行うに際

して、移動局と各基地局との間の電波伝送路の状態をより忠実に考慮して移動局 の送信電力制御を可能にする送信電力制御装置を提供することである。そして、 本発明の第二の課題は、そのような送信電力制御装置にて送信電力制御のなされ る移動局を提供することである。

5 また、本発明の第三の課題は、他の通信装置と信号の無線送受信を行い、受信信号品質に基づいて決定した上記他の通信装置での送信電力制御に用いられるべき送信電力制御情報を送信する通信装置において上記受信信号品質が連続して所定の品質より低下することを防止できるようにした送信電力制御方法及び装置を提供することである。本発明の第四の課題は、そのような送信電力制御装置を備えた通信装置を提供することである。

更に、本発明の第五の課題は、移動局と基地局との間で情報データの伝送が開始される前に、できるだけ早期に同期確立がなされると共に、より無駄のない移動局での送信電力となるように制御が可能な送信電力制御方法及び装置を提供することである。本発明の第六の課題は、そのような送信電力制御方法に従って送信電力の制御がなされる移動局を提供することである。

15

20

25

上記第一の課題を解決するため、本発明は、請求項1に記載されるように、移動通信システムにおいて移動局と無線接続される複数の基地局のそれぞれが受信信号品質に基づいて決定した送信電力制御情報を移動局に送信した際に移動局にて得られる各基地局からの送信電力制御情報に基づいて移動局の送信電力を制御する送信電力制御装置において、各基地局から固定的な送信電力にて送信される所定の信号に基づいて移動局と各基地局との間の電波伝送路での伝搬損失を演算する伝搬損失演算手段と、移動局にて得られる各基地局からの送信電力制御情報と、上記伝搬損失演算手段にて演算された各基地局と移動局との間の電波伝送路の伝搬損失とに基づいて移動局の送信電力制御に用いられるべき送信電力制御情報を決定する送信電力制御情報決定手段とを有するように構成される。

このような送信電力制御装置では、移動局と各基地局との間の電波伝送路の伝搬損失を演算する際の基礎となる各基地局からの所定の信号が固定的な送信電力にて送信されるので、その演算される伝搬損失は、対応する移動局と基地局との間の電波伝送路の状態(距離、フェージング状態など)をより忠実に表す。そし

5

10

15

20

25

て、このような各基地局と移動局との間の電波伝送路の伝搬損失と、移動局にて 得られる各基地局からの送信電力制御情報とに基づいて移動局の送信電力制御に 用いられるべき送信電力制御情報が決定される。

送信電力制御情報を決定する際に、各基地局と移動局との間の電波伝送路の状態を、各状態に応じた重みを付けて考慮するという観点から、本発明は、請求項2に記載されるように、上記送信電力制御装置において、上記送信電力制御情報決定手段は、移動局との間の電波伝送路の伝搬損失がより小さい基地局からの送信電力制御情報に対する重みがより大きくなるように、移動局にて得られる各基地局からの送信電力制御情報に対して重み付けを行って重み補正制御情報を生成する重み補正手段と、該重み補正手段にて得られた各基地局からの送信電力制御情報に対応した重み付け補正情報を合成して合成送信電力制御情報を生成する合成手段とを有し、該合成手段にて得られた合成送信電力制御情報に基づいて移動局の送信電力制御に用いられるべき送信電力制御情報を決定するように構成することができる。

上記各基地局から送信される送信電力制御情報は、電力増加の制御状態を表す 第一の値及び電力減少の制御状態を表す第二の値を取り得る情報であると共に、 移動局が各基地局からの送信電力制御情報を軟判定値として取得する場合、上記 送信電力制御情報決定手段は、請求項3に記載されるように、上記合成手段にて 得られた合成送信電力制御情報の値を所定の閾値を用いて硬判定する硬判定手段 を有し、その硬判定結果に基づいて移動局の送信電力制御に用いられるべき送信 電力制御情報を決定するように構成することができる。

また、できるだけ無駄のない送信電力制御が可能となるという観点から、本発明は、請求項4に記載されるように、上記送信電力制御装置において、上記硬判定手段にて用いられる上記所定の閾値は、各基地局から送信される送信電力制御情報が取り得る第一の値と第二の値との中間値より所定量だけ第一の値寄りの値となるように構成することができる。

このような送信電力制御装置では、上記所定の閾値が所定量だけ電力増加の制御状態を表す第一の値寄りになっているので、合成送信電力制御情報の値は、その閾値を用いた硬判定により、電力増加の制御状態でないと判定され易くなる。

その結果、より低電力での送信電力制御が可能となる。

5

10

15

20

25

上記各基地局から送信される送信電力制御情報は、電力増加の制御状態を表す 第一の値及び電力減少の制御状態を表す第二の値を取り得る情報であると共に、 移動局が各基地局からの送信電力制御情報を軟判定値として取得する場合、より 細かい送信電力制御が可能となるという観点から、上記送信電力制御情報決定手 段は、請求項5に記載されるように、上記合成手段にて得られた合成送信電力情 報の値を第一の閾値を用いて硬判定する第一の硬判定手段と、上記合成送信電力 制御情報の値を上記第一の閾値と異なる第二の閾値を用いて硬判定する第二の硬 判定手段と、上記第一の硬判定手段での判定結果及び上記第二の硬判定手段での 判定結果に基づいて、電力増加の制御状態を表す第一の制御情報、電力減少の制 御状態を表す第二の制御情報及び電力維持の制御状態を表す第三の制御情報のい ずれかを生成する制御情報生成手段とを有し、該制御情報生成手段にて生成され た制御情報を移動局の送信電力制御に用いられるべき送信電力制御情報として決 定するように構成することができる。

このような送信電力制御装置では、合成送信電力制御情報の値は、第一及び第二の閾値の双方より大きくなる場合、その双方より小さくなる場合、第一の閾値と第二の閾値の間の値となる場合がある。それらの場合を上記第一の制御状態、第二の制御状態及び第三の制御状態に対応付けることができる。

移動局との間の電波伝送路の状態が特に良好でない基地局からの送信電力制御情報を移動局の送信電力制御に用いるべき送信電力制御情報を決定する際に考慮しないようにできるという観点から、本発明は、請求項6に記載されるように、上記送信電力制御装置において、上記送信電力制御情報決定手段は、移動局にて得られる各基地局からの送信電力制御情報から、上記伝搬損失演算手段にて演算された移動局との間の電波伝送路の伝搬損失が最小となる基地局からの送信電力制御情報を選択する選択手段を有し、該選択手段にて選択された送信電力制御情報に基づいて移動局の送信電力制御に用いられるべき送信電力制御情報を決定するように構成することができる。

. 請求項3乃至5と同様に、上記送信電力制御情報決定手段は、請求項7乃至9 に記載されるように構成することができる。

5

10

15

20

25

また、無駄のない送信電力制御が可能となるという観点から、本発明は、請求項10に記載されるように、上記送信電力制御装置において、上記送信電力制御情報決定手段は、移動局との間の電波伝送路の伝搬損失がより小さい基地局からの送信電力制御情報に対する重みがより大きくなるように、移動局にて得られる各基地局からの送信電力制御情報に対して重み付けを行って重み補正制御情報を生成する重み補正手段と、重み補正手段にて得られた各基地局からの送信電力制御情報に対応した該重み補正制御情報のうちから電力減少の制御状態を表す送信電力制御情報により近い補正情報が優先されるように決められた重み補正制御情報に基づいて制御情報を生成する制御情報生成手段とを有し、該制御情報生成手段にて生成された制御情報を移動局の送信電力制御に用いられるべき送信電力制御情報として決定するように構成することができる。

また、上記各基地局から送信される送信電力制御情報は、電力増加の制御状態を表す第一の値及び電力減少の制御状態を表す第二の値を取り得る情報であると共に、移動局が各基地局からの送信電力制御情報を軟判定値として取得する場合、上記制御情報生成手段は、請求項11に記載されるように、上記重み補正手段にて得られた各基地局からの送信電力制御情報に対応した重み補正制御情報の値を所定の閾値を用いて硬判定する硬判定手段と、各基地局からの送信電力制御情報に対応した硬判定結果のいずれかを電力減少の制御状態を表す硬判定結果が優先されるように選択する選択手段とを有し、該選択手段にて選択された硬判定結果に基づいて制御情報を生成するように構成することができる。

上述したように、移動局との間の電波伝送路の良好な基地局からの送信電力制御情報を優先的に考慮すると共に、無駄のない送信電力を可能にするという観点から、本発明は、請求項12に記載されるように、上記送信電力制御装置において、上記送信電力制御決定手段は、上記伝搬損失演算手段にて演算された各伝搬損失が所定の伝搬損失より小さいか否かを判定する伝搬損失判定手段と、該伝搬損失判定手段にて上記所定の伝搬損失より小さいと判定された伝搬損失が1つである場合、その判定された伝搬損失に対応した基地局からの送信電力制御情報に基づいて制御情報を生成し、上記伝搬損失判定手段にて上記所定の伝搬損失より小さいと判定された伝搬損失が複数となる場合、その複数の伝搬損失に対応した

各基地局からの送信電力制御情報のうちから電力減少の制御状態を表す送信電力制御情報により近い送信電力制御情報が優先されるように決められた送信電力制御情報を生成し、更に、上記伝搬損失判定手段にて全ての伝搬損失が上記所定の伝搬損失より小さくないと判定された場合、各基地局からの送信電力制御情報のうちから電力減少の制御状態を表す送信電力制御情報により近い送信電力制御情報が優先されるように決められた送信電力制御情報に基づいて制御情報を生成する制御情報生成手段とを有し、該制御情報生成手段にて生成された制御情報を移動局の送信電力制御に用いられるべき送信電力制御情報として決定するように構成することができる。

5

10 上記第一の課題を解決するため、本発明は、請求項13に記載されるように、 移動通信システムにおいて移動局と無線接続される複数の基地局のそれぞれが受 信信号品質に基づいて決定した送信電力制御情報を移動局に送信した際に移動局 にて得られる各基地局からの送信電力制御情報に基づいて移動局の送信電力を制 御する送信電力制御装置において、各基地局から固定的な送信電力にて送信され る所定の信号に基づいて移動局と各基地局との間の電波伝送路での伝搬損失を演 15 算する伝搬損失演算手段と、移動局でのフェージングの状態を測定するフェージ ング測定手段と、該フェージング測定手段にて測定された移動局でのフェージン グの状態が所定の状態より良好であるか否かを判定するフェージング状態判定手 段と、該フェージング状態判定手段にて移動局でのフェージングの状態が所定の 20 状態より良好であると判定されたときに第一の送信電力制御情報決定手段を有効 にし、該フェージング状態判定手段にて移動局でのフェージングの状態が所定の 状態より良好でないと判定されたときに第二の送信電力制御情報決定手段を有効 にする切換え制御手段とを有し、上記第一の送信電力制御情報決定手段は、移動 局との間の電波伝送路の伝搬損失がより小さい基地局からの送信電力制御情報に 25 対する重みがより大きくなるように、移動局にて得られる各基地局からの送信電 力制御情報に対してを重み付けを行って重み補正制御情報を生成する重み補正手 段と、該重み補正手段にて得られた各基地局からの送信電力制御情報に対応した 該重み補正制御情報を合成して合成送信電力制御情報を生成する合成手段とを有 し、該合成手段にて得られた合成送信電力制御情報に基づいて移動局の送信電力

5

10

15

20

25

制御に用いられるべき送信電力制御情報を決定するようにし、上記第二の送信電力制御情報決定手段は、移動局にて得られる各基地局からの送信電力制御情報から、上記伝搬損失演算手段にて演算された移動局との間の電波伝送路の伝搬損失が最小となる基地局からの送信電力制御情報を選択する選択手段を有し、該選択手段にて選択された送信電力制御情報に基づいて移動局での送信電力制御に用いられるべき送信電力制御情報を決定するように構成される。

このような送信電力制御装置では、移動局でのフェージングの状態が所定の状態より良好な場合、各基地局と移動局との間の電波伝送路の状態をより忠実に表す伝搬損失と、移動局にて得られる各基地局からの送信電力制御情報とに基づいて移動局の送信電力制御に用いられるべき送信電力制御情報が決定される。一方、移動局でのフェージングの状態が所定の状態より良好でない場合、移動局との間の電波伝送路での伝搬損失が最小となる基地局からの送信電力制御情報に基づいて移動局での送信電力制御に用いられるべき送信電力制御情報が決定されるので、移動局との間の電波伝送路の状態が特に良好でない基地局からの送信電力制御情報は、移動局の送信電力制御に用いるべき送信電力制御情報を決定する際に考慮されなくなる。

更に、上記第一の課題を解決するため、本発明は、請求項14に記載されるように、移動通信システムにおいて移動局と無線接続される複数の基地局のそれぞれが受信信号品質に基づいて決定した送信電力制御情報を移動局に送信した際に移動局にて得られる各基地局からの送信電力制御情報に基づいて移動局の送信電力を制御する送信電力制御装置において、各基地局から固定的な送信電力にて送信される所定の信号に基づいて移動局が無線接続すべき基地局を決定するために用いられる移動局と各基地局との間の伝送路品質を測定する伝送路品質測定手段と、移動局にて得られる各基地局からの送信電力制御情報と、上記伝送路品質測定手段と、移動局にて得られた移動局と各基地局との間の伝送路品質とに基づいて移動局の送信電力制御に用いられるべき送信電力制御情報を決定する送信電力制御情報決定手段とを有するように構成される。

このような送信電力制御装置では、各基地局と移動局との間の電波伝送路の状態をより忠実に表す伝送路品質と、移動局にて得られる各基地局からの送信電力

5

10

15

20

25

制御情報とに基づいて移動局の送信電力制御に用いられるべき送信電力制御情報 が決定される。更に、上記のように測定される移動局と各基地局との間の伝送路 品質は、もともと移動局が無線接続すべき基地局を決定するために用いられるも のであり、当該送信電力制御装置の構成を簡略化することが可能となる。

上記各基地局から固定的な送信電力にて送信される所定の信号に基づいて測定される伝送路品質は、移動局と各基地局間の距離、フェージングの状態などを表し得るものであって、移動局が無線接続すべき基地局を決定するために用いられるものであれば特に限定されず、例えば、伝搬損失、移動局での該所定の信号の受信レベル及び該所定の信号に基づいて測定される希望波対干渉波及び雑音電力比(受信SIR (SIR: Signal to Interference plus noise power Ratio))のいずれであってもよい。

また、上記第一の課題を解決するため、本発明は、請求項15に記載されるよ うに、移動通信システムにおいて移動局と無線接続される複数の基地局のそれぞ れが受信信号品質に基づいて決定した電力増加の制御状態を表す第一の値及び電 力減少の制御状態を表す第二の値を取り得る情報となる送信電力制御情報を移動 局に送信した際に移動局にて得られる各基地局からの送信電力制御情報の軟判定 値に基づいて移動局の送信電力を制御する送信電力制御装置において、各基地局 から固定的な送信電力にて送信される所定の信号に基づいて移動局と各基地局と の間の伝送路品質を測定する伝送路品質測定手段と、移動局にて得られる各基地 局からの送信電力制御情報の軟判定値と、上記伝送路品質測定手段にて測定され た各基地局と移動局との間の伝送路品質に基づいて移動局の送信電力制御に用い られるべき送信電力制御情報を決定する送信電力制御情報決定手段とを有し、該 送信電力制御手段は、移動局との間の伝送路品質がより良好な基地局からの送信 電力制御情報に対する重みがより大きくなるように、移動局にて得られる各基地 局からの送信電力制御情報の軟判定値に対して重み付けを行って重み補正制御情 報を生成する重み補正手段と、該重み補正手段にて得られた各基地局からの送信 電力制御情報に対応した該重み補正制御情報を合成して合成送信電力制御情報を 生成する合成手段と、該合成手段にて得られた合成送信電力制御情報の値を、各 基地局から送信される送信電力制御情報が取り得る第一の値と第二の値との中間

5

20

25

値より所定量だけ第一の値寄りの値となる閾値を用いて硬判定する硬判定手段とを有し、その硬判定結果に基づいて移動局の送信電力制御に用いられるべき送信電力制御情報を決定するように構成される。

上記各基地局から固定的な送信電力にて送信される所定の信号に基づいて測定される移動局と各基地局との間の伝送路品質は、移動局と各基地局間の距離、フェージングの状態などを表し得るものであれば特に限定されず、例えば、伝搬損失、移動局での該所定の信号の受信レベル及び該所定の信号に基づいて測定される希望波対干渉波及び雑音電力比(受信SIR(SIR:Signal to Interference plus noise power Ratio))のいずれであってもよい。

10 更に、上記第一の課題を解決するため、本発明は、請求項16に記載されるように、移動通信システムにおいて移動局と無線接続される複数の基地局のそれぞれが受信信号品質に基づいて決定した電力増加の制御状態を表す第一の値及び電力減少の制御状態を表す第二の値を取り得る情報となる送信電力制御情報を移動局に送信した際に移動局にて得られる各基地局からの送信電力制御情報の軟判定 15 値に基づいて移動局の送信電力を制御する送信電力制御装置において、

各基地局から固定的な送信電力にて送信される所定の信号に基づいて移動局と各基地局との間の伝送路品質を測定する伝送路品質測定手段と、移動局にて得られる各基地局からの送信電力制御情報の軟判定値と、上記伝送路品質測定手段にて測定された各基地局と移動局との間の伝送路品質に基づいて移動局の送信電力制御に用いられるべき送信電力制御情報を決定する送信電力制御情報決定手段とを有し、該送信電力制御手段は、移動局との間の伝送路品質がより良好な基地局からの送信電力制御情報に対する重みがより大きくなるように、移動局にて得られる各基地局からの送信電力制御情報の軟判定値に対して重み付けを行って重み補正制御情報を生成する重み補正手段と、該重み補正手段にて得られた各基地局からの送信電力制御情報に対応した該重み補正制御情報を合成して合成送信電力制御情報を生成する合成手段と、該合成手段にて得られた合成送信電力制御情報の値を第一の関値を用いて硬判定する第一の硬判定手段と、上記合成送信制御情報の値を上記第一の関値と異なる第二の関値を用いて硬判定する第二の硬判定手段にの利定手段での判定手段での判定手段での判定手段での判定手段での判定手段での判定手段での判定手段での判定手段での判定手段での判定手段での判定手段での判定手段での判定手段での判定手段での判定手段での判定手段での判定手段での判定手段に

5

10

15

20

25

基づいて、電力増加の制御情報を表す第一の制御情報、電力減少の制御状態を表す第二の制御情報及び電力維持の制御状態を表す第三の制御情報のいずれかを生成する制御情報生成手段とを有し、該制御情報生成手段にて生成された制御情報を移動局の送信電力制御に用いられるべき送信電力制御情報として決定するように構成される。

また、上記第一の課題を解決するため、本発明は、請求項17に記載されるよ うに、移動通信システムにおいて移動局と無線接続される複数の基地局のそれぞ れが受信信号品質に基づいて決定した送信電力制御情報を移動局に送信した際に 移動局にて得られる各基地局からの送信電力制御情報に基づいて移動局の送信電 力を制御する送信電力制御装置において、各基地局から固定的な送信電力にて送 信される所定の信号に基づいて移動局と各基地局との間の伝送路品質を測定する 伝送路品質測定手段と、移動局でのフェージングの状態を測定するフェージング 測定手段と、該フェージング測定手段にて測定された移動局でのフェージングの 状態が所定の状態より良好であるか否かを判定するフェージング状態判定手段と 、該フェージング状態判定手段にて移動局でのフェージングの状態が所定の状態 より良好であると判定されたときに第一の送信電力制御情報決定手段を有効にし 、該フェージング状態判定手段にて移動局でのフェージングの状態が所定の状態 より良好でないと判定されたときに第二の送信電力制御情報決定手段を有効にす る切換え制御手段とを有し、上記第一の送信電力制御情報決定手段は、移動局と の間の伝送路品質がより良好な基地局からの送信電力制御情報に対する重みがよ り大きくなるように、移動局にて得られる各基地局からの送信電力制御情報に対 して重み付けを行って重み補正制御情報を生成する重み補正手段と、該重み補正 手段にて得られた各基地局からの送信電力制御情報に対応した該重み補正制御情 報を合成して合成送信電力制御情報を生成する合成手段とを有し、該合成手段に て得られた合成送信電力制御情報に基づいて移動局の送信電力制御に用いられる べき送信電力制御情報を決定するようにし、上記第二の送信電力制御情報決定手 段は、移動局にて得られる各基地局からの送信電力制御情報から、上記伝送路品 質測定手段にて測定された移動局との間の伝送路品質が最良となる基地局からの 送信電力制御情報を選択する選択手段を有し、該選択手段にて選択された送信電

5

10

15

20

25

力制御情報に基づいて移動局での送信電力制御に用いられるべき送信電力制御情報を決定するように構成される。

上記第二の課題を解決するため、本発明は、請求項18に記載されるように、 移動通信システムにおいて複数の基地局と無線接続され得る移動局において、複数の基地局からの信号を合成する信号合成手段と、該信号合成手段にて得られた合成信号から下り伝送情報を復元する情報復元手段と、上記信号合成手段にて得られた合成信号の受信品質を演算する受信品質演算手段と、該受信品質演算手段にて演算された受信品質に基づいて各基地局の送信電力を制御するための送信電力制御情報を生成する送信電力制御情報生成手段と、該送信電力制御情報生成手段にて生成された送信電力制御情報を各基地局に送信する送信電力制御情報送信手段と、前述した送信電力制御装置のいずれかとを有するように構成される。

上記第三の課題を解決するため、本発明は、請求項25に記載されるように、他の通信装置と信号の無線送受信を行い、受信信号品質に基づいて決定した上記他の通信装置での送信電力制御に用いられるべき送信電力制御情報を送信する通信装置での送信電力を上記他の通信装置からの所定の情報に基づいて制御する送信電力制御方法において、上記受信信号品質が所定の品質より低下したか否かを判定する品質判定手順と、該品質判定手順により当該受信信号品質が所定の品質より低下したと判定されたときに、送信電力を、上記他の通信装置からの所定の情報にかかわらず、当該判定時の送信電力値から所定の特性に従って上昇させる自律制御手順とを有するように構成される。

このような送信電力制御方法では、通信装置での受信信号品質が所定の品質より低下すると、当該通信装置において送信電力が、上記他の通信装置からの所定の情報にかかわらず、所定の特性に従って自律的に上昇させられる。

このように当該通信装置での送信電力が上昇されることにより、受信信号品質に基づいて決定される他の通信装置での送信電力制御に用いられるべき送信電力制御情報を送信した際に、当該送信電力制御情報の上記他の通信装置での受信品質が改善される。その結果、上記他の通信装置は、その品質の改善された送信電力制御情報に基づいて送信電力制御を行えるようになる。

上記受信信号品質は、他の通信装置から送信制御がなされつつ送信される信号

5

10

15

20

25

の当該通信装置での受信品質を表すものであれば、どのような情報によっても表すことができ、例えば、その信号の受信レベルであっても、その信号と干渉波として作用する他の信号や雑音との比を表すSIR(Signal to Interference plus noise power ratio)であってもよい。

また、上記送信電力を上昇させるための所定の特性は、上記判定時の送信電力値より低下しなければ、どのような特性であってもよく、ある傾きをもって徐々に上昇する特性であっても、ある値までステップ状に上昇させた後に、その値を維持するような特性であってもよい。更に、徐々に上昇させる過程で一時的に電力値が低下しても、その低下後の電力値が上記判定時の電力値より小さくならなければよい。

当該通信装置の送信電力制御に用いられる上記他の通信装置からの所定の情報は、上記他の通信装置から当該通信装置の送信電力制御に用いられる情報として伝送される情報であれば特に限定されず、上記他の通信装置にて測定された当該通信装置からの信号の受信品質に基づいて作成した送信電力制御情報であっても、上記他の通信装置において測定された当該通信装置からの信号の受信品質に関する情報であっても、更に、他の情報であってもよい。

上記通信装置が、受信信号品質値が目標受信品質値に近づくように決定した送信電力制御情報を他の通信装置に送信するものである場合、容易に受信品質の状態を判定できるという観点から、請求項26に記載されるように、上記品質判定手順は、上記受信信号品質値が第一の閾値より低下したか否かを判定する第一の閾値判定手順を有し、上記第一の閾値判定手順にて上記受信信号品質値が上記第一の閾値より低下していると判定されたときに、上記受信信号品質が所定の品質より低下したと判定するように構成することができる。

また、同様の観点から、請求項27に記載されるように、上記品質判定手順は、上記目標受信品質値から上記受信品質値を減算して差分値を演算する差分値演算手順と、上記差分値演算手順にて演算された当該差分値が第二の閾値以上となるか否かを判定する第二の閾値判定手順とを有し、上記第二の閾値判定手順にて上記差分値が上記第二の閾値以上となると判定されたときに、上記受信信号品質が所定の品質より低下したと判定するように構成することができる。

5

10

15

20

25

更に、上記通信装置が、受信信号品質値が所定のパラメータに従って制御される目標受信品質値に近づくよう決定した送信電力制御情報を他の通信装置に送信するものである場合、上記と同様の観点から、請求項28に記載されるように、上記品質判定手順は、上記受信信号品質値が第一の閾値より低下したか否かを判定する第一の閾値判定手順と、上記目標受信品質値から上記受信品質値を減算して差分値を演算する差分値演算手順と、上記差分値演算手順にて演算された当該差分値が第二の閾値以上となるか否かを判定する第二の閾値判定手順と、上記第一の閾値判定手順にて上記受信信号品質値が上記第一の閾値より低下していると判定されたとき、または、上記第二の閾値判定手順にて上記差分値が上記第二の閾値以上であると判定されたときに、上記受信信号品質が所定の品質より低下したと判定するように構成することができる。

上記目標受信品質値の制御の基礎となる所定のパラメータは、特に限定されず、目標受信品質値が固定値ではなくその制御により変化する場合に、上記構成は有効となる。上記所定のパラメータは、例えば、通信装置にて得られる受信信号に含められた伝送情報の誤り率などを用いることができる。

上記自律制御手順は、例えば、請求項29に記載されるように、上記所定の特性に従って送信電力を上昇させる自律送信電力制御情報を生成する手順と、上記品質判定手順により上記受信信号品質が所定の品質より低下したと判定されたときに、上記他の通信装置からの送信電力制御情報に基づいた送信電力制御から上記自律送信電力制御情報に基づいた送信電力制御に切換える制御切換え手順とを有するように構成することができる。

受信信号品質の改善がなされないまま無駄な送信電力上昇制御が行なわれることを防止するという観点から、本発明は、請求項30に記載されるように、上記各送信電力制御方法において、上記自律制御手順は、上記所定の特性に従って送信電力を上昇させる過程で、その送信電力の上昇量が所定量に達したか否かを判定する判定手順と、該判定手順にてその送信電力の上昇量が所定量に達したと判定されたときに、上記所定の特性に従って送信電力を上昇させることを停止させる自律制御停止手順とを有するように構成することができる。

上記第三の課題を解決するため、本発明は、請求項31に記載されるように、

他の通信装置と信号の無線送受信を行い、受信信号品質に基づいて決定した上記 他の通信装置での送信電力制御に用いられるべき送信電力制御情報を送信する通 信装置での送信電力を上記他の通信装置からの所定の情報に基づいて制御する送 信電力制御装置において、上記受信信号品質が所定の品質より低下したか否かを 判定する品質判定手段と、該品質判定手段により当該受信信号品質が所定の品質 より低下したと判定されたときに、送信電力を、上記他の通信装置からの所定の 情報にかかわらず、当該判定時の送信電力値から所定の特性に従って上昇させる 自律制御手段とを有するように構成される。

5

20

また、上記第四の課題は、請求項37に記載されるように、他の通信装置と信 10 号の無線送受信を行い、受信信号品質に基づいて決定した上記他の通信装置での 送信電力制御に用いられるべき送信電力制御情報を送信する送信電力制御情報送 信手段と、

上記他の通信装置からの所定の情報に基づいて送信電力を制御する制御手段と

15 請求項31乃至36いずれか記載の送信電力制御装置を有する通信装置にて解 決される。

更に、上記第五の課題を解決するため、本発明は、請求項39に記載されるように、移動通信システムにおける基地局と移動局との間で情報データの伝送が開始される前において、基地局から移動局での送信電力制御に用いられるべき送信電力制御情報を送信すると共に基地局と移動局との間で信号を送受信して同期をとるための処理がなされる際に移動局での送信電力を制御する送信電力制御方法において、基地局からの信号に対する移動局での同期が確立された後に、基地局からの送信電力制御情報に係わらず、送信電力を、初期値から所定の特性に従って上昇させるように制御する自律制御手順を有するように構成される。

25 このような送信電力制御方法では、移動局と基地局との間で情報データの伝送が開始される前において、基地局と移動局との間で信号を送受信して同期をとるための処理がなされる際に、移動局では、基地局からの送信電力制御情報に係わらず、送信電力が初期値から所定の特性に従って上昇するように制御される。

上記所定の特性は、基地局からの送信電力制 f 1 御情報が急激に送信電力を上

5

10

15

25

昇させる特性を表すものであったとしても、その送信電力制御情報と関係なく、 同期確立がより早期に行えると共に、より無駄のない送信電力制御が行えるとい う観点から決めることができる。この所定の特性は、上記初期値より送信電力が 低下することがなければ、上記観点に従って任意に決めることができ、徐々に上 昇する特性であっても、ある値までステップ状に上昇させた後に、その値を維持 するような特性であってもよい。

特に、本発明は、請求項40に記載されるように、上記送信電力制御方法において、上記自律制御手順は、上記基地局からの送信電力制御情報に基づいた送信電力制御による送信電力の変化より緩やかに変化する特性に従って送信電力を上昇させるように制御するように構成することができる。

上記自律制御手順に従った送信電力制御の停止時期にて送信電力制御の切換えをスムーズに行うようにするという観点から、本発明は、請求項41に記載されるように、上記送信電力制御方法において、上記自律制御手順による送信電力の制御が開始された後に、当該自律制御手順による送信電力の制御を停止させるべき所定の条件が満足されたか否かを判定する自律制御停止条件判定手順と、該自律制御停止条件判定手順によって上記所定の条件が満足されたと判定されたときに、上記自律制御手順による送信電力の制御から上記基地局からの送信電力制御情報に基づいた送信電力の制御に切換える制御切換え手順とを有するように構成することができる。

20 上記のような送信電力制御方法では、上記所定の条件が満足されたとの判定時 に、自律制御手順に従った送信電力の制御から基地局からの送信電力制御情報に 基づいた送信電力の制御に切替わる。

上記自律制御手順による送信電力の制御を停止させるべき所定の条件は、基地 局からの情報に係わりなく移動局にて判断できる条件であっても、基地局からの 情報に基づいて移動局にて判断できる条件であってもよい。

前者の場合、より簡易にその停止時期を判定できるという観点から、本発明は、請求項42に記載されるように、上記送信電力制御方法において、上記自律制御停止条件判定手順は、上記自律制御手順による送信電力の制御が開始されてから所定時間が経過したか否かを判定し、上記自律制御手順による送信電力の制御

5

10

15

20

25

が開始されてから上記所定時間が経過したとの判定を上記所定の条件が満足されたとの判定とするように構成することができる。

また、後者の場合、本発明は、請求項43に記載されるように、上記送信電力制御方法において、上記基地局は、当該基地局での同期が確立される前では、所定の送信電力制御情報を送信し、上記移動局からの信号に基づいて当該基地局での同期が確立された後では、移動局から送信される信号の受信品質に基づいて決められる閉ループ送信電力制御情報を送信するようにし、上記自律制御停止条件判定手順は、上記基地局から受信される送信電力制御情報が、上記所定の送信電力制御情報から閉ループ送信電力制御情報に変わったか否かを判定する制御情報変更判定手順を有し、該制御情報変更判定手順にてなされる上記基地局から受信される送信電力制御情報が上記所定の送信電力制御情報から閉ループ送信電力制御情報に変わったとの判定を上記所定の条件が満足されたとの判定とするように構成することができる。

基地局から送信される所定の送信電力制御情報が正しく移動局にて受信されない場合に、基地局からの送信電力制御情報が閉ループ送信電力制御情報に変わったと誤って判定される可能性を低減するという観点から、本発明は、請求項44に記載されるように、上記送信電力制御方法において、上記自律制御停止条件判定手順は、上記自律制御手順による送信電力制御が開始されたから所定時間が経過したか否かを判定する開始タイミング判定手順を有し、該開始タイミング判定手順にて上記自律制御手順による送信電力制御が開始されてから上記所定時間が経過したと判定されたときに、上記制御情報変更判定手順に従った判定を開始するように構成することができる。

このような送信電力制御方法では、上記自律制御手順による送信電力制御が開始されてから少なくとも上記所定時間は、基地局からの送信電力制御情報が閉ループ送信電力制御であると判定されることはない。

上記第五の課題を解決するため、本発明は、請求項45に記載されるように、 移動通信システムにおける基地局と移動局との間で情報データの伝送が開始され る前において、基地局から移動局での送信電力制御に用いられるべき送信電力制 御情報を送信すると共に基地局と移動局との間で信号を送受信して同期をとるた

5

10

15

20

25

めの処理がなされる際に移動局での送信電力を制御する送信電力制御方法において、基地局からの信号に対する移動局での同期が確立された後に、該基地局からの送信電力制御情報に基づいて生成される当該送信電力制御情報に基づいた送信電力制御による送信電力の変化より緩やかに変化する特性に従って送信電力を制御するための緩特性送信電力制御情報に基づいて送信電力を制御する緩特性送信電力制御手順を有するように構成される。

このような送信電力制御方法では、移動局と基地局との間で情報データの伝送が開始される前において、基地局と移動局との間で信号を送受信して同期をとるための処理がなされている際に、移動局では、基地局からの送信電力制御情報に基づいて生成される緩特性送信電力制御情報に基づいて送信電力の制御がなされる。これにより、基地局からの送信電力制御情報が急激に送信電力を変化させる特性を表すものであったとしても、その特性より緩やかに変化する特性にて移動局での送信電力を制御することができる。

上記緩特性送信電力制御情報は、基地局からの送信電力制御情報に基づいて生成されたものであれば特に限定されず、例えば、その送信電力制御情報から部分的に抽出された情報に基づいて作成されたものであっても、また、その送信電力制御情報を細分化して得られる各部分の平均的な情報に基づいて作成されたものであってもよい。

また、上記緩特性送信電力制御手順に従った送信電力制御の停止時期にて送信電力制御の切換えをスムーズに行うようにするという観点から、本発明は、請求項46に記載されるように、上記送信電力制御方法において、上記緩特性送信電力制御手順による送信電力制御が開始された後に、当該緩特性送信電力制御手順による送信電力制御を停止させるべき所定の条件が満足されたか否かを判定する緩特性送信電力制御停止判定手順と、該緩特性送信電力制御停止判定手順によって上記所定の条件が満足されたと判定されたときに、上記緩特性送信電力制御手順による送信電力の制御から上記基地局からの送信電力制御に基づいた送信電力の制御に切換える制御切換え手順とを有するように構成することができる。

更に、上記第一の課題を解決するため、本発明は、請求項47に記載されるように、移動通信システムにおける基地局と移動局との間で情報データの伝送が開

5

10

15

20

始される前において、基地局から移動局での送信電力制御に用いられるべき送信電力制御情報を送信すると共に基地局と移動局との間で信号を送受信して同期をとるための処理がなされる際に移動局での送信電力を制御する送信電力制御装置において、基地局からの信号に対する移動局での同期が確立された後に、基地局からの送信電力制御情報に係わらず、送信電力を、初期値から所定の特性に従って上昇させるように制御する自律制御手段を有するように構成される。

また、上記第五の課題を解決するため、本発明は、請求項53に記載されるように、移動通信システムにおける基地局と移動局との間で情報データの伝送が開始される前において、基地局から移動局での送信電力制御に用いられるべき送信電力制御情報を送信すると共に基地局と移動局との間で信号を送受信して同期をとるための処理がなされる際に移動局での送信電力を制御する送信電力制御装置において、基地局からの信号に対する移動局での同期が確立された後に、該基地局からの送信電力制御情報に基づいて生成される当該送信電力制御情報に基づいた送信電力制御情報に基づいた送信電力制御情報に基づいた送信電力制御する送信電力の変化より緩やかに変化する特性に従って送信電力を制御するための緩特性送信電力制御情報に基づいて送信電力を制御する緩特性送信電力制御手段を有するように構成される。

上記第六の課題を解決するため、本発明は、請求項55に記載されるように、 送信電力制御に用いられるべき送信電力制御情報を送信する基地局に対して情報 データの伝送を行う前において、基地局との間で信号を送信して同期をとるため の処理がなされる際に送信電力を制御する送信電力制御装置を有する移動局にお いて、上記送信電力制御装置は、基地局からの信号に対する当該移動局での同期 が確立された後に、基地局からの送信電力制御情報に係わらず、送信電力を、初 期値から所定の特性に従って上昇させるように制御する自律制御手段を有するよ うに構成される。

25 更に、上記第六の課題を解決するため、本発明は、請求項57に記載されるように、送信電力制御に用いられるべき送信電力制御情報を送信する基地局に対して情報データの伝送を行う前において、基地局との間で信号を送信して同期をとるための処理がなされる際に送信電力を制御する送信電力制御装置を有する移動局において、上記送信電力制御装置は、基地局からの信号に対する移動局での同

期が確立された後に、該基地局からの送信電力制御情報に基づいて生成される当該送信電力制御情報に基づいた送信電力制御による送信電力の変化より緩やかに変化する特性に従って送信電力を制御するための緩特性送信電力制御情報に基づいて送信電力を制御する緩特性送信電力制御手段を有するように構成される。

5

なお、本発明の他の目的、特徴、利点は、添付図面と共になされる以下の詳細 な説明にて、明らかにされる。

図面の簡単な説明

10 図1は、本発明の実施の形態に係る送信電力制御方法が適用される移動通信システムにおけるソフトハンドオーバのモデル例を示す図である。

図2は、本発明の実施の形態に係る送信電力制御方法に従って送信電力制御のなされる移動局の構成例を示すブロック図である。

図3は、図2に示す移動局における送信電力制御信号決定部の第一の構成例を15 示すブロック図である。

図4は、硬判定部の構成例を示すブロック図である。

図5は、図4に示す演算部での演算論理の一例を示す図である。

図6は、図2に示す移動局における送信電力制御信号決定部の第二の構成例を示すブロック図である。

20 図7は、図2に示す移動局における送信電力制御信号決定部の第三の構成例を示すブロック図である。

図8は、図2に示す移動局における送信電力制御信号決定部の第四の構成例を示すブロック図である。

図9は、図2に示す移動局における送信電力制御信号決定部の第五の構成例を 25 示すブロック図である。

図10は、本発明の実施の一形態に係る送信電力制御方法が適用される移動通信システムの構成例を示すブロック図である。

図11は、図10に示す移動局における送受信装置の構成例を示すブロック図である。

図12は、図11に示す送受信装置におけるSIR監視部の構成例を示す図である。

図13は、移動局での受信SIRの状態例と、それに基づいた送信電力制御の 状態例を示す図である。

- 5 図14は、移動局の送受信装置の構成例を示すブロック図である。
 - 図15は、移動局における送信電力の第一の制御例を示す図である。
 - 図16は、送受信装置における閉ループ制御開始タイミング決定部での処理手順の一例を示すフローチャートである。
 - 図17は、移動局における送信電力の第二の制御例を示す図である。
- 10 図18は、移動局の送受信装置の他の構成例を示すブロック図である。
 - 図19は、移動局における送信電力の第三の制御例を示す図である。
 - 図20は、従来の送信電力制御に基づいた受信SIRの状態例を示す図である
- 図21は、移動局と基地局との間で同期をとるための手順の一例を示す図であ 15 る。

図22は、従来の送信電力制御方法に従った移動局における送信電力の制御例を示す図である。

発明を実施するための最良の形態

20 以下、本発明の実施の形態を図面に基づいて説明する。

(請求の範囲1~24の実施例)

本発明の実施の一形態に係る送信電力制御方法が適用されるCDMA方式の移動通信システムにおけるソフトハンドオーバの一般的なモデルが図1に示される

25 図1において、ソフトハンドオーバでは、移動局MSは、基地局BS1のサービスエリアから基地局BS2のサービスエリアへの移動中に、それらのサービスエリアの境界領域において、双方の基地局BS1、BS2と無線接続される。この状態で、移動局MSは、各基地局BS1、BS2から受信した信号を合成し、その合成信号から伝送情報を取得する。また、各基地局BS1、BS2は、移動

局MSから送信される信号を受信し、それらの受信信号が、例えば、上位局にて 合成され、その合成信号から移動局MSからの伝送情報が得られる。

上記移動局MSと各基地局BS1、BS2とが無線接続された状態で、移動局MS及び各基地局BS1、BS2は、それぞれ通信相手局から伝送される送信電力制御ビットに基づいて送信電力制御を行う。

上記移動局MSは、例えば、図2に示すように構成される。

5

20

25

図2において、移動局MSは、送受分離部20を有すると共に、送信系として 、誤り訂正符号化部11、データビット変調部12、送信電力制御ビット変調部 13、拡散部14、無線送信部15及び送信電力制御部16を有する。

10 情報源(音声処理部、データ処理部など)からのデータに対して、所定の処理 、例えば、CRC (cycle redundancy check)の手法に従って誤り検出用のパリティ ビットをフレーム単位に付加するなどの処理がなされる。誤り訂正符号化部11 は、上記のような処理により得られたフレーム単位のパリティビット付きデータ の符号化を行う。データビット変調部12は、誤り訂正符号化部11からのフレ ーム単位の符号化データに基づいてデータ変調信号を生成する。

送信電力制御ビット変調部13は、後述するように生成される基地局の送信電力を制御するための送信電力制御ビットに基づいて制御ビット変調信号を生成する。この制御ビット変調信号は、例えば、送信電力制御ビット「1」(電力増加を表す)に対応した値「+1」及び送信電力制御ビット「0」(電力低減を表す)に対応した値「-1」のいずれかの値を表す。

拡散部14は、上記データビット変調部12にて生成されたデータ変調信号及び送信電力制御ビット変調部13にて生成された制御ビット変調信号を多重化し、移動局MS固有の拡散コードを用いてその多重化された信号の拡散処理を行う。この拡散部14にて得られた拡散信号は、所定の周波数の信号として無線送信部15から送受分離部20を介して送信される。

送信電力制御部16は、後述するように生成される送信電力制御信号に基づいて無線送信部15での送信電力を制御する。上記送信電力制御信号は、例えば、送信電力増加、送信電力低減及び送信電力維持のいずれかの制御動作を表し得る。送信電力制御部16は、その送信電力制御信号が表す制御動作に従って、無線

送信部15での送信電力を所定量(dB)だけ増加または低減させ、あるいは現在の送信電力を維持させる。

なお、各基地局BS1、BS2は、上記移動局MSの送信系と略同様の構成となる送信系を有している。これにより、各基地局BS1、BS2は、データと移動局MSでの送信電力を制御するための送信電力制御ビットとを多重化し、その多重化された信号を固有の拡散コードを用いて送信する。

また、移動局MSは、受信系として、無線受信部21、2つの逆拡散部22、23、復調/合成部24、誤り訂正復号/誤り検出部25、誤り測定部26、SIR測定部27、目標SIR決定部28、SIR比較部29及び送信電力制御ビット決定部30を有している。

10

15

20

25

ソフトハンドオーバに際して各基地局BS1、BS2から送信されるデータ及び送信電力制御ビットが多重化された拡散信号が送受分離部20を介して無線受信部21にて受信されると、その受信信号が逆拡散部22及び23に供給される。逆拡散部22は、基地局BS1固有の拡散コードを用いてその受信信号の逆拡散処理を行う。この逆拡散処理にて、基地局BS1から伝送されるデータ及び送信電力制御ビットに対応した受信データ信号及び受信送信電力制御ビット信号(以下、受信 TPC 信号1という)が得られる。逆拡散部23は、基地局BS2固有の拡散コードを用いてその受信信号の逆拡散処理を行う。この逆拡散処理にて、基地局BS2から伝送されるデータ及び送信電力制御ビットに対応した受信データ信号及び受信送信電力制御ビットに対応した受信データ信号及び受信送信電力制御ビット信号(以下、受信 TPC 信号2という)が得られる。

復調/合成部24は、逆拡散部22及び23にて得られた各受信データ信号を 復調して合成し、合成ベースバンド信号を生成する。その合成ベースバンド信号 は、誤り訂正復号/誤り検出部25に供給され、フレーム単位に誤り訂正復号が なされると共に、CRC の手法に従って伝送誤りの有無の検出がなされる。その 復号結果が情報出力として当該移動局MSの信号処理部(図示略)に供給される 。この誤り訂正復号/誤り検出部25は、更に、フレーム単位毎に上記誤りの有 無を表す誤り検出結果を出力する。

誤り率測定部26は、上記誤り訂正復号/誤り検出部25からの誤り検出結果

5

10

15

20

25

に基づいて、例えば、フレーム誤り率(FER: Frame Error Rate)を受信信号(希望波)から復元した情報の受信品質として演算する。

SIR測定部27は、復調/合成部24からの合成ベースバンド信号に基づいて受信SIR(希望波対干渉波及び雑音電力比)を演算する。目標SIR決定部28は、誤り率測定部26から出力される情報の受信品質(FER)が目標品質となるように、目標SIRを決定する(アウターループ制御)。SIR比較部29は、上記SIR測定部27からの受信SIRと目標SIR決定部28からの目標SIRとを比較し、その比較結果を出力する。

送信電力制御ビット決定部30は、SIR比較部29からの比較結果に基づいて送信電力制御ビットの値を決定する(インナーループ制御)。具体的には、受信SIRが目標SIRより小さい場合、希望波の受信レベルが低いとして、送信電力制御ビットが送信電力を増加させるべき値「1」に決定される。一方、受信SIRが目標SIR以上となる場合、希望波受信レベルが高いとして、送信電力制御ビットが送信電力を低減させるべき値「0」に決定される。このように値の決定される送信電力制御ビットは、前述したような送信電力制御ビット変調部13に供給される。これにより、この送信電力制御ビットは、各基地局BS1、BS2に伝送され、各基地局BS1、BS2は、その送信電力制御ビットに基づいて送信電力制御を行う。

なお、各基地局BS1、BS2は、上記移動局MSの受信系と同様に、上記のように送信電力制御のなされる移動局からの信号の受信SIRを測定し、その受信SIRが目標SIRに近づくように送信電力制御ビットを決定している。

また、各基地局BS1、BS2は、上記データ及び送信電力制御ビットの伝送に用いられる拡散コードとは異なる拡散コードで拡散されたパイロットチャネルにてパイロット信号を常時固定電力値にて送信している。各基地局から送信されるパイロット信号は、移動局MSがソフトハンドオーバに際して無線接続すべき基地局を決定するために用いられる。即ち、移動局MSは、各基地局からのパイロット信号を受信し、そのパイロット信号の受信レベルまたは受信SIR、あるいは、これらの値と基地局から別途通知されているパイロット信号の送信レベルとを用いて求めた基地局及び移動局間の伝搬損失に基づいて無線接続すべき基地

局を決定する。

5

ここで、パイロット信号の送信レベルは、各基地局のアンテナから送信されるパイロット信号の送信レベルを報知情報として移動局MSに通知されている値である。このパイロット信号の送信レベル(dBm)から移動局MSで測定された受信レベル(dBm)を減算した値が伝搬損失(dB)となる。伝播損失値を求める際に用いる受信レベルは、電波伝送路の状態の瞬時変動(フェージング変動)分の影響を受けない程度に平均化を施すことで距離変動分をより忠実に表すことができる。

移動局MSは、受信系として、更に、2つのパイロット信号復調/伝搬損失演 10 算部31、32及び送信電力制御信号決定部33を有する。各パイロット信号復 調/伝搬損失演算部31、32は、前述したように、移動局MSが無線接続すべ き基地局を決定するために用いられる伝搬損失を演算する。具体的には、次のよ うな処理がなされる。

ソフトハンドオーバに際して無線接続される基地局として決定された上記各基 地局BS1、BS2から上記パイロットチャネルにて送信されるパイロット信号 が送受分離部20を介して無線受信部21にて受信されると、その受信信号が逆 拡散部22及び23に供給される。逆拡散部22は、基地局BS1のパイロット チャネルの拡散コードを用いてその受信信号の逆拡散処理を行う。この逆拡散処 理にて、基地局BS1から伝送されるパイロット信号に対応した受信パイロット 20 信号が得られる。また、逆拡散部23は、基地局BS2のパイロットチャネルの 拡散コードを用いてその受信信号の逆拡散処理を行う。この逆拡散処理にて、基 地局BS2から伝送されるパイロット信号に対応した受信パイロット信号が得ら れる。

逆拡散部 2 2 にて得られた受信パイロット信号は、パイロット信号復調/伝搬 25 送信演算部 3 1 に供給される。パイロット信号復調/伝搬損失演算部 3 1 は、供 給される受信パイロット信号を復調し、その復調信号からパイロット信号の受信 レベル(dBm)を演算する。そして、このパイロット信号の受信レベル(dBm) と上述したようにネットワーク側から報知情報として通知されるパイロット信号 の送信レベル(dBm)とを用いて移動局MSと基地局BS1との間の電波伝送路

5

10

15

20

での伝搬損失1が演算される。具体的には、パイロット信号の送信レベル(dBm)とパイロット信号の受信レベル(dBm)との差分が伝搬損失1 (dB) として演算される。

上記逆拡散部23にて得られた受信パイロット信号は、パイロット信号復調/ 伝搬損失演算部32に供給される。パイロット信号復調/伝搬損失演算部32は、供給される受信パイロット信号を復調し、その復調信号からパイロット信号の 受信レベル(dBm)を演算する。そして、上記パイロット信号復調/伝搬損失演 算部31と同様に、そのパイロット信号の送信レベル(dBm)と報知情報として 通知されたパイロット信号の受信レベル(dBm)との差分が、移動局MSと基地 局BS2との間の電波伝送路での伝搬損失2(dB)として演算される。

上述したように逆拡散部22にて得られた基地局BS1から送信される送信電力制御ビットに対応した受信 TPC 信号1、逆拡散部23にて得られた基地局BS2から送信される送信電力制御ビットに対応した受信 TPC 信号2、及び上記パイロット信号復調/伝搬損失演算部31にて得られた移動局MSと基地局BS1との間の電波伝送路での伝搬損失1、上記パイロット信号復調/伝搬損失演算部32にて得られた移動局MSと基地局BS2との間の電波伝送路での伝搬損失2が送信電力制御信号決定部33に供給される。

送信電力制御信号決定部33は、移動局MSと無線接続された各基地局BS1、BS2から伝送される2つの送信電力制御ビットの情報に基づいて当該移動局MSでの送信電力制御信号を決定するもので、上記受信TPC信号1、受信TPC信号2、伝搬損失1及び伝搬損失2に基づいて送信電力制御信号を決定する。この送信電力制御信号を決定するに際して、上記伝搬損失1及び伝搬損失2は、上記受信TPC信号1及び受信TPC信号2の信頼度として考慮される。

図3を参照して送信電力制御信号決定部33の第一の構成例について説明する 25 。

図3において、送信電力制御信号決定部33は、2つの TPC 復調部301、302、TPC 軟判定値重み合成部303及び硬判定部304を有している。TPC 軟判定値重み合成部303は、重み係数決定部310、2つの重み補正部311、312及び合成部313を有する。

上記 TPC 復調部 301 は、上記逆拡散部 22 からの受信 TPC 信号 1 を復調し、その復調信号のレベル値を基地局 BS1 からの送信電力制御ビットの軟判定値 TPC-SS1 として出力する。上記 TPC 復調部 302 は、上記逆拡散部 23 からの受信 TPC 信号 2 を復調し、その復調信号のレベル値を基地局 BS2 からの送信電力制御ビットの軟判定値 TPC-SS2 として出力する。これらの軟判定値 TPC-SS1 及び TPC-SS2 は、移動局 MS と各基地局 BS1、 BS2 との間の電波伝送路の状態を反映しており、例えば、上述したように、送信電力制御ビットが「十1」、「-1」の値に変調されて伝送される場合、理想的な伝送路の状態では、「+1」または「-1」となる。

5

25

- 10 TPC 軟判定値重み合成部303の重み係数決定部310は、伝搬損失1と伝搬損失2とに基づいて上記軟判定値 TPC-SS1及び軟判定値 TPC-SS2 に対する重み係数を決定する。この重み係数決定部310は、より小さい伝搬損失に対してより大きい重み係数となるようにその重み係数を決定する。例えば、各伝搬損失1、2の逆数に基づいた重み係数が決定される。
- 15 重み補正部311は、上記送信電力制御ビットの軟判定値 TPC-SS1 に上記伝搬損失1に対応した重み係数を乗じ、その補正値を出力する。また、重み補正部312は、上記送信電力制御ビットの軟判定値 TPC-SS2 に上記伝搬損失2に対応した重み係数を乗じ、その補正値を出力する。これにより、上記伝搬損失1及び2が、上記送信電力制御ビットの軟判定値 TPC-SS1 及び TPC-SS2 の信頼度として考慮されることになる。即ち、伝搬損失が小さく、より信頼度が高いと見込まれる軟判定値 TPC-SS1 または TPC-SS2 に対してより大きな重み係数が乗ぜられることになる。

合成部313は、各重み補正部311、312から出力される各軟判定値 TPC-SS1、TPC-SS2の補正値を最大比合成 (MRC: Maximum Ration Combining) する。具体的には、各補正値が加算され、合成部313から TPC 合成軟判定値が出力される。

基地局BS1からの送信電力制御ビット(0,0,0,0,0,…)の軟判定値 TPC-SS1が、例えば、

-0.2, -0.3, 0.1, -0.3, -0.6, ...

 $0.6, 0.3, 0.4, 0.2, -0.1, \cdots$

のように得られ、更に、例えば、伝搬損失1に対応した重み係数が 1.1、伝搬損 失2に対応した重み係数が 0.9 とそれぞれ得られた場合、TPC 合成軟判定値は

0.32, -0.06, 0.47, -0.15, -0.75, … となる。

上記のようにして得られた TPC 合成軟判定値は硬判定部 3 0 4 に供給される 10 。この硬判定部 3 0 4 は、供給される TPC 合成軟判定値が所定の閾値以上であるか及びその閾値より小さいかのいずれかであるかを判定し、その判定結果を送信電力制御信号として出力する。この所定の閾値が、例えば、「0」で、TPC 合成軟判定値が、例えば、上述したように、

 $0.32, -0.06, 0.47, -0.15, -0.75, \cdots$

15 となる場合、

20

25

1, 0, 1, 0, 0, ...

となる送信電力制御信号が出力される。

そして、この送信電力制御信号に基づいて上述した送信電力制御部16が無線 送信部15での送信電力を所定量だけ増加(送信電力制御信号=1)またはその 送信電力を所定量だけ減少(送信電力制御信号=0)させる。

上述したように、移動局MSでは、各基地局BS1、BS2から伝送される送信電力制御ビットの軟判定値 TPC-SS1 及び TPC-SS2 が、送信電力制御のなされない(固定送信電力にて送信される)パイロット信号の送信レベル及び受信レベルに基づいて求められた移動局MSと各基地局BS1、BS2との間の伝送路での伝搬損失が信頼度として考慮されるように重み合成される。そして、その重み合成の結果得られた TPC 合成軟判定値を硬判定した結果が送信電力制御信号として決定される。このようにして決定された送信電力制御信号に基づいて移動局MSでの送信電力制御がなされることにより、移動局MSと各基地局BS1、BS2との間の伝送路の状態をより忠実に考慮して移動局MSの送信電力制御が

可能となる。

5

15

20

25

上記例では、上記硬判定部304での閾値が、例えば、各基地局BS1とBS2から送信される送信電力制御ビットの変調信号の取り得る値「+1」と「-1」の中心値「0」に設定される。無駄のない送信電力制御を可能にするという観点から、上記閾値を僅かに「+1」寄りの値に決めることもできる。この場合、上記 TPC 重み合成値が送信電力を低減することを表す「0」に硬判定され易くなり、比較的低電力での送信電力制御がなされる。硬判定部304での閾値は、移動通信システムにおいて常に移動局と基地局間での通信が適正になされる範囲で適当に設定することができる。

10 また、上記硬判定部 3 0 4 は、例えば、図 4 に示すように構成することもできる。この硬判定部 3 0 4 は、2 つの閾値 **Th1、Th2** を用いている。

図4において、この硬判定決定部304は、第一の硬判定部321、第二の硬判定部322及び演算部323を有する。第一の硬判定部321は、TPC 軟判定値重み合成部303からのTPC合成軟判定値を第一の閾値 Th1を用いて硬判定する。即ち、TPC合成軟判定値が上記第一の閾値 Th1以上か、及び上記第一の閾値より小さいかのいずれであるかを判定し、その判定結果を出力する。また、第二の硬判定部322は、上記TPC合成軟判定値を上記第一の閾値 Th1より小さい第二の閾値 Th2(Th2<Th1)を用いて硬判定する。即ち、TPC合成軟判定値が上記第二の閾値 Th2以上か、及び上記第二の閾値 Th2より小さいかのいずれであるかを判定し、その判定結果を出力する。

演算部323は、上記第一の硬判定部321からの判定値A及び第二の硬判定部322からの判定値Bに基づいて得られる演算結果Cを送信電力制御信号として出力する。その演算論理は、例えば、図5に示すようになっている。即ち、判定値Aが「1」(TPC 合成軟判定値が第一の閾値 Th1 以上であることを表す)で、かつ、判定値Bが「1」(TPC 合成軟判定値が第二の閾値 Th2 以上であることを表す)である場合、演算結果C=「1」が送信電力を所定量(dB)だけ増加させることを表す送信電力制御信号として出力される。また、判定値Aが「0」(TPC 合成軟判定値が第一の閾値 Th1 より小さいことを表す)で、かつ、判定値Bが「0」(TPC 合成軟判定値が第二の閾値 Th2 より小さいことを表す

)である場合、演算結果C=「0」が送信電力を所定量(dB)だけ減少させる ことを表す送信電力制御信号として出力される。

更に、判定値Aが「0」で、判定値Bが「1」である場合、即ち、TPC 合成 軟判定値が第一の閾値 Th1 より小さく、第二の閾値 Th2 以上である場合、演算 結果C=「維持」が現在の送信電力を維持することを表す送信電力制御信号とし て出力される。なお、判定値Aが「1」で、判定値Bが「0」である状況は、第 一の閾値 Th1 及び第二の閾値 Th2 の大小関係 (Th1>Th2) から論理的にあり えない。

5

10

15

20

25

このような硬判定部304の構成により、TPC 合成軟判定合成値が、電力増大、電力減少を明確に表しうる値とならない場合(第一の閾値 Th1 より小さく、第二の閾値 Th2以上)、現在の送信電力が維持されるようになるので、誤って送信電力を増大させたり、減少させたりする制御を防止することができる。

次に、図6を参照して上記送信電力制御信号決定部33の第二の構成例について説明する。なお、図6において、図3に示す部分と同様の部分については同一の参照符号が付されている。

図6において、この送信電力制御信号決定部33は、2つの TPC 復調部30 1、302、比較部305、選択部306及び硬判定部307を有している。前述した例(図3参照)と同様に、TPC 復調部301、302は、上記逆拡散部22、23からの受信 TPC 信号1及び受信 TPC 信号2を復調し、その復調信号のレベル値を基地局BS1及びBS2からの送信電力制御ビットの軟判定値TPC-SS1、TPC-SS2として出力する。

比較部305は、パイロット信号復調/伝搬損失演算部31にて演算された伝搬損失1と、パイロット信号復調/伝搬損失演算部32にて演算された伝搬損失2とを比較し、その比較結果を出力する。選択部306は、比較部305からの比較結果を選択制御信号として入力し、その選択制御信号に基づいて基地局BS1からの送信電力制御ビットの軟判定値 TPC-SS1となる TPC 復調部301からの出力及び基地局BS2からの送信電力制御ビットの軟判定値 TPC-SS2となる TPC 復調部302からの出力のいずれかを選択する。

比較部305から伝搬損失1が伝搬損失2より小さいという比較結果に基づい

た選択制御信号が選択部306に入力されると、選択部306は、TPC 復調部301からの出力を選択する。また、比較部305から伝搬損失2が伝搬損失1より小さいという比較結果に基づいた選択制御信号が選択部306に入力されると、選択部306は、TPC復調部302からの出力を選択する。

5 硬判定部307は、上記のようにして選択された送信電力制御ビットの軟判定値 TPC-SS1 または TPC-SS2 は、所定の閾値を用いて硬判定し、その硬判定結果を送信電力制御信号として出力する。なお、硬判定部307は、前述した硬判定部304(図3参照)と同様の処理にて軟判定値 TPC-SS1 または TPC-SS2の硬判定を行うことができる。

10 上記のような送信電力制御信号決定部33の構成により、移動局MSと各基地局BS1、BS2との間の電波伝送路のうち伝搬損失が最小となる電波伝送路を通って伝送される送信電力制御ビットの軟判定値(TPC-SS1またはTPC-SS2)に基づいて送信電力制御信号が決定される。従って、移動局MSと各基地局BS1、BS2との間の伝送路の状態を考慮した移動局MSの送信電力制御が可能となる。

なお、上記構成例(図6参照)の送信電力制御信号決定部33にて決定された 送信電力制御信号に基づいた移動機MSの送信電力制御は、移動局MSと各基地 局との間の伝送路での伝搬損失に大きな差がある場合に、より適正な送信電力制 御が可能になるという点で、好ましい。

20 次に、図7を参照して上記送信電力制御信号決定部33の第三の構成例について説明する。なお、図7において、図3に示す部分と同様の部分については同の参照符号が付されている。

図7において、この送信電力制御信号決定部33は、2つの TPC 復調部30 1、302、重み係数決定部310、2つの重み補正部311、312、2つの 硬判定部314、315及び最小値選択部316を有している。

25

上述した第一の構成例(図3参照)と同様に、重み係数決定部310が伝搬損失1及び伝搬損失2に対応した重み係数を決定し、重み補正部311、312が、基地局BS1、BS2からの送信電力制御ビットの軟判定値 TCP-SS1、TPC-SS2となる TPC 復調部301、302の出力に対してその伝搬損失1、伝搬損

失2に対応する重み係数を乗じて、その補正値を出力する。

硬判定部 3 1 4 は、所定の閾値を用いて重み補正部 3 1 1 から出力される軟判 定値 TPC-SS1 の補正値の硬判定を行う。また、硬判定部 3 1 5 は、所定の閾値 を用いて重み補正部 3 1 2 から出力される軟判定値 TPC-SS2 の補正値の硬判定 を行う。硬判定部 3 1 4 からの硬判定出力は、基地局 B S 1 から伝送される送信 電力制御ビットに対応したものとなり、硬判定部 3 1 5 からの硬判定出力は、基 地局 B S 2 から伝送される送信電力制御ビットに対応したものとなる。

最小値選択部316は、硬判定部314、315からの両硬判定出力の値が同じ場合(送信電力増加を表す「1」または送信電力減少を表す「0」である場合)、その硬判定出力の値を送信電力制御信号として出力する。一方、最小値選択部316は、硬判定部314、315からの両硬判定出力の値が異なる場合(送信電力増加を表す「1」及び送信電力減少を表す「0」の場合)、そのうちの小さい値「0」を送信電力制御信号として出力する。

硬判定部314からの硬判定出力値が、例えば、

1, 0, 1, 0, 0, ...

5

10

25

となり、硬判定部315からの硬判定出力値が、例えば、

1、1、1、1、1、…

となる場合、最小値選択部316は、

1, 0, 1, 0, 0, ...

20 を送信電力制御信号として出力する。

上記のような送信電力制御信号決定部33の構成により、移動局MSでは、各基地局BS1、BS2との間の伝送路での伝搬損失が信頼度として考慮され、各基地局BS1、BS2から伝送される送信電力制御ビットの軟判定値 TPC-SS1、TPC-SS2 が重み補正される。そして、その重み補正された値の硬判定結果が異なる場合に、より小さい硬判定結果が送信電力制御信号として決定される。そのように決定される送信電力制御信号に基づいて移動局MSの送信電力制御を行うことにより、移動局MSと各基地局BS1、BS2との間の伝送路の状態をより忠実に考慮して移動局MSの無駄のない送信電力制御が可能となる。

次に、図8を参照して上記送信電力制御信号決定部33の第四の構成例につい

5

20

25

て説明する。なお、図8において、図3に示す部分と同様の部分については同一の参照符号が付されている。

図8において、この送信電力制御信号決定部33は、2つの TPC 復調部301、302、4つの硬判定部317、318、331、332、最小値選択部319及び選択部33を有する。上述した各例と同様に、TPC 復調部301、302は、上記逆拡散部22、23 (図2参照) からの受信 TPC 信号1及び受信 TPC 信号2を復調し、その復調信号のレベル値を基地局BS1及びBS2からの送信電力制御ビットの軟判定値 TPC-SS1、TPC-SS2として出力する。

便判定部317は、所定の閾値を用いて上記 TPC 復調部301からの軟判定 値 TPC-SS1の硬判定を行う。この硬判定部317からの硬判定出力は、基地局 BS1から伝送される送信電力制御ビットに対応したものとなる。また、硬判定部318は、所定の閾値を用いて上記 TPC 復調部302からの軟判定値 TPC-SS2の硬判定を行う。この硬判定部318からの硬判定出力は、基地局BS2 から伝送される送信電力制御ビットに対応したものとなる

15 最小値選択部319は、硬判定部317、318からの両硬判定出力の値が同じ場合、その硬判定出力の値を出力する。一方、硬判定部317、318からの硬判定出力の値が異なる場合(「0」と「1」の場合)、そのうち小さい値「0」を送信電力制御信号として出力する。

硬判定部331は、パイロット信号復調/伝搬損失演算部31にて演算された 伝搬損失1が所定の閾値以上か、及び所定の閾値より小さいかのいずれかの判定 結果を硬判定結果として出力する。硬判定部332は、パイロット信号復調/伝 搬損失演算部32にて演算された伝搬損失が上記所定の閾値以上か、及び所定の 閾値より小さいかのいずれかの判定結果を硬判定結果として出力する。そして、 各硬判定部331、332からの硬判定結果が選択制御信号として選択部333 に供給される。

選択部333は、上記選択制御信号に基づいて基地局BS1から伝送される送信電力制御ビットに対応した硬判定部317の硬判定出力値A、最小選択部319からの出力値 MIN及び基地局BS2から伝送される送信電力制御ビットに対応した硬判定部318の硬判定出力値Bのいずれかを選択する。

例えば、伝搬損失1が所定の閾値より小さく、伝搬損失2が所定の閾値以上の場合、硬判定部331、332から出力される硬判定結果に基づいた選択制御信号により、選択部333は、硬判定部317の硬判定出力値Aを選択して送信電力制御信号として出力する。また、伝搬損失1が所定の閾値以上で、伝搬損失2が所定の閾値より小さい場合、硬判定部331、332から出力される硬判定結果に基づいた選択制御信号により、選択部333は、硬判定部318の硬判定出力Bを選択して送信電力制御信号として出力する。更に、伝搬損失1及び伝搬損失2の双方が所定の閾値より小さい場合、または、その双方が所定の閾値以上の場合、硬判定部331、332から出力される硬判定結果に基づいた選択制御信号により、選択部333は、最小選択部319からの出力値MINを選択して送信電力制御信号として出力する。

5

10

15

20

25

上記のような送信電力制御信号決定部33の構成により、移動局 MSと各基地局BS1、BS2との間の電波伝送路のうち伝搬損失がより小さい値となる電波伝送路を通って伝送される送信電力制御ビットの軟判定値の硬判定結果が送信電力制御信号として決定される。また、移動局MSと各基地局BS1、BS2との間の電波伝送路の伝搬損失が同じように所定の閾値以上、または同じように所定の閾値より小さい場合、基地局BS1、BS2から伝送される送信電力制御ビットの軟判定値 TPC-SS1、TPC-SS2は、同程度の信頼性がある(同程度の信頼性しかない)として、それらの硬判定結果のうち小さい値(「0」)が送信電力制御信号として決定される。

従って、移動局MSと各基地局BS1、BS2との間の伝送路の状態を考慮した無駄のない送信電力制御が可能となる。

次に、図9を参照して上記送信電力制御信号決定部33の第五の構成例について説明する。なお、図9において、図3及び図6に示す部分と同様の部分については同一の参照符号が付されている。

図9において、送信電力制御信号決定部33は、図3に示す構成例と同様に、2つのTPC 復調部301、302、TPC 軟判定値重み合成部303及び硬判定部304を有している。また、この送信電力制御信号決定部33は、図6に示す構成例と同様に、2つのTPC 復調部301、302からの軟判定値TPC-SS1

5

、TPC-SS21 のいずれかを選択する選択部306、伝搬損失1と伝搬損失2とを比較し、その比較結果を選択制御信号として選択部306に供給する比較部305及び硬判定部307を有している。更に、この送信電力制御信号決定部33は、硬判定部304からの硬判定出力値及び硬判定部307からの硬判定出力値のいずれかを選択する選択部334を有している。

また、この移動局MSは、フェージング周波数測定部40及びフェージング判定部41を有している。フェージング周波数測定部40は、受信信号のフェージング周波数を測定する。このフェージング周波数は、例えば、復調/合成部24からの出力信号(合成復調信号)のレベル変動に基づいて測定することができる。また、各拡散チャネルでのパイロット信号の復調信号のレベル変動に基づいて各拡散チャネル毎のフェージング周波数を求めることができる(例えば、本願出願人が既に出願している特願2000-082929参照)。この拡散チャネル毎のフェージング周波数の平均値や、その各フェージング周波数のうちでより大きいフェージング周波数をフェージング周波数の測定値として用いることもできる。更に、フェージングによって希望波のレベルが低下すると、受信SIRが低下し、その受信SIRを目標SIRに近づけるように送信電力制御ビットが決定される。従って、このように決定される送信電力制御ビットの変動状況に基づいてフェージング周波数を測定することもできる。

フェージング判定部41は、上記のようにしてフェージング周波数測定部40 にて測定されたフェージング周波数が基準値以上であるか否かを判定し、その判定結果を選択制御信号として出力する。選択部334は、フェージング判定部41からフェージング周波数の測定値が基準値より小さいとする判定結果に対応した選択制御信号を入力すると、硬判定部304からの硬判定出力値を選択して送信電力制御信号として出力する。一方、選択部334は、フェージング判定部41からフェージング周波数の測定値が基準値以上であるとする判定結果に対応した選択制御信号を入力すると、硬判定部307からの硬判定出力値を選択して送信電力制御信号として出力する。

このような送信電力制御信号決定部33の構成により、移動局MSの移動速度 が比較的小さく、移動局MSでのフェージング周波数が比較的小さい場合には、

図3に示す例と同様に、各基地局BS1、BS2から伝送される送信電力制御ビットの軟判定値 TPC-SS1、TPC-SS2が、移動局MSと各基地局BS1、BS2との間の電波伝送路での伝搬損失1、2に基づいて重み合成され、その重み合成の結果得られた TPC 合成軟判定値を硬判定した結果が送信電力制御信号として決定される。一方、移動局MSの移動速度が比較的大きく、移動局MSでのフェージング周波数が比較的大きい場合には、図6に示す例と同様に、移動局MSと各基地局BS1、BS2との間の電波伝送路のうち伝搬損失が最小となる電波伝送路を通って伝送される送信電力制御ビットの軟判定値に基づいて送信電力制御信号が決定される。

5

20

25

10 従って、移動局MSと各基地局BS1、BS2との間の伝送路の状態が比較的良好なとき(フェージング周波数が比較的小さいとき)には、各基地局BS1、BS2から伝送される双方の送信電力制御ビットに基づいて移動局MSでの送信電力制御信号が決定される。また、移動局MSと各基地局BS1、BS2との間の伝送路の状態があまり良くないとき(フェージング周波数が比較的大きいとき)には、最も良好な(伝搬損失が最小となる)伝送路を通って伝送される送信電力制御ビットだけに基づいて移動局MSでの送信電力制御信号が決定されることになる。その結果、移動局MSと各基地局BS1、BS2との間のより良い伝送路の状態を考慮した移動局MSでの送信電力制御が可能となる。

なお、上記例では、図6に示す構成にて得られる送信電力制御信号と、図3に 示す構成にて得られる送信電力制御信号とを、フェージング周波数に基づいて切 換えるようにしたが、その図6に示す構成にて得られる送信電力制御信号に代え て、図7または図8に示す構成にて得られる送信電力制御信号を用いることもで きる。

なお、上記各例では、移動局MSが2つの基地局BS1、BS2と無線接続される場合について説明したが、移動局MSが3つ以上の基地局と無線接続される場合についても、同様の処理を行うことにより、移動局MSの送信電力制御を行うことができる。

また、上記各例では、移動局MSと各基地局BS1、BS2との間の電波伝送路の伝搬損失を考慮して移動局MSにて得られる各基地局からの送信電力制御情

報から送信電力制御に用いられるべき送信電力制御情報を決定している。本発明はこれに限定されず、上記伝搬損失に代えて、各基地局から送信されるパイロット信号に基づいて測定される移動局MSと各基地局BS1、BS2との間の伝送路品質を表す情報となるパイロット信号の受信レベルや該パイロット信号から演算される受信SIR等を用いることも可能である。その伝送品質を表す情報は、移動局MSが無線接続されるべき基地局を決定するために使用されるものであることが、装置の構成を簡略化できるという観点から好ましい。

上記各例において、パイロット信号復調/伝搬損失演算部31、32は、伝搬 損失演算手段、伝送路品質測定手段に対応し、送信電力制御信号決定部33は、 送信ン電力制御情報決定手段に対応する。

また、重み係数決定部310、重み補正部311、312は、重み補正手段に 対応し、合成部313は合成手段に対応し、図9に示す選択部334は、選択手 段に対応する。

次に、請求の範囲25~38の実施例について説明する。

15 (請求の範囲25~38の実施例)

10

20

25

以下、本発明の実施の一形態を図面に基づいて説明する。

本発明の実施の一形態に係る送信電力制御方法が適用される無線通信システムは、例えば、図10に示すように構成される。この無線通信システムは、移動局と基地局との間で信号の送受信がなされるCDMA方式の移動通信システムである。

図10において、移動局100と基地局200とが、CDMA方式に従って信号(パケット、制御信号、音声信号など)の送受信を行う。移動局100は、送受信装置110、信号処理部150及びユーザインタフェース160を有する。また、基地局200は、送受信装置210及び信号処理部220を有する。

移動局100のユーザインタフェース160にてユーザから入力された情報(音声、文書、画像等)は、信号処理部150にて所定の形式の信号となるように処理される。信号処理部150からの信号は、送受信装置110に供給され、符号化処理、変調処理等の所定の処理が施される。そして、その処理により得られた信号が送受信装置110から基地局200に送信される。

5

10

15

20

移動局100からの信号を受信した基地局200の送受信装置210は、その 受信信号に対して復調処理、復号処理等の所定の処理を施す。そして、送受信装 置210にて生成された信号が信号処理部220にてネットワーク上を伝送可能 な形式に変換され、その信号が信号処理部220からネットワークを介して通信 相手の端末に送信される。

基地局200において、ネットワークから供給される信号は、信号処理部22 0にて所定の形式となるように処理される。この信号処理部220からの信号は、送受信装置210に供給され、符号化処理、変調処理等の所定の処理が施される。その処理により得られた信号が送受信装置210から移動局100に送信される。

基地局200からの信号を受信した移動局100の送受信装置110は、その受信信号に対して復調処理、復号処理等の所定の処理を施す。そして、送受信装置110で生成された信号が信号処理部150にてユーザインタフェース160で処理可能な形式に変換され、その信号に基づいてユーザインタフェース160からユーザに対して情報(音声、文書(メール)、画像等)の提示がなされる。

移動局100の送受信装置110は、基地局200から送信される送信電力制御ビット(電力増加または電力減少を表す送信電力制御情報)に基づいて送信電力制御(上り回線送信電力制御)を行う。基地局200の送受信装置210も、移動局100から送信される送信電力制御ビットに基づいて送信電力制御(下り回線送信電力制御)を行う。従って、移動局100及び基地局200の送受信装置110及び210は、送信電力制御に関して略同様の構成となっている。以下、上り回線送信電力制御について説明する。

移動局100の送受信装置110は、例えば、図11に示すように構成される

25 図11において、この送受信装置110は、送受分離部111を共用した送信 系と受信系とを有している。受信系は、無線受信部112、誤り訂正符号/誤り 検出部113、誤り率測定部114、SIR測定部115、SIR比較部116 、目標SIR決定部117、送信電力制御ビット決定部118及び送信電力制御 ビット抽出部119を有している。

基地局200から送信される信号が送受分離部111を介して無線受信部112に供給される。この無線受信部112は、送受分離部111から供給される受信信号に対して逆拡散処理及び復調処理を施してベースバンド信号を生成する。後述するように、上記受信信号は、基地局200から送信されるデータに対応したデータ信号と送信電力制御ビットに対応した制御信号とを含んでおり、その制御信号に対する復調処理にて得られたベースバンド信号は、送信電力制御ビット抽出部119に供給される。送信電力制御ビット抽出部119は、そのベースバンド信号から送信電力制御ビットを復元する。

無線受信部112による上記データ信号に対する復調処理にて得られたベースバンド信号は、誤り訂正復号/誤り検出部113に供給され、フレーム単位に誤り訂正復号がなされると共に、例えば、CRC (cycle redundancy check) の手法に従って伝送誤りの有無の検出がなされる。その復号結果が情報出力として当該送受信装置110から信号処理部150 (図10参照) に供給される。この誤り訂正復号/誤り検出部113は、更に、フレーム単位毎に上記伝送誤りの有無を表す誤り検出結果を出力する。

10

15

20

25

誤り率測定部114は、上記誤り訂正復号/誤り検出部113からの誤り検出 結果に基づいて、フレーム誤り率(FER: Frame Error Rate)を受信信号(希 望波)から復元した情報の受信品質として演算する。

SIR測定部115は、無線受信部112にて得られた受信信号に基づいて受信SIR(希望波対干渉波及び雑音電力比)を演算する。この演算周期は、データのフレーム周期より短い。目標SIR決定部117は、誤り測定部114から出力される情報の受信品質(FER)が目標品質となるように、目標SIRを決定する。具体的には、この目標SIR決定部117は、情報の受信品質が目標品質より低ければ、目標SIRの値を高くし、情報の受信品質が目標品質より高ければ、目標SIRの値を低くするような制御(アウターループ制御)を行う。SIR比較部116は、上記SIR測定部115からの受信SIRと目標SIR決定部117からの目標SIRとを比較し、その比較結果を出力する。

送信電力制御ビット決定部118は、SIR比較部116からの比較結果に基づいて、基地局200での送信電力制御に用いられるべき送信電力制御ビットを

決定する(インナーループ制御)。受信SIRが目標SIRより小さい場合、希望波の受信レベルが低いとして、送信電力制御ビットが送信電力を増加させるべき値(例えば、「1」)に決定される。一方、受信SIRが目標SIRより大きい場合、希望波の受信レベルが高いとして、送信電力制御ビットが送信電力を低減させるべき値(例えば、「0」)に決定される。このように値の決定された送信電力制御ビットは、送信電力制御ビット決定部118から後述するような送信系の無線送信部122に供給され、基地局200に伝送される。

移動局100の送信系では、前述したように信号処理部150(図10参照)から供給される情報に対して所定の処理、例えば、CRC の手法に従って誤り検出用のパリティビットをフレーム単位に付加する処理、このような処理により得られたフレーム単位のパリティ付きデータの誤り訂正符号化を行う処理等がなされる。この符号化データは、無線送信部122に供給される。

10

20

25

無線送信部122は、上記のように供給される符号化データに対して変調処理を行ってデータ変調信号を生成する。また、無線送信部122は、前述したように送信電力制御ビット決定部118から供給される送信電力制御ビットに対して変調処理を行って制御ビット変調信号を生成し、この制御ビット変調信号と上記データ変調信号とを多重化する。そして、所定の拡散コードを用いてその多重化された信号の拡散処理がなされる。無線送信部122は、その拡散処理にて得られた信号を、送受分離部111を介して送信する。

この移動局100の送信系は、更に、送信電力制御部123、SIR監視部1 24、徐々上げビットパターン生成部125及びスイッチ126を有している。

上記受信系における送信電力制御ビット抽出部119からの送信電力制御ビットは、スイッチ126を介して送信電力制御部123に供給される。この場合、送信電力制御部123は、上記基地局200からの送信電力制御ビットに基づいて無線送信部122での送信電力を制御する。このような制御により、基地局200での受信SIRが目標SIRに近づくように、移動局100における無線送信部122での送信電力制御がなされる。

SIR監視部124は、前述したSIR測定部115にて測定された受信SI R及び目標SIR決定部117にて決定された目標SIRを入力し、予め設定さ

5

10

15

25

れた第一の閾値ThA及び第二の閾値ThBを用いて上記受信SIRが正常な状態にあるか否かを監視する。そして、このSIR監視部124は、受信SIRが正常な状態であると判定すると、第一の状態(例えば、ローレベル)の制御信号を出力する一方、受信SIRが異常な状態であると判定すると、第二の状態(例えば、ハイレベル)となる制御信号を出力する。

上記SIR監視部124から第一の状態となる制御信号が出力される場合(受信SIRが正常な状態)、その制御信号に基づいて上記スイッチ126は、送信電力制御ビット抽出部119を送信電力制御部123に接続する状態となる。その結果、上述したように、送信電力制御ビット抽出部119からの送信電力制御ビットが送信電力制御部123に供給される。

一方、上記SIR監視部124から第二の状態となる制御信号が出力される場合(受信SIRが異常な状態)、その制御信号に基づいて徐々上げビットパターン生成部125が起動される。この徐々上げビットパターン生成部125は、送信電力が徐々に上昇するように作用する送信電力制御ビット列に対応したビットパターン(以下、徐々上げビットパターンという)を生成する。また、その制御信号に基づいて上記スイッチ126は、徐々上げビットパターン生成部125を送信電力制御部123に接続する状態となる。その結果、徐々上げビットパターン生成部125に供給される。

20 上記SIR 監視部124は、例えば、図12に示すように構成される。

図12において、SIR監視部124は、受信SIRと第一の閾値Thaとを比較する比較器131、目標SIRから受信SIRを減算してSIR差分値 Δ SIRを出力する減算器132、減算器132から出力されるSIR差分値 Δ SIRを出力する減算器132、減算器132から出力されるSIR差分値 Δ SIRと第二の閾値Thaとを比較する比較器133を有している。上記比較器131は、受信SIRが第一の閾値Thaより小さくなるときに、例えば、ハイレベルとなる信号を出力し、受信SIRが第一の閾値Tha以上となるときに、例えば、ローレベルとなる信号を出力する。上記比較器133は、上記SIR差分値 Δ SIRが第二の閾値Tha以上となるときに、例えば、ハイレベルとなる信号を出力し、上記SIR差分値 Δ SIRが第二の閾値Thaより小さくなるときに、例えば、

ローレベルとなる信号を出力する。

5

20

25

また、このSIR監視部124は、オアゲート134、アップ/ダウンカウンタ135及びアンドゲート136を有する。上記比較器131及び133の出力信号がオアゲート134に入力され、このオアゲート134からの出力信号がアップ/ダウンカウンタ135のスタート端子(S)及びリセット端子(R)に入力すると共にアンドゲート136に入力されている。また、前述した徐々上げビットパターン生成部125にて生成される徐々上げビットパターンがアップ/ダウンカウンタ135の計数端子(C)に入力されている。

アップ/ダウンカウンタ135は、オアゲート134からの出力信号がハイレベルに べルに立ち上がると、リセットされてスタートし、その出力信号をハイレベルに 立ち上げる。このアップ/ダウンカウンタ135は、徐々上げビットパターンの 電力増加を表すビット(例えば、「1」)が入力されると+1だけアップカウント し、電力減少を表すビット(例えば、「0」)が入力されると-1だけダウンカウン ントする。そして、その計数値が所定値Nに達するとアップ/ダウンカウンタ1 35は、その出力信号をローレベルに立ち下げる。このアップ/ダウンカウンタ 135の出力信号は上記オアゲート134の出力と共にアンドゲート136に入力される。このアンドゲート136の出力がSIR監視部124の出力となる。

上記徐々上げビットパターンの各ビットの値に応じてアップカウント及びダウンカウントを行うアップ/ダウンカウンタ135でのカウント値は、その徐々上げビットパターンにて制御される送信電力の上昇量に対応する。このアップ/ダウンカウンタ135に設定される上記所定値Nは、徐々上げビットパターンにて制御される送信電力の上昇量の上限に対応したものとなる。

上記のような構成となる移動局100では、例えば、図13に示すような送信電力制御(上り回線送信電力制御)がなされる。

図13において、受信SIRが目標SIRを挟む比較的狭い範囲を推移している状態(時刻 t1 までの期間)では、受信SIRは第一の閾値 Th_A 以上の値となり、目標SIRと受信SIRとの差を表すSIR差分値 Δ SIR は第二の閾値 Th_B より小さい値となる。従って、SIR監視部124における比較器131及び133の出力は共にローレベルとなって、このSIR監視部124から出力さ

5

れる制御信号は第一の状態(ローレベル)となる。この制御信号により、スイッチ26は送信電力制御ビット抽出部119を送信電力制御部123に接続する状態となり、この送信電力制御ビット抽出部119にて抽出される基地局200からの送信電力制御ビット(…11100001111000)に基づいて送信電力制御部123が無線送信部122の送信電力制御を行う。この状態は、正常な状態であり、移動局100での送信電力制御は、基地局200での受信SIRが目標SIRに近づくようになされる。

ここで、何らかの原因で、基地局200からの受信信号の品質が低下して受信 SIRが低下する (時刻 t 1 から時刻 t 2 までの間)。この状態では、受信SI Rと目標SIRとの関係に基づいて、送信電力制御ビット決定部118は、基地局200の送信電力を上昇させるための送信電力制御ビットを生成し、その送信電力制御ビットが移動局100から基地局200に送信されている。それにも係 わらず、基地局200からの受信信号の品質が低下して受信SIRが第一の閾値 Thaより小さくなると (時刻 t 2)、SIR監視部124における比較器131 の出力がハイレベルとなり、それに伴って、アップ/ダウンカウンタ135が起動され、アップ/ダウンカウンタ135の出力信号がハイレベルとなる。その結果、アンドゲート136、即ち、SIR監視部124から第二の状態 (ハイレベル) となる制御信号が出力される。

このようにSIR監視部124から出力される制御信号が第二の状態となると 、徐々上げビットパターン生成部125が起動されると共に、スイッチ126が この徐々上げビットパターン生成部125を送信電力制御部123に接続する状態に切換わる。それにより、送信電力制御部123は、徐々上げビットパターン 生成部125からの徐々上げビットパターンに基づいて無線送信部122の送信電力制御を行う。

25 上記徐々上げビットパターンが、例えば、(11101110111)となる場合、所定周期で3回の所定量(例えば、1dB)増加と1回の所定量減少とが交互になされることによって、送信電力は徐々に上昇する。その過程で、移動局100から送信される送信電力制御ビットの基地局200での受信品質が改善されると、基地局200では、移動局100にて生成された送信電力制御ビットに

基づいた正常な送信電力制御を行うようになる。

15

このように移動局100において、基地局200からの送信電力制御ビットに係わらず、徐々上げビットパターンに基づいた送信電力の自律的な制御がなされることにより、移動局100のSIR測定部115で測定される受信SIRが、 図13の点線で示すように更に低下する異常な挙動を示すことなく、徐々に上昇し、時刻t3で上記第一の閾値ThA以上になると、SIR監視部124における比較器131の出力がローレベルに立ち下がる。それにより、SIR監視部124からの制御信号が第一の状態(ローレベル)に切換わる。すると、スイッチ126が送信電力制御ビット抽出部119を送信電力制御部123に接続する状態に切換わり、送信電力制御部123は、上述した正常時と同様に、送信電力制御ビット抽出部119にて抽出された基地局200から送信される送信電力制御ビット(00111000011…)に基づいて無線送信部122の送信電力制御を行う。

移動局100では、目標SIRが受信される情報の品質(FER)に基づいて制御されている(アウターループ制御)。このため、受信SIRの絶対値だけを監視していても、必ずしもその受信SIRの異常を検出することができない。このため、この例では、更に、目標SIRから受信SIRを減算して得られるSIR R 差分値 Δ_{SIR} と第二の閾値 Th_B と比較し、その比較結果に基づいて、送信電力制御を行っている。

20 即ち、受信SIRが第一の閾値Tha以上となる状態であっても、SIR差分値 Δ SIRが第二の閾値ThB以上になると、SIR監視部124の比較器132の出力がハイレベルとなり、前述したのと同様に、SIR監視部124から第二の状態(ハイレベル)となる制御信号が出力される。この第二の状態となる制御信号により、上述したのと同様に、徐々上げビットパターンに基づいた送信電力の125 自律的な制御がなされる。

また、上記のように徐々上げビットパターンに基づいた送信電力の自律的な制御がなされている過程で、受信SIRがなかなか改善されない場合、当該受信SIRが第一の閾値ThA以上となる前にSIR監視部124におけるアップ/ダウンカウンタ135の計数値が所定値Nに達してしまう。即ち、送信電力の上昇

量が上限に達してしまう。すると、アップ/ダウンカウンタ135からの出力信号がローレベルに立下り、SIR監視部124からの制御信号が第一の状態に切換わる。これにより、上記のような徐々上げビットパターンに基づいた送信電力の自律的な制御が中断され、基地局200からの送信電力制御ビットに基づいた通常の送信電力制御が行なわれるようになる。

このように、徐々上げビットパターンの各ビットの値に応じてアップカウント及びダウンカウントを行うアップ/ダウンカウンタ135の計数値が所定値Nに達したときに、その徐々上げビットパターンに基づいた送信電力の自律的な制御を中断することにより、受信SIRの改善の見込みがない状態での無駄な送信電力の上昇を防止することができる。

10

15

20

25

上述したような移動局100での送信電力制御によれば、受信SIRに基づいて生成される送信電力制御ビットを基地局200に送信していいるにも係わらず、その受信SIRの改善がなされない場合に、移動局100での送信電力を徐々に上昇させるようにしているので、基地局200にて受信される送信電力制御ビットの品質を改善することができるようになる。その基地局200での受信送信電力制御ビットの品質の改善により、基地局200での送信電力制御が正常に行なわれるようになり、移動局100にて測定される受信SIRが連続して所定の品質(目標SIR)より低下することが防止されるようになる。

上述した第一の閾値Tha及び第二の閾値THBは、移動通信システムにおける実際の通信状況等に基づいて実験的に求められた適当な値に設定される。また、アップ/ダウンカウンタ135に設定される送信電力の上昇量の上限に対応した所定値Nは、受信SIRの改善特性や無駄のない電力制御などの兼ね合いなどに基づいて定められる。

なお、上記例では、受信SIRと第一の閾値Thaとの比較結果及びSIR差 分値Δsirと第二の閾値Thbとの比較結果に基づいて受信SIRが正常であるか 否かを判定しているが、いずれか一方の比較結果に基づいて受信SIRが正常か 否かを判定することもできる。特に、目標SIRを固定値として送信電力制御を 行う場合、上記両比較結果のいずれか一方に基づいて受信SIRの正常性を判定 すればよい。

5

10

15

20

25

閾値を用いて受信SIRの正常性を判定する手法は、上述した例に限られず、 正常から異常に移行する際の閾値と、異常から正常に復帰する際の閾値を別にす ることもできる。また、閾値で区別される状態(正常状態または異常状態)が所 定時間継続したときに、その状態であることの最終判定を行うようにしてもよい 。更に、閾値を用いた他の一般的な判定手法を用いることができる。

上記の例では、徐々上げビットパターンにより、電力増加及び電力減少を組み合わせて送信電力が徐々に上昇するようにしているが、電力増加と電力を維持するという制御状態を用いて、送信電力を徐々に上昇させることもできる。

上記例では、受信SIRが改善されるまで送信電力を徐々に上昇させるようにしているが、受信SIRが異常であると判定されたときに、送信電力を所定量だけ一気に上昇させ、その状態を維持して受信SIRが所定時間内に改善されるか否かを判定することもできる。この場合、その所定時間内に受信SIRがある状態まで改善された場合は、通常の送信電力制御に戻す。なお、この場合、受信SIRが改善されないまま比較的高い送信電力値を維持することによる無駄な制御が行なわれることを防止するという観点から、受信SIRがある状態まで改善されないまま上記所定時間が経過した場合には、通常の送信電力制御に戻すこともできる。

また、上記例では、徐々上げビットパターンに基づいた送信電力の自律的な制御を行っている過程で、その上昇量が上限に達したとき(アップ/ダウンカウンタ135の計数値が所定値Nに達したとき)に送信電力制御ビットに基づいた通常の送信電力制御に戻すようにしているが、その時点での送信電力値に固定するようにすることもできる。

上記SIR監視部124にて用いられる受信SIRは、上記例では、例えば、 各スロット毎に測定される値を用いたが、複数スロットに渡って平均化した値を 用いることもできる。

また、移動局100がソフトハンドオーバにより複数の基地局と無線接続される場合、各基地局から受信信号を合成した合成受信信号に対する受信SIRに基づいて上述した送信電力制御を行うことができる。

上述した送信電力制御は移動局100でなされるようにしたが、基地局100

でなされるようにしてもよい。

上記例において、SIR監視部124は、品質判定手順(手段)に対応し、徐々上げビットパターン生成部125及びスイッチ126は、自律制御手順(手段)に対応する。

5 図12に示す比較器131は、第一の閾値判定手順(手段)に対応し、減算器 132は差分値演算手順(手段)に対応し、比較器133は、第二の閾値判定手 順(手段)に対応する。

徐々上げビットパターン生成部125は、自律送信電力制御情報を生成する手順(手段)に対応し、スイッチ126は、制御切換え手順(手段)に対応する。

10 また、図12に示すアップ/ダウンカウンタ135は、判定手順(手段)に対応し、アンドゲート136は、自律制御停止手順(手段)に対応する。

次に、請求の範囲39~58の実施例について説明する。

(請求の範囲39~58の実施例)

以下、本発明の実施の形態を図面に基づいて説明する。

15 本発明の実施の一形態に係る送信電力制御方法が適用される移動通信システムは、前述した移動通信システムと同様、図10に示すように構成される。

図10において、移動局100と基地局200とが、CDMA方式に従って信号(パケット、制御信号、音声信号など)の送受信を行う。移動局100は、送受信装置110、信号処理部150及びユーザインタフェース160を有する。

20 また、基地局200は、送受信装置210及び信号処理部220を有する。

移動局100のユーザインタフェース160にてユーザから入力された情報(音声、文書、画像等)は、信号処理部150にて所定の形式の信号となるように処理される。信号処理部150からの信号は、送受信装置110に供給され、符号化処理、変調処理等の所定の処理が施される。そして、その処理により得られた信号が送受信法器110から其地目200に送信される。

25 た信号が送受信装置110から基地局200に送信される。

移動局100からの信号を受信した基地局200の送受信装置210は、その 受信信号に対して復調処理、復号処理等の所定の処理を施す。そして、送受信装 置210にて生成された信号が信号処理部220にてネットワーク上を伝送可能 な形式に変換され、その信号が信号処理部220からネットワークを介して通信

相手の端末に送信される。

5

10

15

20

25

基地局200において、ネットワークから供給される信号は、信号処理部220にて所定の形式となるように処理される。この信号処理部220からの信号は、送受信装置210に供給され、符号化処理、変調処理等の所定の処理が施される。その処理により得られた信号が送受信装置210から移動局100に送信される。

基地局200からの信号を受信した移動局100の送受信装置110は、その受信信号に対して復調処理、復号処理等の所定の処理を施す。そして、送受信装置110で生成された信号が信号処理部150にてユーザインタフェース160で処理可能な形式に変換され、その信号に基づいてユーザインタフェース160からユーザに対して情報(音声、文書(メール)、画像等)の提示がなされる。

移動局100の送受信装置110は、通常、基地局200から送信される送信電力制御ビット(電力増加または電力減少を表す送信電力制御情報)に基づいて送信電力制御(上り回線送信電力制御)を行う。基地局200の送受信装置210も、移動局100から送信される送信電力制御ビットに基づいて送信電力制御(下り回線送信電力制御)を行う。

移動局100の送受信装置110は、例えば、図14に示すように構成される

図14において、この送受信装置110は、送受分離部111を共用した送信 系と受信系とを有している。受信系は、無線受信部112、誤り訂正復号/誤り 検出部113、誤り率測定部114、SIR測定部115、SIR比較部116、目標SIR決定部117、送信電力制御ビット決定部118及び送信電力制御ビット抽出部119を有している。

基地局200から送信される信号が送受分離部111を介して無線受信部112に供給される。この無線受信部112は、送受分離部111から供給される受信信号に対して逆拡散処理及び復調処理を施してベースバンド信号を生成する。後述するように、上記受信信号は、基地局200から送信される情報データに対応したデータ信号と送信電力制御ビットに対応した制御信号とを含んでおり、その制御信号に対する復調処理にて得られたベースバンド信号は、送信電力制御ビ

5

15

20

25

ット抽出部119に供給される。送信電力制御ビット抽出部119は、そのベースバンド信号から送信電力制御ビットを復元する。

無線受信部112による上記データ信号に対する復調処理にて得られたベースバンド信号は、誤り訂正復号/誤り検出部113に供給され、フレーム単位に誤り訂正復号がなされると共に、例えば、CRC(cycle redundancy check)の手法に従って伝送誤りの有無の検出がなされる。その復号結果が情報出力として当該送受信装置110から信号処理部150(図10参照)に供給される。この誤り訂正復号/誤り検出部113は、更に、フレーム単位毎に上記伝送誤りの有無を表す誤り検出結果を出力する。

10 誤り率測定部114は、上記誤り訂正復号/誤り検出部113からの誤り検出 結果に基づいて、フレーム誤り率(FER: Frame Error Rate)を受信信号(希望波)から復元した情報の受信品質として演算する。

SIR測定部115は、無線受信部112にて得られた受信信号に基づいて受信SIR(希望波対干渉波及び雑音電力比)を演算する。この演算周期は、データのフレーム周期より短い。目標SIR決定部117は、誤り率測定部114から出力される情報の受信品質(FER)が目標品質となるように、目標SIRを決定する。具体的には、この目標SIR決定部117は、情報の受信品質が目標品質より高ければ、目標SIRの値を高くし、情報の受信品質が目標品質より高ければ、目標SIRの値を低くするような制御(アウターループ制御)を行う。SIR比較部116は、上記SIR測定部115からの受信SIRと目標SIR決定部117からの目標SIRとを比較し、その比較結果を出力する。

送信電力制御ビット決定部118は、SIR比較部116からの比較結果に基づいて、基地局200での送信電力制御に用いられるべき送信電力制御ビットを決定する(インナーループ制御)。受信SIRが目標SIRより小さい場合、希望波の受信レベルが低いとして、送信電力制御ビットが送信電力を増加させるべき値(例えば、「1」)に決定される。一方、受信SIRが目標SIRより大きい場合、希望波の受信レベルが高いとして、送信電力制御ビットが送信電力を低減させるべき値(例えば、「0」)に決定される。このように値の決定された送信電力制御ビットは、送信電力制御ビット決定部118から後述するような送信

系の無線送信部122に供給され、基地局200に伝送される。

5

20

25

上記のような構成の受信系は、更に、同期状態判定部130及び閉ループ制御 開始タイミング決定部135を有している。

移動局100は、基地局200に伝送すべきデータを送信するための実質的な上り回線通信を開始する前に、基地局200との間で所定のフォーマットとなる信号の送受信を行って同期をとるための処理を行う。この同期をとるための処理では、無線受信部112は、基地局200からの信号に基づいて同期引き込みを行い、その同期引き込みにより同期を確立させる。

上記同期状態判定部130は、無線受信部112での同期引き込みの状態を監視し、同期(上り同期)が確立されたか否かを判定する。この同期が確立されたことが判定されると、同期状態判定部130は、同期確立信号を出力する。また、上記閉ループ制御開始タイミング決定部135は、タイマ機能を有し、上記同期をとるための処理の過程で、当該送受信装置110の送信電力制御を行うために用いられるべき送信電力制御情報を切換えるための切換え制御信号を出力する。なお、この閉ループ制御開始タイミング決定部135の機能の詳細は、後述する。

移動局100の送信系では、前述したように信号処理部150(図10参照)から供給される情報に対して所定の処理、例えば、CRC の手法に従って誤り検出用のパリティビットをフレーム単位に付加する処理、このような処理により得られたフレーム単位のパリティ付きデータの誤り訂正符号化を行う処理等がなされる。このようにして得られた符号化データは、無線送信部122に供給される

無線送信部122は、上記のように供給される符号化データに対して変調処理を行ってデータ変調信号を生成する。また、無線送信部122は、前述したように送信電力制御ビット決定部118から供給される送信電力制御ビットに対して変調処理を行って制御ビット変調信号を生成し、この制御ビット変調信号と上記データ変調信号とを多重化する。そして、所定の拡散コードを用いてその多重化された信号の拡散処理がなされる。無線送信部122は、その拡散処理にて得られた信号を、送受分離部111を介して送信する。

5

10

15

20

25

この移動局100における送受信装置110の送信系は、更に、送信電力制御 部123、徐々上げビットパターン生成部125、スイッチ126及び送信開始 /停止制御部127を有している。

送信電力制御部123は、スイッチ126を介して供給される送信電力制御ビット抽出部119にて抽出された基地局200からの送信電力制御ビットまたは徐々上げビットパターン生成部125にて生成される送信電力制御ビット(以下、徐々上げビットパターンという)に基づいて無線送信部122での送信電力を制御する。徐々上げビットパターン生成部125にて生成される徐々上げビットパターンは、連続して電力増加を表す送信電力制御ビット(1,1,1,1,…)に基づいて制御される送信電力の変化より緩やかに変化する特性にて送信電力を上昇させるように制御するための送信電力制御ビットとなる。この徐々上げビットパターンは、例えば、電力増加を表す連続した2つのビット「1」と電力減少を表す1つのビット「0」が繰り返し配列されるパターン(1,1,0,1,1,0,1,1,0,…)となる。

前述したように、同期状態判定部130から同期確立信号が出力されると、送信開始/停止制御部127は、無線送信部122に基地局100での同期処理に必要な所定フォーマットの信号の送信を開始させる。送信開始/停止制御部127は、無線送信部122に上記所定フォーマットの信号の送信を開始させる際に、送信開始信号①を出力する。閉ループ制御開始タイミング決定部135は、送信開始/停止制御部127からの送信開始信号①により起動されるタイマを有している。この閉ループ制御開始タイミング決定部135は、上記タイマでの計測時間が所定時間に達したか否かを判定し、その計測時間が所定時間に達すると、切換え制御信号を出力する。

当該移動局100が基地局200に対する情報データの伝送を開始する前では、スイッチ126は、通常、送信電力制御部123を徐々上げビットパターン生成部125に接続する状態となる。この状態において、電力制御部123は、徐々上げビットパターン生成部125からの徐々上げビットパターンに基づいて無線送信部122の送信電力制御を行う。上記閉ループ制御開始タイミング決定部135から切換え制御信号が出力されると、スイッチ126は、送信電力制御部123を送信電力制御ビット抽出部119に接続する状態に切替わる。この状態

5

25

において、電力制御部123は、送信電力制御ビット抽出部119にて抽出される基地局200からの送信電力制御ビットに基づいて無線送信部122の送信電力制御を行う(閉ループ制御)。

なお、基地局200の送受信装置210は、移動局100の送受信装置110 と同様に、移動局100からの受信信号に対する受信SIRに基づいて送信電力 制御ビットを決定し、その送信電力制御ビットを移動局100に送信する。また 、基地局200の送受信装置210は、移動局100からの送信電力制御ビット に従って送信電力の制御を行う。

上記のような構成の移動通信システムにおいて、基地局200と移動局100 200間で情報データの伝送が開始される前に、従来のシステムと同様に、基地局200と移動局100は、共通制御チャネルを用いて種々の情報の送受信を行い、その後、上記各種の情報に基づいて決められた個別チャネル(拡散符号チャネル)を用いて所定フォーマットとなる信号の送受信を行って、同期をとるための処理を行う。この同期をとるための処理の基本的な手順は、図21に示すものと15同様である。

このような同期をとるための処理の過程で、移動局100での同期が確立すると(図21に示す③)、送受信装置110の同期状態判定部130から出力される同期確立信号に基づいた送信開始/停止制御部127の制御により、無線送信部122から所定フォーマットの信号の送信が開始される(図21に示す④)。

20 そして、その信号に対する送信電力制御が、例えば、図15に示すようになされる。この送信電力制御の開始と同時に、上記同期状態判定部130からの送信開始信号①により閉ループ制御開始タイミング決定部135のタイマが起動される

なお、基地局200は、当初、移動局100からの送信を受信していない状態で、下り送信を開始しなければならないので(図21に示す①参照)、例えば、 従来のシステムと同様に、連続的に電力増加を表すパターンの送信電力制御ビット(1,1,1,1,…)を送信する。

図15において、移動局100での同期が確立して、時刻t1から所定フォーマットの信号が無線送信部122から送信される際に、徐々上げビットパターン

生成部125からの徐々上げビットパターン(1,1,01,1,0,…)がスイッチ126を介して送信電力制御部123に供給される。送信電力制御部123は、その徐々上げビットパターンに従って、無線送信部122の送信電力を、例えば、伝搬損失等に基づいて決められた初期値P0から順次上昇させる。この場合、送信電力の上昇特性は、基地局200からの送信電力制御ビット(1,1,1,1,…)に従った送信電力の変化(二点鎖線参照)より緩やかに変化するものである。

このように送信電力が徐々に上昇されつつ無線送信部 122 から上記所定の信号が送信される過程で、その信号に基づいて基地局 200 で同期引き込みがなされ(図 21 に示す⑤)、例えば、時刻 t 21 において基地局 200 での同期が確立すると、基地局 200 は、上記のような連続的な電力増加を表す送信電力制御ビット($1,1,1,1,\cdots$)に代えて、移動局 100 からの信号に対する受信 SIR に基づいて決定される送信電力制御ビットの出力を開始する。

10

15

20

25

上記基地局200での同期が確立する時刻t21では、まだ、閉ループ制御開始タイミング決定部135は、タイマでの計測時間が所定時間(自律制御期間Ts)に達したと判定しないので、電力制御部123は、徐々上げビットパターンに従った送信電力制御を継続する。そして、時刻t3において、閉ループ制御開始タイミング決定部135にてタイマでの計測時間が所定時間に達したと判定されると、閉ループ制御開始タイミング決定部135から切換え制御信号が出力される。この切換え制御信号により、スイッチ126が、送信電力制御部123を送信電力制御ビット抽出部119に接続する状態に切替わる。以後、当該移動局100からの信号の受信SIRに基づいて決定される基地局200からの送信電力制御ビットに従って無線送信部122の送信電力制御(閉ループ制御)がなされる。

このような基地局200からの送信電力制御ビットに従って無線送信部122 の送信電力が制御されることにより、上記時刻t3以後の送信電力は、徐々に低下し、基地局200での受信SIRが目標SIRに維持され得る適正な値に維持されるようになる。このような状態において、所定のタイミングにて、移動局100の送受信装置110は、伝送すべきデータを含めた信号を送信するための実質的な上り回線通信を開始する。

上述したような基地局200と移動局100との間で情報データの伝送が開始される前における移動局100での送信電力制御によれば、移動局100での同期が確立した後に、当該移動局100から信号を送信する際に徐々上げビットパターン(1,1,0,1,1,0,…)に従って送信電力の制御がなされるので、送信電力が、従来のシステムのように急激に上昇することが防止される。また、このような徐々上げビットパターンに従った送信電力制御であっても、基地局200での受信品質(受信SIR)が所望の品質(目標SIR)に維持できる程度の送信電力値には比較的早期に達するので、基地局200での同期も比較的早期に確立することができる。

10 上記閉ループ制御開始タイミング決定部135のタイマに設定される所定時間は、上記徐々上げビットに従った送信電力制御がなされつつ移動局100から送信される信号に基づいて基地局200で同期の確立に要すると予想される時間に基づいて決められる。通常、その所定時間は、その予想される時間より僅かに長い時間に設定される。しかし、移動局100と基地局200との間の伝送路の状態によっては、基地局200での同期の確立に上記所定時間より長い時間を要してしまう場合がある。

このような場合、図15に示すように、徐々上げビットパターンに従った送信電力制御から基地局200からの送信電力制御ビットに従った送信電力に切換えられる時刻t3から基地局200での同期が実際に確立される時刻t22までの間は、基地局200からの連続して電力増加を表す送信電力制御ビット(1,1,1,1,…)に従って送信電力制御がなされる。この場合、時刻t3から時刻t22まで、送信電力は上昇するが、通常は、時刻t3と時刻t22との間の時間は僅かであるので、移動局100で費やされる送信電力の増分も比較的少なくて済む(図15における点線で示す特性参照)。

20

25 一方、時刻 t 3 から時刻 t 22 との間の時間が長くなる場合は、基地局100と移動局200との間の伝送路の状態が極めて良くない状態である。このような状態では、基地局200での同期を確立するために、本来、移動局100の送信電力を十分大きな値に制御しなければならないので、この時刻 t 3 と時刻 t 22の間でなされる連続して電力増加を表す送信電力制御ビットに従った送信電力制

御は、無駄なものではない。

5

10

15

上記閉ループ制御開始タイミング決定部135は、例えば、図16に示す手順に従って送信電力制御を切換えるための切換え制御信号を出力することもできる。この例では、図14に示すように、閉ループ制御開始タイミング決定部135は、上記送信開始/停止制御部127からの送信開始信号①と共に、送信電力制御ビット抽出部119にて抽出される基地局200からの送信電力制御ビット②の状態に基づいて送信電力制御の切換えタイミングを決定している。

また、閉ループ制御開始タイミング決定部135による図16に示す手順に従った処理により、移動局200の無線送信部122の送信電力は、例えば、図17に示すように変化する。

図16において、上記送信開始信号①に基づいて無線送信部122から基地局200での同期を確立するために用いられる信号の送信の開始(上り送信開始:図21に示す④参照)が認識されると(S1)、タイマTが起動される(S2)。そして、そのタイマTでの計測時間が所定時間T0に達したか否かが判定される(S3)。このタイマTの計測時間が所定時間T0に達していない状態(S3でNO)では、前述した例と同様に、送信電力制御部123は、徐々上げビットパターン生成部125からの徐々上げビットパターンに従って無線送信部122の送信電力を制御する。その結果、無線送信部122の送信電力は、上記徐々上げビットパターンに従って比較的緩やかな特性にて徐々に上昇する。

20 このような状態で、例えば、図17に示す時刻t2において、上記タイマTの計測時間が所定時間T0に達すると、カウンタnがゼロにリセットされ(S4)、その後、そのカウンタnが+1だけインクリメントされる(S5)。そして、閉ループ制御開始タイミング決定部135は、送信電力制御ビット抽出部119にて抽出された基地局200からの単一の送信電力制御ビットの値Bn(1または0であり、以下、TPCビット値という)を取得する(S6)。そして、そのTPCビット値Bnを用いて、移動平均値Anが

【数1】

$$A_{n} = \frac{1}{n_{0}} \{ (n_{0} - 1)A_{n-1} + B_{n} \} \qquad \cdots (1)$$

に従って演算される(S8)。

5

10

20

カウンタ値nが所定値n0 に達するまで(S8参照)、カウンタnのインクリメント(S5)、TPC ビット値Bn の取得(S6)、移動平均値An の演算(S7)が繰り返し実行される。そして、カウンタ値nが所定値n0 に達すると(S8でYES)、その時点で得られる移動平均値Anは、連続するn0個の TPC ビット値B1~Bn0 の平均値となる。TPC ビット値は、1または0であり、その移動平均値An は、その平均値演算(上記式(1)参照)に供される1となるTPC ビット値の数と0となる TPC ビット値の数の割合を反映させた値となる。

即ち、基地局200で同期が確立していない状態では、全て「1」となる送信電力制御ビットが基地局200から出力されるので、その移動平均値Anは、理想的には1となる。一方、基地局200での同期が確立した直後では、移動局200からの信号の受信品質(受信SIR)に基づいて決定される送信電力制御ビットが基地局200から出力されるので、TPCビット値Bnは0となる割合が高くなり、その移動平均値Anは、1より小さくなる。

従って、上記のようにカウンタ値 n が所定値 n 0 を超えると、TPC ビット値 Bn の移動平均値 An が基準値 α ($0 < \alpha < 1$) 以下であるか否かが判定される (S 9)。そして、その移動平均値 An がその基準値 α 以下となるまで、取得される TPC ビット値 Bn を用いて移動平均値 An が演算される (S 6 、S 7)。

そのような処理 (S5、S6、S7、S8、S9) を繰り返し実行する過程で、例えば、図17に示す時刻 t3 で基地局200での同期が確立すると、それ以後、基地局200から0となる送信電力制御ビットが送信される頻度が高くなり

5

10

15

20

25

、図17に示す時刻 t 4 で、その移動平均値An が基準値 α 以下になると(S 9 でYES)、閉ループ制御開始タイミング決定部135は、切換え制御信号を出力する(S 10)。

この切換え制御信号によりスイッチ126は、送信電力制御部123に送信電力制御ビット抽出部119を接続する状態となり、送信電力制御部123は、送信電力制御ビット抽出部119にて抽出される基地局200からの送信電力制御ビットに基づいて無線送信部122の送信電力制御を行う。従って、図17に示す時刻t4以降では、無線送信部122の送信電力は順次低下し、移動局100の基地局200での受信SIRが目標SIRに維持できる程度の送信電力値に制御されるようになる。

上記の例では、基地局200での同期が確立する前には、当該基地局200から全て「1」となる送信電力制御ビットが送信され、同期が確立した後には、当該基地局200から移動局100からの信号の受信品質(受信SIR)に基づいて決定された送信電力制御ビット(閉ループ送信電力制御ビット)が送信されることを利用し、閉ループ制御開始タイミング決定部135が基地局200での同期が確立したか否かを判定している。即ち、閉ループ制御開始タイミング決定部135は、基地局200から送信される送信電力制御ビットが、全て「1」となるパターンから「0」と「1」が混在するパターンに変わったことを検出することにより、基地局200での同期が確立したことを検出する。

また、上記のように基地局200から1となる送信電力制御ビットの数と0となる送信電力制御ビットの数との割合に基づいて、徐々上げパターンに従った送信電力の終了タイミングを判定するだけでなく、0となる送信電力制御ビットの所定の期間の累計値に基づいて判定することもできる。

なお、図17において、時刻 t2 から時刻 t4 までの時間が、図16に示すS $5\sim S9$ の処理を繰り返し実行している期間(監視期間Tw)となる。この監視期間Tw では、基地局 200 からの送信電力制御ビットが監視されると共に、徐々上げビットパターンに従って無線送信機 122 の送信電力制御が行なわれる

また、上記基地局200からの送信電力制御ビットの監視は、移動局100か

らの信号の送信が開始された時刻 t 2 から開始することもできる。しかし、上記例では、移動局100からの信号の送信が開始された時刻 t 2 から所定時間 T 0 は、上述したような送信電力制御の監視がなされない。このため、この期間で、送信電力制御ビットの受信誤りがあっても、その誤りビットは上記監視の対象にはならない。送信電力制御ビットのパターンの変化が見込まれる期間だけ当該送信電力ビットの監視を行えばよいので、移動局100での処理の負担が低減される。

移動局100の送受信装置110は、例えば、図18に示すように構成することもできる。この例では、移動局100での同期が確立して当該移動局100から所定フォーマットの信号を基地局200に送信する際に、基地局200から送信される送信電力制御ビットに基づいてこの送信電力制御ビットによる送信電力の変化より緩やかに変化する特性に従って送信電力を制御するための送信電力制御情報(以下、1/N 送信電力制御ビットという)を生成する。そして、その1/N 送信電力制御ビットに従って移動局100の送信電力を制御するようにしている。なお、図18において、図14と同様の部位には同じ参照番号が付されている

10

15

20

25

図18において、この送受信装置110は、前述した例と同様に、送受分離部111を共用する受信系及び送信系を有する。当該受信系は、前述した例と同様に、無線受信部112、誤り訂正復号/誤り検出部113、誤り率測定部114、SIR測定部115、SIR比較部116、目標SIR決定部117、送信電力制御ビット決定部118、送信電力制御ビット抽出部119及び同期状態判定部130を有している。また、上記送信系は、前述した例と同様に、無線送信部122及び送信開始/停止制御部127を有している。

送信系は、更に、送信電力制御部123a、1/N 送信電力制御部123b、制御切換えスイッチ128を有している。制御切換えスイッチ128は、所定の制御部(図示略)からの切換え制御信号によって、無線送信部122を1/N 送信電力制御部123bに接続する状態から、無線送信部122を送信電力制御部123aに接続する状態に切替わる。送信電力制御部123aは、送信電力制御ビット抽出部119にて抽出される基地局200からの送信電力制御ビットがスイ

ッチ128を介して供給されると、その送信電力制御ビットに基づいて無線送信部122の電力制御を行う。各送信電力制御ビットは、1スロットに割当てられており、送信電力制御部123aは、その送信電力制御ビットに従って、無線送信部122の送信電力をスロット毎に更新する。

- 5 1/N 送信電力制御部123bは、送信電力制御ビット抽出部119にて抽出される基地局200からの送信電力制御ビットをNビット(例えば、3ビット)ずつ走査し、その中で最も多い値となる代表ビット(以下、1/N 送信電力制御ビットという)を決める。そして、1/N 送信電力制御部123bは、その1/N 送信電力制御ビットに従ってNスロット毎に無線送信部の送信電力を更新する。
- 10 例えば、図19に示すように、移動局100での同期が確立し、無線送信部122から所定フォーマットの信号の送信が時刻 t1 で開始されると、1/N 送信電力制御部123bが、送信電力制御ビットから生成される 1/N 送信電力制御ビットに基づいて無線送信部122の送信電力を初期値から、3スロット(N=3)毎に更新する。
- 15 例えば、図19に示すように、送信電力制御ビットが、 1111111011111011111000000011110011 となる場合、

1/N 送信電力制御ビットは、

. 1 . . 1 . . 1 . . 1 . . 1 . . 1 . . 0 . . 0 . . 0 . . 1 . . 1 ...

20 となる。

25

このような 1/N 送信電力制御ビットに基づいて3スロット毎に更新されるように制御される送信電力は、元の送信電力制御ビットに基づいて各スロット毎に更新されるように制御される送信電力より緩やかに変化する(図19における点線の特性、及び実線の特性参照)。従って、無駄な電力消費を行うことなく、基地局200での同期を確立させることができるようになる。

このように送信電力制御がなされつつ移動局100から送信される信号に基づいて、例えば、図19に示す時刻t2において、基地局200での同期が確立すると、以後、基地局200は、移動局100からの信号の受信品質(受信SIR)に基づいて決められる送信電力制御ビットを送信する。

5

10

20

25

移動局100では、1/N 送信電力制御部123bが、送信電力制御ビット抽出部119にて抽出される上記送信電力制御ビットから前述した手法に従って1/N 送信電力制御ビットを決定し、その1/N 送信電力制御ビットに基づいて上記と同様の送信電力制御を継続する。そして、予め定めた所定のタイミングになると(図19における時刻t3)、所定の制御部からの切換え制御信号により、制御切換えスイッチ128は、無線送信部122を送信電力制御部123aに接続する状態に切替わる。

それにより、送信電力制御部123aは、送信電力制御ビット抽出部119に て抽出される基地局200からの送信電力制御ビットに基づいて無線送信部12 2の送信電力をスロット毎に更新する。

上記例では、送信電力制御ビットをNビットずつ走査して、その中で最も多い値となるビットを 1/N 送信電力制御ビットとして決めているが、そのNビット毎の平均値等に基づいて決めることもできる。

(時刻 t 3) は、比較的ラフに、かつ遅目に設定することができる。

上記各例において、徐々上げビットパターンに従った送信電力制御は、自律制御手順(手段)に対応し、閉ループ制御開始タイミング決定部135は、自律制御停止条件判定手順(手段)に対応し、スイッチ126は、制御切換え手順(手段)に対応する。

また、図18に示す 1/N 送信電力制御部123.bは、緩特性送信電力制御手順(手段)に対応し、図18に示す切換え制御信号を出力する所定の制御部は、

緩特性送信電力制御停止判定手順(手段)に対応し、図18に示す制御切換えスイッチ128は、制御切換え手順(手段)に対応する。

請求の範囲

1. 移動通信システムにおいて移動局と無線接続される複数の基地局のそれぞれが受信信号品質に基づいて決定した送信電力制御情報を移動局に送信した際に移動局にて得られる各基地局からの送信電力制御情報に基づいて移動局の送信電力を制御する送信電力制御装置において、

各基地局から固定的な送信電力にて送信される所定の信号に基づいて移動局と 各基地局との間の電波伝送路での伝搬損失を演算する伝搬損失演算手段と、

移動局にて得られる各基地局からの送信電力制御情報と、上記伝搬損失演算手 段にて演算された各基地局と移動局との間の電波伝送路の伝搬損失とに基づいて 移動局の送信電力制御に用いられるべき送信電力制御情報を決定する送信電力制 御情報決定手段とを有する送信電力制御装置。

2. 請求項1記載の送信電力制御装置において、

5

10

15 上記送信電力制御情報決定手段は、移動局との間の電波伝送路の伝搬損失がより小さい基地局からの送信電力制御情報に対する重みがより大きくなるように、 移動局にて得られる各基地局からの送信電力制御情報に対して重み付けを行って 重み補正制御情報を生成する重み補正手段と、

該重み補正手段にて得られた各基地局からの送信電力制御情報に対応した該重 20 み補正制御情報を合成して合成送信電力制御情報を生成する合成手段とを有し、 該合成手段にて得られた合成送信電力制御情報に基づいて移動局の送信電力制 御に用いられるべき送信電力制御情報を決定するようにした送信電力制御装置。

- 3. 請求項2記載の送信電力制御装置において、
- 25 上記各基地局から送信される送信電力制御情報は、電力増加の制御状態を表す 第一の値及び電力減少の制御状態を表す第二の値を取り得る情報であると共に、 移動局が各基地局からの送信電力制御情報を軟判定値として取得し、

上記送信電力制御情報決定手段は、上記合成手段にて得られた合成送信電力制 御情報の値を所定の閾値を用いて硬判定する硬判定手段を有し、その硬判定結果

に基づいて移動局の送信電力制御に用いられるべき送信電力制御情報を決定する ようにした送信電力制御装置。

- 4. 請求項3記載の送信電力制御装置において、
- 5 上記硬判定手段にて用いられる上記所定の閾値は、各基地局から送信される送信電力制御情報が取り得る第一の値と第二の値との中間値より所定量だけ第一の値寄りの値となる送信電力制御装置。
 - 5. 請求項2記載の送信電力制御装置において、
- 10 上記各基地局から送信される送信電力制御情報は、電力増加の制御状態を表す 第一の値及び電力減少の制御状態を表す第二の値を取り得る情報であると共に、 移動局が各基地局からの送信電力制御情報を軟判定値として取得し、

上記送信電力制御情報決定手段は、上記合成手段にて得られた合成送信電力情報の値を第一の閾値を用いて硬判定する第一の硬判定手段と、

15 上記合成送信電力制御情報の値を上記第一の閾値と異なる第二の閾値を用いて 硬判定する第二の硬判定手段と、

上記第一の硬判定手段での判定結果及び上記第二の硬判定手段での判定結果に基づいて、電力増加の制御状態を表す第一の制御情報、電力減少の制御状態を表す第二の制御情報及び電力維持の制御状態を表す第三の制御情報のいずれかを生成する制御情報生成手段とを有し、

該制御情報生成手段にて生成された制御情報を移動局の送信電力制御に用いられるべき送信電力制御情報として決定するようにした送信電力制御装置。

6. 請求項1記載の送信電力制御装置において、

20

25 上記送信電力制御情報決定手段は、移動局にて得られる各基地局からの送信電力制御情報から、上記伝搬損失演算手段にて演算された移動局との間の電波伝送路の伝搬損失が最小となる基地局からの送信電力制御情報を選択する選択手段を有し、

該選択手段にて選択された送信電力制御情報に基づいて移動局の送信電力制御

に用いられるべき送信電力制御情報を決定するようにした送信電力制御装置。

7. 請求項6記載の送信電力制御装置において、

5

10

15

上記各基地局から送信される送信電力制御情報は、電力増加の制御状態を表す 第一の値及び電力減少の制御状態の第二の値を取り得る情報であると共に、移動 局が各基地局からの送信電力制御情報を上記値の軟判定値として取得し、

上記送信電力制御情報決定手段は、上記選択手段にて選択された送信電力制御情報の値を所定の閾値を用いて硬判定する硬判定手段を有し、その硬判定結果に基づいて移動局の送信電力制御に用いられるべき送信電力制御情報を決定するようにした送信電力制御装置。

8. 請求項7記載の送信電力制御装置において、

上記硬判定手段にて用いられる上記所定の閾値は、各基地局から送信される送信電力制御情報が取り得る第一の値と第二の値との中間値より所定量だけ第一の値寄りの値となる送信電力制御装置。

9. 請求項6記載の送信電力制御装置において、

上記各基地局から送信される送信電力制御情報は、電力増加の制御状態を表す 第一の値及び電力減少の制御状態を表す第二の値を取り得る情報であると共に、

20 移動局が各基地局からの送信電力制御情報を軟判定値として取得し、

上記送信電力制御情報決定手段は、上記選択手段にて選択された送信電力情報 の値を第一の閾値を用いて硬判定する第一の硬判定手段と、

上記選択された送信電力制御情報の値を上記第一の閾値と異なる第二の閾値を 用いて硬判定する第二の硬判定手段と、

25 上記第一の硬判定手段での判定結果及び上記第二の硬判定手段での判定結果に 基づいて、電力増加の制御状態を表す第一の制御情報、電力減少の制御状態を表 す第二の制御情報及び電力維持の制御状態を表す第三の制御情報のいずれかを生 成する制御情報生成手段とを有し、

該制御情報生成手段にて生成された制御情報を移動局の送信電力制御に用いら

れるべき送信電力制御情報として決定する送信電力制御装置。

10. 請求項1記載の送信電力制御装置において、

上記送信電力制御情報決定手段は、移動局との間の電波伝送路の伝搬損失がよりからい基地局からの送信電力制御情報に対する重みがより大きくなるように、 移動局にて得られる各基地局からの送信電力制御情報に対して重み付けを行って 重み補正制御情報を生成する重み補正手段と、

重み補正手段にて得られた各基地局からの送信電力制御情報に対応した該重み 補正制御情報のうちから電力減少の制御状態を表す送信電力制御情報により近い 10 補正情報が優先されるように決められた重み補正制御情報に基づいて制御情報を 生成する制御情報生成手段とを有し、

該制御情報生成手段にて生成された制御情報を移動局の送信電力制御に用いられるべき送信電力制御情報として決定するようにした送信電力制御装置。

15 11. 請求項10記載の送信電力制御装置において、

上記各基地局から送信される送信電力制御情報は、電力増加の制御状態を表す 第一の値及び電力減少の制御状態を表す第二の値を取り得る情報であると共に、 移動局が各基地局からの送信電力制御情報を軟判定値として取得し、

上記制御情報生成手段は、上記重み補正手段にて得られた各基地局からの送信 20 電力制御情報に対応した該重み補正制御情報の値を所定の閾値を用いて硬判定す る硬判定手段と、

各基地局からの送信電力制御情報に対応した硬判定結果のいずれかを電力減少の制御状態を表す硬判定結果が優先されるように選択する選択手段とを有し、該選択手段にて選択された硬判定結果に基づいて制御情報を生成するようにした送信電力制御装置。

12. 請求項1記載の送信電力制御装置において、

25

上記送信電力制御決定手段は、上記伝搬損失演算手段にて演算された各伝搬損 失が所定の伝搬損失より小さいか否かを判定する伝搬損失判定手段と、

5

10

20

該伝搬損失判定手段にて上記所定の伝搬損失より小さいと判定された伝搬損失が1つである場合、その判定された伝搬損失に対応した基地局からの送信電力制御情報に基づいて制御情報を生成し、上記伝搬損失判定手段にて上記所定の伝搬損失より小さいと判定された伝搬損失が複数となる場合、その複数の伝搬損失に対応した各基地局からの送信電力制御情報のうちから電力減少の制御状態を表す送信電力制御情報により近い送信電力制御情報が優先されるように決められた送信電力制御情報に基づいて制御情報を生成し、更に、上記伝搬損失判定手段にて全ての伝搬損失が上記所定の伝搬損失より小さくないと判定された場合、各基地局からの送信電力制御情報のうちから電力減少の制御状態を表す送信電力制御情報により近い送信電力制御情報が優先されるように決められた送信電力制御情報により近い送信電力制御情報が優先されるように決められた送信電力制御情報に基づいて制御情報を生成する制御情報生成手段とを有し、

該制御情報生成手段にて生成された制御情報を移動局の送信電力制御に用いられるべき送信電力制御情報として決定するようにした送信電力制御装置。

13. 移動通信システムにおいて移動局と無線接続される複数の基地局のそれぞれが受信信号品質に基づいて決定した送信電力制御情報を移動局に送信した際に移動局にて得られる各基地局からの送信電力制御情報に基づいて移動局の送信電力を制御する送信電力制御装置において、

各基地局から固定的な送信電力にて送信される所定の信号に基づいて移動局と 各基地局との間の電波伝送路での伝搬損失を演算する伝搬損失演算手段と、

移動局でのフェージングの状態を測定するフェージング測定手段と、

該フェージング測定手段にて測定された移動局でのフェージングの状態が所定 の状態より良好であるか否かを判定するフェージング状態判定手段と、

該フェージング状態判定手段にて移動局でのフェージングの状態が所定の状態 25 より良好であると判定されたときに第一の送信電力制御情報決定手段を有効にし 、該フェージング状態判定手段にて移動局でのフェージングの状態が所定の状態 より良好でないと判定されたときに第二の送信電力制御情報決定手段を有効にす る切換え制御手段とを有し、

上記第一の送信電力制御情報決定手段は、移動局との間の電波伝送路の伝搬損

5

10

20

25

失がより小さい基地局からの送信電力制御情報に対する重みがより大きくなるように、移動局にて得られる各基地局からの送信電力制御情報に対して重み付けを 行って重み補正制御情報を生成する重み補正手段と、

該重み補正手段にて得られた各基地局からの送信電力制御情報に対応した該重 み補正制御情報を合成して合成送信電力制御情報を生成する合成手段とを有し、

該合成手段にて得られた合成送信電力制御情報に基づいて移動局の送信電力制御に用いられるべき送信電力制御情報を決定するようにし、

上記第二の送信電力制御情報決定手段は、移動局にて得られる各基地局からの 送信電力制御情報から、上記伝搬損失演算手段にて演算された移動局との間の電 波伝送路の伝搬損失が最小となる基地局からの送信電力制御情報を選択する選択 手段を有し、

該選択手段にて選択された送信電力制御情報に基づいて移動局での送信電力制御に用いられるべき送信電力制御情報を決定するようにした送信電力制御装置。

14. 移動通信システムにおいて移動局と無線接続される複数の基地局のそれぞれが受信信号品質に基づいて決定した送信電力制御情報を移動局に送信した際に移動局にて得られる各基地局からの送信電力制御情報に基づいて移動局の送信電力制御する送信電力制御装置において、

各基地局から固定的な送信電力にて送信される所定の信号に基づいて移動局が 無線接続すべき基地局を決定するために用いられる移動局と各基地局との間の伝 送路品質を測定する伝送路品質測定手段と、

移動局にて得られる各基地局からの送信電力制御情報と、上記伝送路品質測定 手段にて得られた移動局と各基地局との間の伝送路品質とに基づいて移動局の送 信電力制御に用いられるべき送信電力制御情報を決定する送信電力制御情報決定 手段とを有する送信電力制御装置。

15.移動通信システムにおいて移動局と無線接続される複数の基地局のそれぞれが受信信号品質に基づいて決定した電力増加の制御状態を表す第一の値及び電力減少の制御状態を表す第二の値を取り得る情報となる送信電力制御情報を移動

局に送信した際に移動局にて得られる各基地局からの送信電力制御情報の軟判定 値に基づいて移動局の送信電力を制御する送信電力制御装置において、

各基地局から固定的な送信電力にて送信される所定の信号に基づいて移動局と 各基地局との間の伝送路品質を測定する伝送路品質測定手段と、

5 移動局にて得られる各基地局からの送信電力制御情報の軟判定値と、上記伝送 路品質測定手段にて測定された各基地局と移動局との間の伝送路品質に基づいて 移動局の送信電力制御に用いられるべき送信電力制御情報を決定する送信電力制 御情報決定手段とを有し、

該送信電力制御手段は、移動局との間の伝送路品質がより良好な基地局からの 10 送信電力制御情報に対する重みがより大きくなるように、移動局にて得られる各 基地局からの送信電力制御情報の軟判定値に対して重み付けを行って重み補正制 御情報を生成する重み補正手段と、

該重み補正手段にて得られた各基地局からの送信電力制御情報に対応した該重 み補正制御情報を合成して合成送信電力制御情報を生成する合成手段と、

15 該合成手段にて得られた合成送信電力制御情報の値を、各基地局から送信される送信電力制御情報が取り得る第一の値と第二の値との中間値より所定量だけ第 一の値寄りの値となる閾値を用いて硬判定する硬判定手段とを有し、

その硬判定結果に基づいて移動局の送信電力制御に用いられるべき送信電力制御情報を決定するようにした送信電力制御装置。

20

25

16.移動通信システムにおいて移動局と無線接続される複数の基地局のそれぞれが受信信号品質に基づいて決定した電力増加の制御状態を表す第一の値及び電力減少の制御状態を表す第二の値を取り得る情報となる送信電力制御情報を移動局に送信した際に移動局にて得られる各基地局からの送信電力制御情報の軟判定値に基づいて移動局の送信電力を制御する送信電力制御装置において、

各基地局から固定的な送信電力にて送信される所定の信号に基づいて移動局と 各基地局との間の伝送路品質を測定する伝送路品質測定手段と、

移動局にて得られる各基地局からの送信電力制御情報の軟判定値と、上記伝送 路品質測定手段にて測定された各基地局と移動局との間の伝送路品質に基づいて

5

15

移動局の送信電力制御に用いられるべき送信電力制御情報を決定する送信電力制 御情報決定手段とを有し、

該送信電力制御手段は、移動局との間の伝送路品質がより良好な基地局からの送信電力制御情報に対する重みがより大きくなるように、移動局にて得られる各基地局からの送信電力制御情報の軟判定値に対して重み付けを行って重み補正制御情報を生成する重み補正手段と、

該重み補正手段にて得られた各基地局からの送信電力制御情報に対応した該重 み補正制御情報を合成して合成送信電力制御情報を生成する合成手段と、

該合成手段にて得られた合成送信電力制御情報の値を第一の閾値を用いて硬判 10 定する第一の硬判定手段と、

上記合成送信制御情報の値を上記第一の閾値と異なる第二の閾値を用いて硬判 定する第二の硬判定手段と、

上記第一の硬判定手段での判定結果及び第二の硬判定手段での判定手段に基づいて、電力増加の制御情報を表す第一の制御情報、電力減少の制御状態を表す第二の制御情報及び電力維持の制御状態を表す第三の制御情報のいずれかを生成する制御情報生成手段とを有し、

該制御情報生成手段にて生成された制御情報を移動局の送信電力制御に用いられるべき送信電力制御情報として決定するようにした送信電力制御装置。

20 17.移動通信システムにおいて移動局と無線接続される複数の基地局のそれぞれが受信信号品質に基づいて決定した送信電力制御情報を移動局に送信した際に移動局にて得られる各基地局からの送信電力制御情報に基づいて移動局の送信電力を制御する送信電力制御装置において、

各基地局から固定的な送信電力にて送信される所定の信号に基づいて移動局と 25 各基地局との間の伝送路品質を測定する伝送路品質測定手段と、

移動局でのフェージングの状態を測定するフェージング測定手段と、

該フェージング測定手段にて測定された移動局でのフェージングの状態が所定 の状態より良好であるか否かを判定するフェージング状態判定手段と、

該フェージング状態判定手段にて移動局でのフェージングの状態が所定の状態

より良好であると判定されたときに第一の送信電力制御情報決定手段を有効にし、該フェージング状態判定手段にて移動局でのフェージングの状態が所定の状態より良好でないと判定されたときに第二の送信電力制御情報決定手段を有効にする切換え制御手段とを有し、

5 上記第一の送信電力制御情報決定手段は、移動局との間の伝送路品質がより良好な基地局からの送信電力制御情報に対する重みがより大きくなるように、移動局にて得られる各基地局からの送信電力制御情報に対して重み付けを行って重み補正制御情報を生成する重み補正手段と、

該重み補正手段にて得られた各基地局からの送信電力制御情報に対応した該重 み補正制御情報を合成して合成送信電力制御情報を生成する合成手段とを有し、

10

15

該合成手段にて得られた合成送信電力制御情報に基づいて移動局の送信電力制 御に用いられるべき送信電力制御情報を決定するようにし、

上記第二の送信電力制御情報決定手段は、移動局にて得られる各基地局からの送信電力制御情報から、上記伝送路品質測定手段にて測定された移動局との間の 伝送路品質が最良となる基地局からの送信電力制御情報を選択する選択手段を有 し、

該選択手段にて選択された送信電力制御情報に基づいて移動局での送信電力制 御に用いられるべき送信電力制御情報を決定するようにした送信電力制御装置。

20 18.移動通信システムにおいて移動局と無線接続される複数の基地局のそれぞれが受信信号品質に基づいて決定した送信電力制御情報を移動局に送信した際に移動局にて得られる各基地局からの送信電力制御情報に基づいて移動局の送信電力を制御する送信電力制御方法において、

各基地局から固定的な送信電力にて送信される所定の信号に基づいて移動局と 25 各基地局との間の電波伝送路での伝搬損失を演算する伝搬損失演算手順と、

移動局にて得られる各基地局からの送信電力制御情報と、上記伝搬損失演算手順にて演算された各基地局と移動局との間の電波伝送路の伝搬損失とに基づいて 移動局の送信電力制御に用いられるべき送信電力制御情報を決定する送信電力制御情報決定手順とを有する送信電力制御方法。

19. 移動通信システムにおいて移動局と無線接続される複数の基地局のそれぞれが受信信号品質に基づいて決定した送信電力制御情報を移動局に送信した際に移動局にて得られる各基地局からの送信電力制御情報に基づいて移動局の送信電力を制御する送信電力制御方法において、

各基地局から固定的な送信電力にて送信される所定の信号に基づいて移動局と 各基地局との間の電波伝送路での伝搬損失を演算する伝搬損失演算手順と、

移動局でのフェージングの状態を測定するフェージング測定手順と、

5

15

25

該フェージング測定手段にて測定された移動局でのフェージングの状態が所定 10 の状態より良好であるか否かを判定するフェージング状態判定手順と、

該フェージング状態判定手段にて移動局でのフェージングの状態が所定の状態より良好であると判定されたときに第一の送信電力制御情報決定手順を有効にし、該フェージング状態判定手段にて移動局でのフェージングの状態が所定の状態より良好でないと判定されたときに第二の送信電力制御情報決定手順を有効にする切換え制御手順とを有し、

上記第一の送信電力制御情報決定手順は、移動局との間の電波伝送路の伝搬損 失がより小さい基地局からの送信電力制御情報に対する重みがより大きくなるよ うに、移動局にて得られる各基地局からの送信電力制御情報に対して重み付けを 行って重み補正制御情報を生成する重み補正手順と、

20 該重み補正手順にて得られた各基地局からの送信電力制御情報に対応した該重 み補正制御情報を合成して合成送信電力制御情報を生成する合成手順とを有し、 該合成手段にて得られた合成送信電力制御情報に基づいて移動局の送信電力制 御に用いられるべき送信電力制御情報を決定するようにし、

上記第二の送信電力制御情報決定手順は、移動局にて得られる各基地局からの 送信電力制御情報から、上記伝搬損失演算手順にて演算された移動局との間の電 波伝送路の伝搬損失が最小となる基地局からの送信電力制御情報を選択する選択 手順を有し、

該選択手順にて選択された送信電力制御情報に基づいて移動局での送信電力制 御に用いられるべき送信電力制御情報を決定するようにした送信電力制御方法。

5

20

20. 移動通信システムにおいて移動局と無線接続される複数の基地局のそれぞれが受信信号品質に基づいて決定した送信電力制御情報を移動局に送信した際に移動局にて得られる各基地局からの送信電力制御情報に基づいて移動局の送信電力を制御する送信電力制御方法において、

各基地局から固定的な送信電力にて送信される所定の信号に基づいて移動局が 無線接続すべき基地局を決定するために用いられる移動局と各基地局との間の伝 送路品質を測定する伝送路品質測定手順と、

移動局にて得られる各基地局からの送信電力制御情報と、上記伝送路品質測定 10 手順にて得られた移動局と各基地局との間の伝送路品質とに基づいて移動局の送 信電力制御に用いられるべき送信電力制御情報を決定する送信電力制御情報決定 手順とを有する送信電力制御方法。

21. 移動通信システムにおいて移動局と無線接続される複数の基地局のそれぞ れが受信信号品質に基づいて決定した電力増加の制御状態を表す第一の値及び電 力減少の制御状態を表す第二の値を取り得る情報となる送信電力制御情報を移動 局に送信した際に移動局にて得られる各基地局からの送信電力制御情報の軟判定 値に基づいて移動局の送信電力を制御する送信電力制御方法において、

各基地局から固定的な送信電力にて送信される所定の信号に基づいて移動局と 各基地局との間の伝送路品質を測定する伝送路品質測定手順と、

移動局にて得られる各基地局からの送信電力制御情報の軟判定値と、上記伝送路品質測定手順にて測定された各基地局と移動局との間の伝送路品質に基づいて移動局の送信電力制御に用いられるべき送信電力制御情報を決定する送信電力制御情報決定手順とを有し、

25 該送信電力制御手順は、移動局との間の伝送路品質がより良好な基地局からの 送信電力制御情報に対する重みがより大きくなるように、移動局にて得られる各 基地局からの送信電力制御情報の軟判定値に対して重み付けを行って重み補正制 御情報を生成する重み補正手順と、

該重み補正手順にて得られた各基地局からの送信電力制御情報に対応した該重

み補正制御情報を合成して合成送信電力制御情報を生成する合成手順と、

該合成手順にて得られた合成送信電力制御情報の値を、各基地局から送信される送信電力制御情報が取り得る第一の値と第二の値との中間値より所定量だけ第一の値寄りの値となる閾値を用いて硬判定する硬判定手順とを有し、

5 その硬判定結果に基づいて移動局の送信電力制御に用いられるべき送信電力制 御情報を決定するようにした送信電力制御方法。

22. 移動通信システムにおいて移動局と無線接続される複数の基地局のそれぞれが受信信号品質に基づいて決定した電力増加の制御状態を表す第一の値及び電力減少の制御状態を表す第二の値を取り得る情報となる送信電力制御情報を移動局に送信した際に移動局にて得られる各基地局からの送信電力制御情報の軟判定値に基づいて移動局の送信電力を制御する送信電力制御方法において、

10

20

各基地局から固定的な送信電力にて送信される所定の信号に基づいて移動局と 各基地局との間の伝送路品質を測定する伝送路品質測定手順と、

15 移動局にて得られる各基地局からの送信電力制御情報の軟判定値と、上記伝送 路品質測定手順にて測定された各基地局と移動局との間の伝送路品質に基づいて 移動局の送信電力制御に用いられるべき送信電力制御情報を決定する送信電力制 御情報決定手順とを有し、

該送信電力制御手順は、移動局との間の伝送路品質がより良好な基地局からの 送信電力制御情報に対する重みがより大きくなるように、移動局にて得られる各 基地局からの送信電力制御情報の軟判定値に対して重み付けを行って重み補正制 御情報を生成する重み補正手順と、

該重み補正手順にて得られた各基地局からの送信電力制御情報に対応した該重 み補正制御情報を合成して合成送信電力制御情報を生成する合成手順と、

25 該合成手順にて得られた合成送信電力制御情報の値を第一の閾値を用いて硬判 定する第一の硬判定手順と、

上記合成送信制御情報の値を上記第一の閾値と異なる第二の閾値を用いて硬判定する第二の硬判定手順と、

上記第一の硬判定手段での判定結果及び第二の硬判定手段での判定手段に基づ

いて、電力増加の制御情報を表す第一の制御情報、電力減少の制御状態を表す第 二の制御情報及び電力維持の制御状態を表す第三の制御情報のいずれかを生成す る制御情報生成手順とを有し、

該制御情報生成手順にて生成された制御情報を移動局の送信電力制御に用いら 5 れるべき送信電力制御情報として決定するようにした送信電力制御方法。

23.移動通信システムにおいて移動局と無線接続される複数の基地局のそれぞれが受信信号品質に基づいて決定した送信電力制御情報を移動局に送信した際に移動局にて得られる各基地局からの送信電力制御情報に基づいて移動局の送信電力制御する送信電力制御方法において、

各基地局から固定的な送信電力にて送信される所定の信号に基づいて移動局と 各基地局との間の伝送路品質を測定する伝送路品質測定手順と、

移動局でのフェージングの状態を測定するフェージング測定手順と、

10

20

該フェージング測定手段にて測定された移動局でのフェージングの状態が所定 15 の状態より良好であるか否かを判定するフェージング状態判定手順と、

該フェージング状態判定手順にて移動局でのフェージングの状態が所定の状態より良好であると判定されたときに第一の送信電力制御情報決定手順を有効にし、該フェージング状態判定手順にて移動局でのフェージングの状態が所定の状態より良好でないと判定されたときに第二の送信電力制御情報決定手順を有効にする切換え制御手順を有し、

上記第一の送信電力制御情報決定手順は、移動局との間の伝送路品質がより良好な基地局からの送信電力制御情報に対する重みがより大きくなるように、移動局にて得られる各基地局からの送信電力制御情報に対して重み付けを行って重み補正制御情報を生成する重み補正手順と、

25 該重み補正手順にて得られた各基地局からの送信電力制御情報に対応した該重 み補正制御情報を合成して合成送信電力制御情報を生成する合成手順とを有し、

該合成手順にて得られた合成送信電力制御情報に基づいて移動局の送信電力制 御に用いられるべき送信電力制御情報を決定するようにし、

上記第二の送信電力制御情報決定手順は、移動局にて得られる各基地局からの

送信電力制御情報から、上記伝送路品質測定手順にて測定された移動局との間の 伝送路品質が最良となる基地局からの送信電力制御情報を選択する選択手順を有 し、

該選択手順にて選択された送信電力制御情報に基づいて移動局での送信電力制 5 御に用いられるべき送信電力制御情報を決定するようにした送信電力制御方法。

24. 移動通信システムにおいて複数の基地局と無線接続され得る移動局において、

複数の基地局からの信号を合成する信号合成手段と、

15

25

10 該信号合成手段にて得られた合成信号から下り伝送情報を復元する情報復元手段と、

上記信号合成手段にて得られた合成信号の受信品質を演算する受信品質演算手段と、

該受信品質演算手段にて演算された受信品質に基づいて各基地局の送信電力を 制御するための送信電力制御情報を生成する送信電力制御情報生成手段と、

該送信電力制御情報生成手段にて生成された送信電力制御情報を各基地局に送信する送信電力制御情報送信手段と、

請求項1乃至17いずれか記載の送信電力制御装置とを有する移動局。

20 25.他の通信装置と信号の無線送受信を行い、受信信号品質に基づいて決定した上記他の通信装置での送信電力制御に用いられるべき送信電力制御情報を送信する通信装置での送信電力を上記他の通信装置からの所定の情報に基づいて制御する送信電力制御方法において、

上記受信信号品質が所定の品質より低下したか否かを判定する品質判定手順と

該品質判定手順により当該受信信号品質が所定の品質より低下したと判定されたときに、送信電力を、上記他の通信装置からの所定の情報にかかわらず、当該判定時の送信電力値から所定の特性に従って上昇させる自律制御手順とを有する送信電力制御方法。

26. 請求項25記載の送信電力制御方法において、

上記通信装置は、受信信号品質値が目標受信品質値に近づくように決定した送信電力制御情報を他の通信装置に送信するものであって、

5 上記品質判定手順は、上記受信信号品質値が第一の閾値より低下したか否かを 判定する第一の閾値判定手順を有し、

上記第一の閾値判定手順にて上記受信信号品質値が上記第一の閾値より低下していると判定されたときに、上記受信信号品質が所定の品質より低下したと判定する送信電力制御方法。

10

20

25

27. 請求項25記載の送信電力制御方法において、

上記通信装置は、受信信号品質値が目標受信品質値に近づくように決定した送 信電力制御情報を他の通信装置に送信するものであって、

上記品質判定手順は、上記目標受信品質値から上記受信品質値を減算して差分 15 値を演算する差分値演算手順と、

上記差分値演算手順にて演算された当該差分値が第二の閾値以上となるか否か を判定する第二の閾値判定手順とを有し、

上記第二の閾値判定手順にて上記差分値が上記第二の閾値以上となると判定されたときに、上記受信信号品質が所定の品質より低下したと判定する送信電力制御方法。

28. 請求項25記載の送信電力制御方法において、

上記通信装置は、受信信号品質値が所定のパラメータに従って制御される目標 受信品質値に近づくよう決定した送信電力制御情報を他の通信装置に送信するも のであって、

上記品質判定手順は、上記受信信号品質値が第一の閾値より低下したか否かを 判定する第一の閾値判定手順と、

上記目標受信品質値から上記受信品質値を減算して差分値を演算する差分値演 算手順と、

上記差分値演算手順にて演算された当該差分値が第二の閾値以上となるか否か を判定する第二の閾値判定手順と、

上記第一の閾値判定手順にて上記受信信号品質値が上記第一の閾値より低下していると判定されたとき、または、上記第二の閾値判定手順にて上記差分値が上記第二の閾値以上であると判定されたときに、上記受信信号品質が所定の品質より低下したと判定する送信電力制御方法。

29. 請求項25乃至28いずれか記載の送信電力制御方法において、

上記自律制御手順は、上記所定の特性に従って送信電力を上昇させる自律送信 10 電力制御情報を生成する手順と、

上記品質判定手順により上記受信信号品質が所定の品質より低下したと判定されたときに、上記他の通信装置からの送信電力制御情報に基づいた送信電力制御 から上記自律送信電力制御情報に基づいた送信電力制御に切換える制御切換え手順とを有する送信電力制御方法。

15

25

5

30.請求項25乃至29いずれか記載の送信電力制御方法において、

上記自律制御手順は、上記所定の特性に従って送信電力を上昇させる過程で、 その送信電力の上昇量が所定量に達したか否かを判定する判定手順と、

該判定手順にてその送信電力の上昇量が所定量に達したと判定されたときに、

- 20 上記所定の特性に従って送信電力を上昇させることを停止させる自律制御停止手順とを有する送信電力制御方法。
 - 31. 他の通信装置と信号の無線送受信を行い、受信信号品質に基づいて決定した上記他の通信装置での送信電力制御に用いられるべき送信電力制御情報を送信する通信装置での送信電力を上記他の通信装置からの所定の情報に基づいて制御する送信電力制御装置において、

上記受信信号品質が所定の品質より低下したか否かを判定する品質判定手段と

該品質判定手段により当該受信信号品質が所定の品質より低下したと判定され

たときに、送信電力を、上記他の通信装置からの所定の情報にかかわらず、当該 判定時の送信電力値から所定の特性に従って上昇させる自律制御手段とを有する 送信電力制御装置。

5 32. 請求項31記載の送信電力制御装置において、

上記通信装置は、受信信号品質値が目標受信品質値に近づくように決定した送信電力制御情報を他の通信装置に送信するものであって、

上記品質判定手段は、上記受信信号品質値が第一の閾値より低下したか否かを 判定する第一の閾値判定手段を有し、

- 10 上記第一の閾値判定手段にて上記受信信号品質値が上記第一の閾値より低下していると判定されたときに、上記受信信号品質が所定の品質より低下したと判定するようにした送信電力制御装置。
 - 33. 請求項31記載の送信電力制御装において、
- 15 上記通信装置は、受信信号品質値が目標受信品質値に近づくように決定した送 信電力制御情報を他の通信装置に送信するものであって、

上記品質判定手段は、上記目標受信品質値から上記受信品質値を減算して差分値を演算する差分値演算手段と、

上記差分値演算手段にて演算された当該差分値が第二の閾値以上となるか否か 20 を判定する第二の閾値判定手段とを有し、

上記第二の閾値判定手段にて上記差分値が上記第二の閾値以上となると判定されたときに、上記受信信号品質が所定の品質より低下したと判定するようにした送信電力制御装置。

25 34. 請求項31記載の送信電力制御装置において、

上記通信装置は、受信信号品質値が所定のパラメータに従って制御される目標 受信品質値に近づくよう決定した送信電力制御情報を他の通信装置に送信するも のであって、

上記品質判定手段は、上記受信信号品質値が第一の閾値より低下したか否かを

判定する第一の閾値判定手段と、

上記目標受信品質値から上記受信品質値を減算して差分値を演算する差分値演算手段と、

上記差分値演算手段にて演算された当該差分値が第二の閾値以上となるか否か を判定する第二の閾値判定手段と、

上記第一の閾値判定手段にて上記受信信号品質値が上記第一の閾値より低下していると判定されたとき、または、上記第二の閾値判定手段にて上記差分値が上記第二の閾値以上であると判定されたときに、上記受信信号品質が所定の品質より低下したと判定するようにした送信電力制御装置。

10

5

35. 請求項31乃至34いずれか記載の送信電力制御装置において、

上記自律制御手段は、上記所定の特性に従って送信電力を上昇させる自律送信電力制御情報を生成する手段と、

上記品質判定手段により上記受信信号品質が所定の品質より低下したと判定されたときに、上記他の通信装置からの送信電力制御情報に基づいた送信電力制御から上記自律送信電力情報情報に基づいた送信電力制御に切換える制御切換え手段とを有する送信電力制御装置。

36. 請求項31乃至35いずれか記載の送信電力制御装置において、

20 上記自律制御手段は、上記所定の特性に従って送信電力を上昇させる過程で、 その送信電力の上昇量が所定量に達したか否かを判定する判定手段と、

該判定手段にてその送信電力の上昇量が所定量に達したと判定されたときに、 上記所定の特性に従って送信電力を上昇させることを停止させる自律制御停止手 段とを有する送信電力制御装置。

25

37. 他の通信装置と信号の無線送受信を行い、受信信号品質に基づいて決定した上記他の通信装置での送信電力制御に用いられるべき送信電力制御情報を送信する送信電力制御情報送信手段と、

上記他の通信装置からの所定の情報に基づいて送信電力を制御する制御手段と

請求項31乃至36いずれか記載の送信電力制御装置を有する通信装置。

38. 符号多元接続方式の移動通信システムに用いられる移動局となる請求項3 7記載の通信装置。

39.移動通信システムにおける基地局と移動局との間で情報データの伝送が開始される前において、基地局から移動局の送信電力制御に用いられるべき送信電力制御情報を送信すると共に基地局と移動局との間で信号を送受信して同期をとるための処理がなされる際に移動局での送信電力を制御する送信電力制御方法において、

基地局からの信号に対する移動局での同期が確立された後に、基地局からの送信電力制御情報に係わらず、送信電力を、初期値から所定の特性に従って上昇させるように制御する自律制御手順を有する送信電力制御方法。

15

10

40. 請求項40記載の送信電力制御方法において、

上記自律制御手順は、上記基地局からの送信電力制御情報に基づいた送信電力制御による送信電力の変化より緩やかに変化する特性に従って送信電力を上昇させるように制御する送信電力制御方法。

20

41. 請求項39または40記載の送信電力制御方法において、

上記自律制御手順による送信電力の制御が開始された後に、当該自律制御手順による送信電力の制御を停止させるべき所定の条件が満足されたか否かを判定する自律制御停止条件判定手順と、

25 該自律制御停止条件判定手順によって上記所定の条件が満足されたと判定されたときに、上記自律制御手順による送信電力の制御から上記基地局からの送信電力制御情報に基づいた送信電力の制御に切換える制御切換え手順とを有する送信電力制御方法。

42. 請求項41記載の送信電力制御方法において、

上記自律制御停止条件判定手順は、上記自律制御手順による送信電力の制御が開始されてから所定時間が経過したか否かを判定し、上記自律制御手順による送信電力の制御が開始されてから上記所定時間が経過したとの判定を上記所定の条件が満足されたとの判定とする送信電力制御方法。

43. 請求項41記載の送信電力制御方法において、

5

10

25

上記基地局は、当該基地局での同期が確立される前では、所定の送信電力制御情報を送信し、上記移動局からの信号に基づいて当該基地局での同期が確立された後では、移動局から送信される信号の受信品質に基づいて決められる閉ループ送信電力制御情報を送信するようにし、

上記自律制御停止条件判定手順は、上記基地局から受信される送信電力制御情報が、上記所定の送信電力制御情報から閉ループ送信電力制御情報に変わったか否かを判定する制御情報変更判定手順を有し、

15 該制御情報変更判定手順にてなされる上記基地局から受信される送信電力制御 情報が上記所定の送信電力制御情報から閉ループ送信電力制御情報に変わったと の判定を上記所定の条件が満足されたとの判定とする送信電力制御方法。

44. 請求項43記載の送信電力制御方法において、

20 上記自律制御停止条件判定手順は、上記自律制御手順による送信電力制御が開始されてから所定時間が経過したか否かを判定する開始タイミング判定手順を有し、

該開始タイミング判定手順にて上記自律制御手順による送信電力制御が開始されてから上記所定時間が経過したと判定されたときに、上記制御情報変更判定手順に従った判定を開始する送信電力制御方法。

45. 移動通信システムにおける基地局と移動局との間で情報データの伝送が開始される前において、基地局から移動局の送信電力制御に用いられるべき送信電力制御情報を送信すると共に基地局と移動局との間で信号を送受信して同期をと

るための処理がなされる際に移動局での送信電力を制御する送信電力制御方法に おいて、

基地局からの信号に対する移動局での同期が確立された後に、該基地局からの 送信電力制御情報に基づいて生成される当該送信電力制御情報に基づいた送信電 力制御による送信電力の変化より緩やかに変化する特性に従って送信電力を制御 するための緩特性送信電力制御情報に基づいて送信電力を制御する緩特性送信電 力制御手順を有する送信電力制御方法。

46. 請求項45記載の送信電力制御方法において、

5

15

20

25

10 上記緩特性送信電力制御手順による送信電力制御が開始された後に、当該緩特 性送信電力制御手順による送信電力の制御を停止させるべき所定の条件が満足さ れたか否かを判定する緩特性送信電力制御停止判定手順と、

該緩特性送信電力制御停止判定手順によって上記所定の条件が満足されたと判定されたときに、上記緩特性送信電力制御手順による送信電力の制御から上記基地局からの送信電力制御に基づいた送信電力の制御に切換える制御切換え手順とを有する送信電力制御方法。

47. 移動通信システムにおける基地局と移動局との間で情報データの伝送が開始される前において、基地局から移動局の送信電力制御に用いられるべき送信電力制御情報を送信すると共に基地局と移動局との間で信号を送受信して同期をとるための処理がなされる際に移動局での送信電力を制御する送信電力制御装置において、

基地局からの信号に対する移動局での同期が確立された後に、基地局からの送信電力制御情報に係わらず、送信電力を、初期値から所定の特性に従って上昇させるように制御する自律制御手段を有する送信電力制御装置。

48. 請求項47記載の送信電力制御装置において、

上記自律制御手段は、上記基地局からの送信電力制御情報に基づいた送信電力 制御による送信電力の変化より緩やかに変化する特性に従って送信電力を上昇さ

せるように制御する送信電力制御装置。

10

15

25

49. 請求項47または48記載の送信電力制御装置において、

上記自律制御手段による送信電力の制御が開始された後に、当該自律制御手段 5 による送信電力の制御を停止させるべき所定の条件が満足されたか否かを判定す る自律制御停止条件判定手段と、

該自律制御停止条件判定手段によって上記所定の条件が満足されたと判定されたときに、上記自律制御手段による送信電力の制御から上記基地局からの送信電力制御情報に基づいた送信電力の制御に切換える制御切換え手段とを有する送信電力制御装置。

50. 請求項49記載の送信電力制御装置において、

上記自律制御停止条件判定手段は、上記自律制御手段による送信電力の制御が開始されてから所定時間が経過したか否かを判定するようにし、上記自律制御手段による送信電力の制御が開始されてから上記所定時間が経過したとの判定を上記所定の条件が満足されたとの判定とした送信電力制御装置。

51. 請求項49記載の送信電力制御装置において、

上記基地局は、当該基地局での同期が確立される前では、所定の送信電力制御 20 情報を送信し、上記移動局からの信号に基づいて当該基地局での同期が確立され た後では、移動局から送信される信号の受信品質に基づいて決められる閉ループ 送信電力制御情報を送信するようにし、

上記自律制御停止条件判定手段は、上記基地局から受信される送信電力制御情報が、上記所定の送信電力制御情報から閉ループ送信電力制御情報に変わったか 否かを判定する制御情報変更判定手段を有し、

該制御情報変更判定手段にてなされる上記基地局から受信される送信電力制御情報が上記所定の送信電力制御情報から閉ループ送信電力制御情報に変わったと判定を上記所定の条件が満足されたとの判定とした送信電力制御装置。

52. 請求項51記載の送信電力制御装置において、

上記自律制御停止条件判定手段は、上記自律制御手段による送信電力制御が開始されたから所定時間が経過したか否かを判定する開始タイミング判定手段を有し、

5 該開始タイミング判定手段にて上記自律制御手段による送信電力制御が開始されてから上記所定時間が経過したと判定されたときに、上記制御情報変更判定手段による判定を開始するようにした送信電力制御装置。

53.移動通信システムにおける基地局と移動局との間で情報データの伝送が開 10 始される前において、基地局から移動局の送信電力制御に用いられるべき送信電 力制御情報を送信すると共に基地局と移動局との間で信号を送受信して同期をと るための処理がなされる際に移動局での送信電力を制御する送信電力制御装置に おいて、

基地局からの信号に対する移動局での同期が確立された後に、該基地局からの 送信電力制御情報に基づいて生成される当該送信電力制御情報に基づいた送信電力制御による送信電力の変化より緩やかに変化する特性に従って送信電力を制御するための緩特性送信電力制御情報に基づいて送信電力を制御する緩特性送信電力制御手段を有する送信電力制御装置。

20 54. 請求項53記載の送信電力制御装置において、

上記緩特性送信電力制御手段による送信電力制御が開始された後に、当該緩特性送信電力制御手段による送信電力の制御を停止させるべき所定の条件が満足されたか否かを判定する緩特性送信電力制御停止判定手段と、

該緩特性送信電力制御停止判定手段によって上記所定の条件が満足されたと判 25 定されたときに、上記緩特性送信電力制御手段による送信電力の制御から上記基 地局からの送信電力制御に基づいた送信電力の制御に切換える制御切換え手段と を有する送信電力制御方法。

55. 送信電力制御に用いられるべき送信電力制御情報を送信する基地局に対し

て情報データの伝送を行う前において、基地局との間で信号を送信して同期をとるための処理がなされる際に送信電力を制御する送信電力制御装置を有する移動局において、

上記送信電力制御装置は、基地局からの信号に対する当該移動局での同期が確立された後に、基地局からの送信電力制御情報に係わらず、送信電力を、初期値から所定の特性に従って上昇させるように制御する自律制御手段を有する移動局

56. 請求項55記載の移動局において、

5

15

20

25

10 上記送信電力制御装置は、更に、上記自律制御手段による送信電力の制御が開始された後に、当該自律制御手段による送信電力の制御を停止させるべき所定の 条件が満足されたか否かを判定する自律制御停止条件判定手段と、

該自律制御停止条件判定手段によって上記所定の条件が満足されたと判定されたときに、上記自律制御手段による送信電力の制御から上記基地局からの送信電力制御情報に基づいた送信電力の制御に切換える制御切換え手段とを有する移動局。

57. 送信電力制御に用いられるべき送信電力制御情報を送信する基地局に対して情報データの伝送信を行う前において、基地局との間で信号を送信して同期を とるための処理がなされる際に送信電力を制御する送信電力制御装置を有する移動局において、

上記送信電力制御装置は、基地局からの信号に対する移動局での同期が確立された後に、該基地局からの送信電力制御情報に基づいて生成される当該送信電力制御情報に基づいた送信電力制御による送信電力の変化より緩やかに変化する特性に従って送信電力を制御するための緩特性送信電力制御情報に基づいて送信電力を制御する緩特性送信電力制御手段を有する移動局。

58.請求項57記載の移動局において、

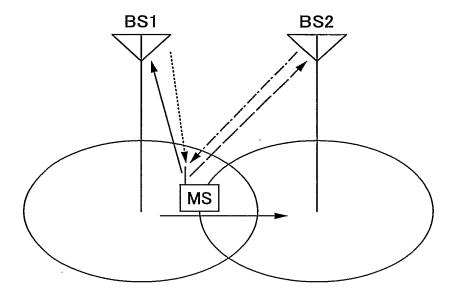
上記送信電力制御装置は、更に、上記緩特性送信電力制御手段による送信電力

制御が開始された後に、当該緩特性送信電力制御手段による送信電力の制御を停止させるべき所定の条件が満足されたか否かを判定する緩特性送信電力制御停止判定手段と、

該緩特性送信電力制御停止判定手段によって上記所定の条件が満足されたと判 5 定されたときに、上記緩特性送信電力制御手段による送信電力の制御から上記基 地局からの送信電力制御に基づいた送信電力の制御に切換える制御切換え手段と を有する移動局。

10

FIG. 1



 \sim 26

信品質 輔SIR k定部 鱈 誤り率 測定部 寅 補品 ▶情報出力 **益**永 Ш * 誤り訂正 符号化部 送信電力 制御ビット 決定部 SIR 比較部 * -25 က 送信電力 制御信号 送信電力制御ビット変調部 誤り訂正 復号/誤り 検出部 -27 デビをデルが調響がある。 SIR 運定部 伝搬損失2 \sim 35 伝搬損失1 パイル水信号 復調/伝搬 損失演算部 パイロット信号 復調/伝搬 損失演算部 送信電力 制御信号 決定部 4 拡散部 復調/ 合成部 4 × 9 受信TPC信号2 信TPC信号1 75 733 逆拡散部 75 逆拡散部 無線送信部 送信電力 制御部 **財職物** 踿 分離時

FIG

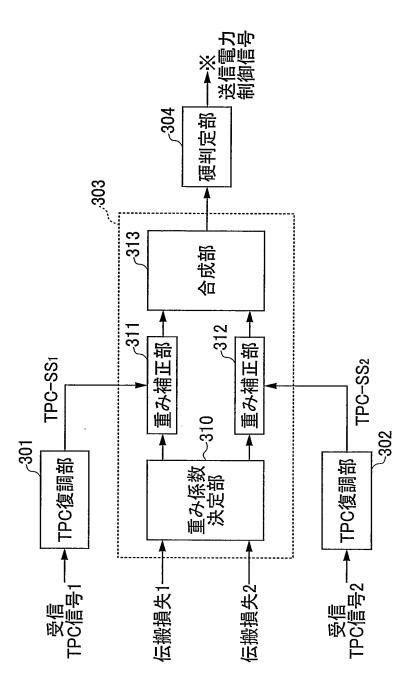


FIG. 4

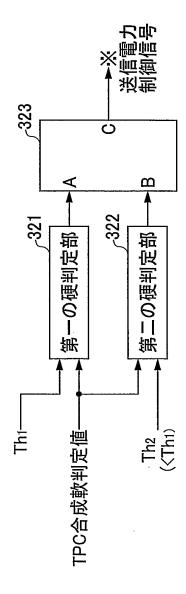


FIG. 5

Α	В	С
1	1	1
1	0	
0	1	維持
0	0	0

FIG. 6

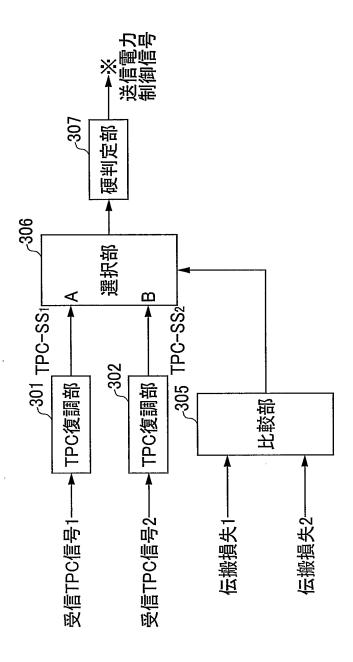


FIG. 7

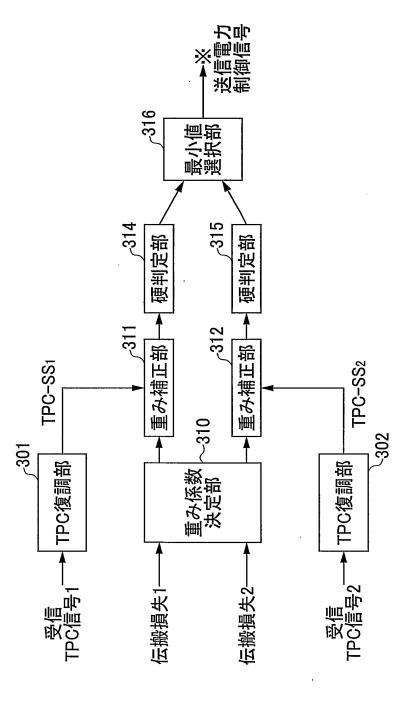
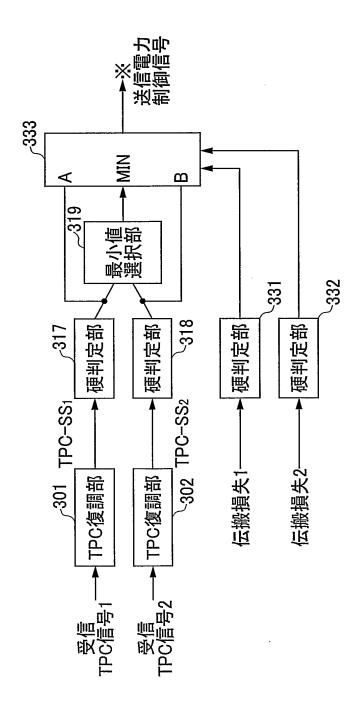


FIG. 8





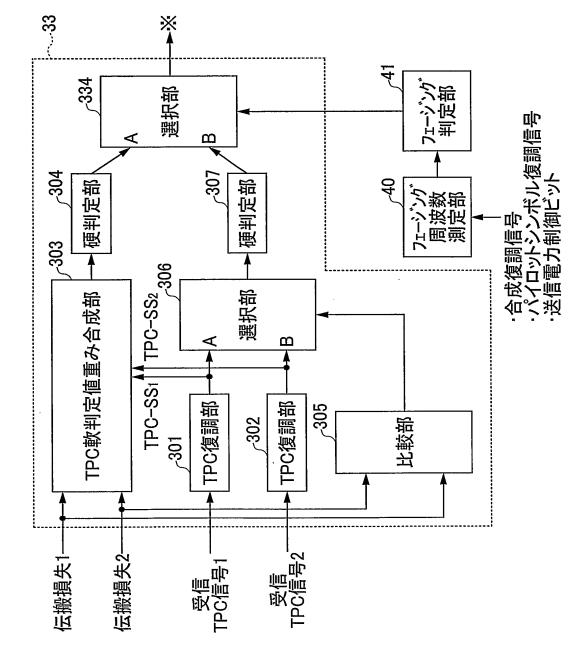
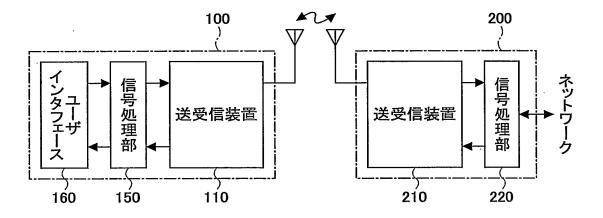


FIG. 10





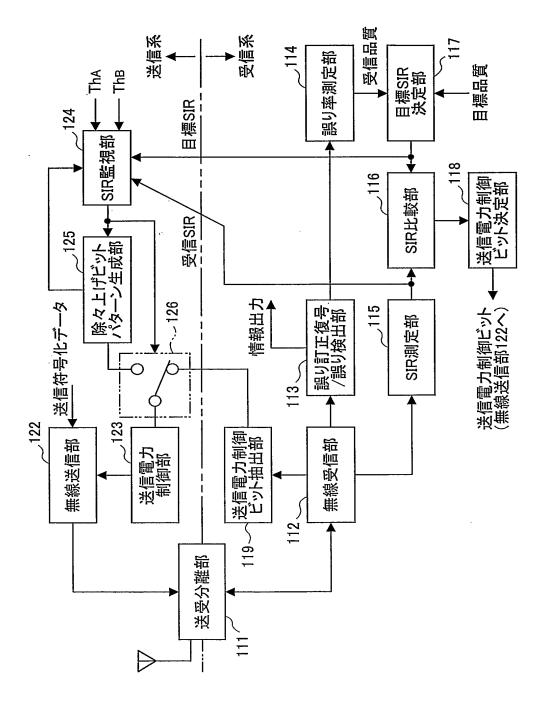
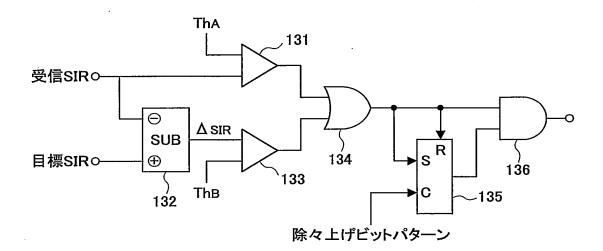
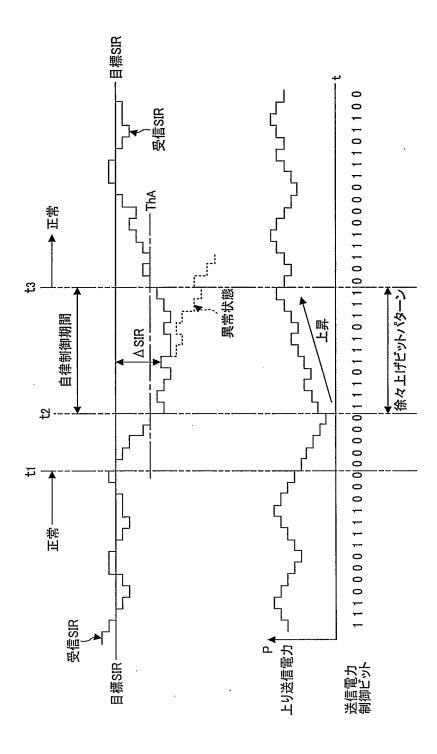
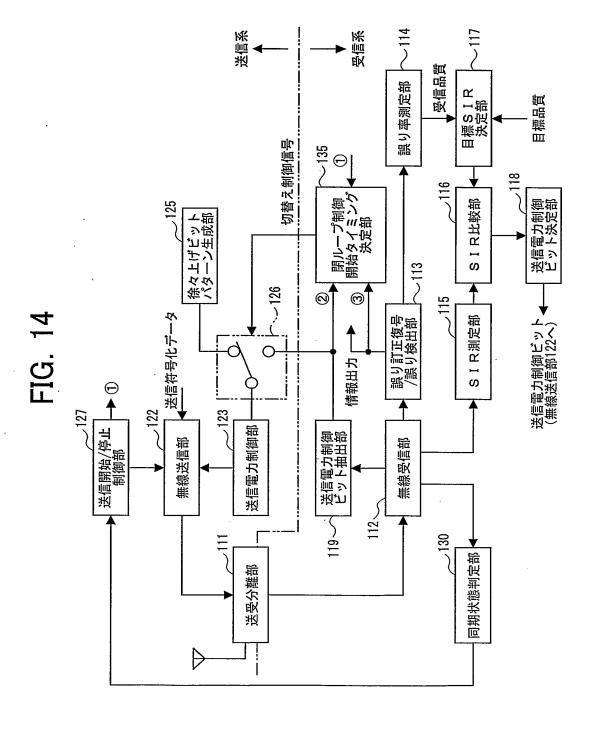


FIG. 12









14/22



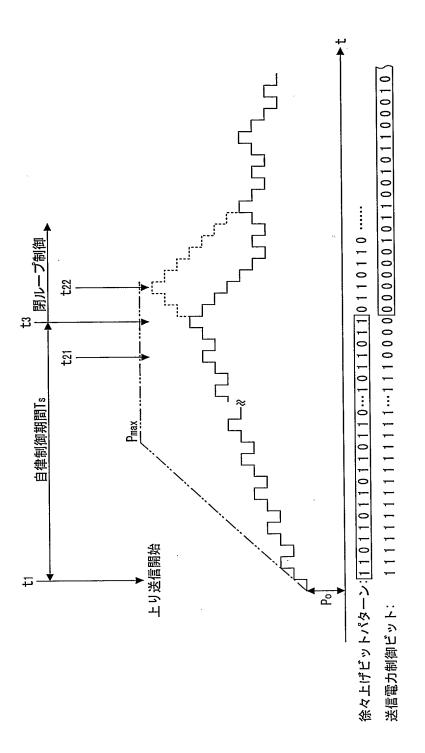
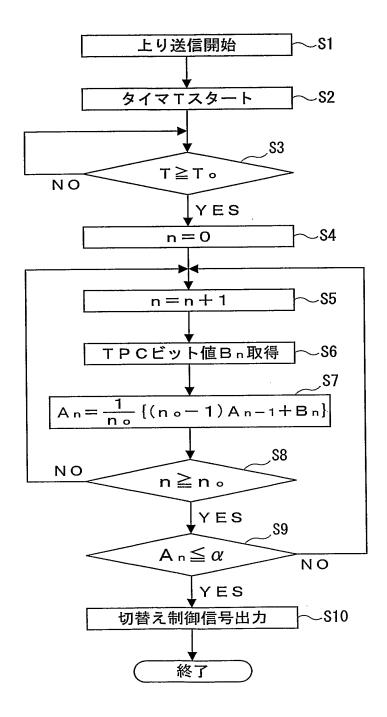
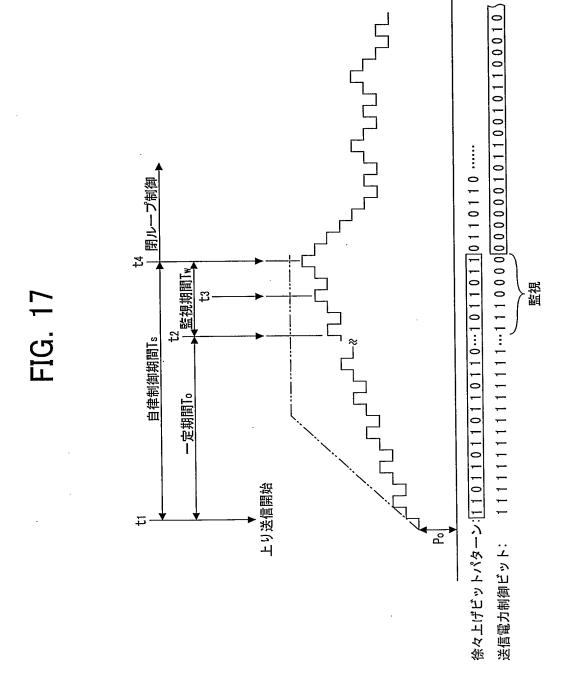
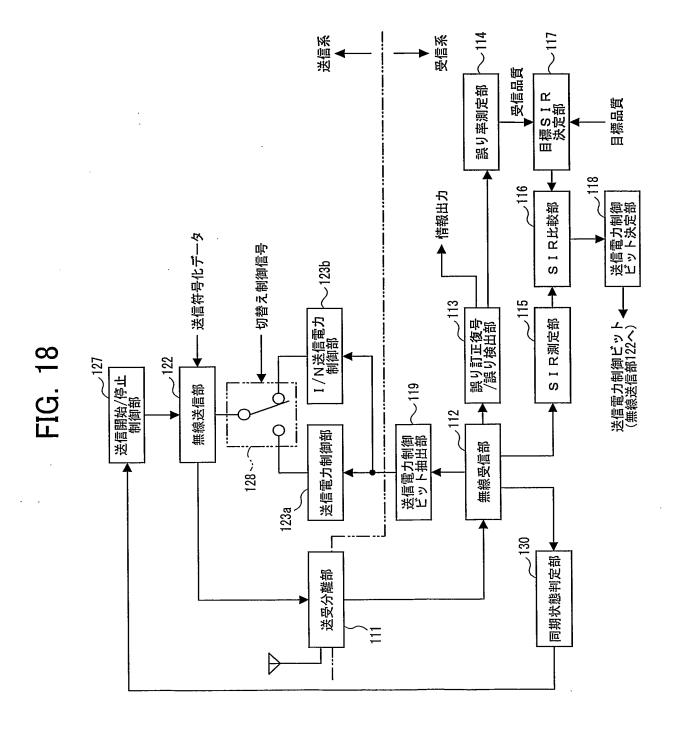
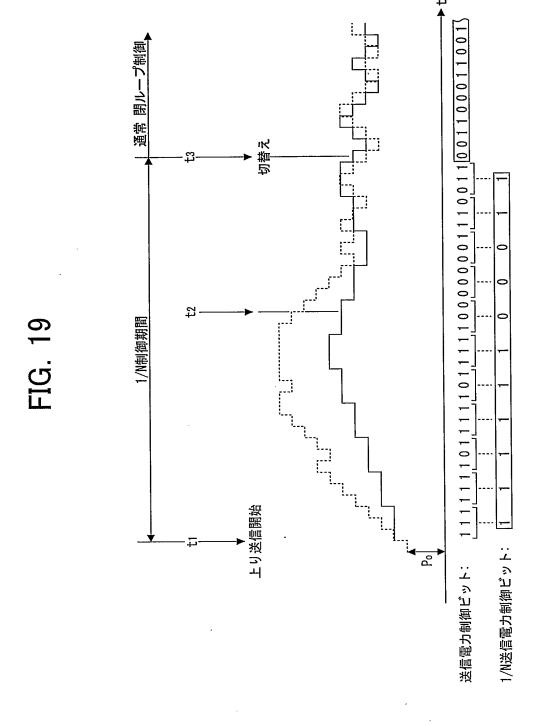


FIG. 16









19/22

FIG. 20

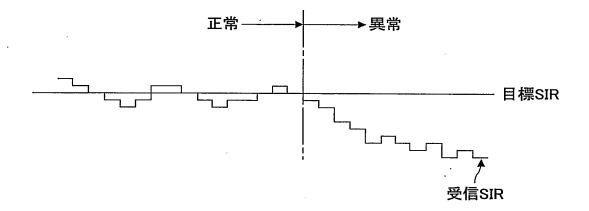
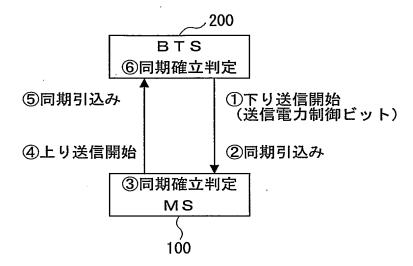
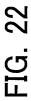
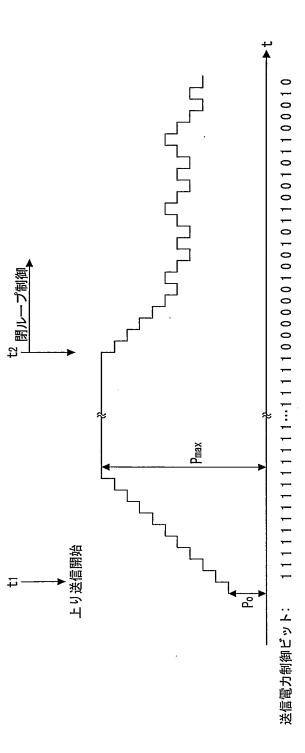


FIG. 21







INTERNATIONAL SEARCH REPORT

International application No.
PCT/JP02/07453

		•				
A. CLASSIFICATION OF SUBJECT MATTER Int.Cl ⁷ H04B7/26						
According t	o International Patent Classification (IPC) or to both na	ational classification and IPC				
	S SEARCHED					
	Minimum documentation searched (classification system followed by classification symbols) Int.Cl ⁷ H04Q7/00-7/38, H04B7/24-7/26					
Jitsı Koka:	tion searched other than minimum documentation to the layo Shinan Koho 1922–1996 i Jitsuyo Shinan Koho 1971–2002	Toroku Jitsuyo Shinan Koho Jitsuyo Shinan Toroku Koho	o 1994–2002 o 1996–2002			
Electronic d	lata base consulted during the international search (name	e of data base and, where practicable, sear	ch terms used)			
C. DOCU	MENTS CONSIDERED TO BE RELEVANT					
Category*	Citation of document, with indication, where ap	propriate, of the relevant passages	Relevant to claim No.			
X A		2239201 A 6418320 A	1,14,18, 24-38 2-13,15-17, 19-23			
х						
× Furth	er documents are listed in the continuation of Box C.	See patent family annex.				
* Special categories of cited documents: "A" document defining the general state of the art which is not considered to be of particular relevance "E" earlier document but published on or after the international filing date "L" document which may throw doubts on priority claim(s) or which is cited to establish the publication date of another citation or other special reason (as specified) "O" document referring to an oral disclosure, use, exhibition or other means "P" document published prior to the international filing date but later than the priority date claimed Date of the actual completion of the international search 22 October, 2002 (22.10.02) "I later document published after the international filing date or priority date and not in conflict with the application but cited to understand the principle or theory underlying the invention aconsidered novel or cannot be considered to involve an inventive step when the document is taken alone document of particular relevance; the claimed invention cannot considered to involve an inventive step when the document is combined with one or more other such documents, such combination being obvious to a person skilled in the art document member of the same patent family Date of the actual completion of the international search 22 October, 2002 (22.10.02) Date of mailing of the international search report 12 November, 2002 (12.11.02)			ne application but cited to erlying the invention claimed invention cannot be red to involve an inventive claimed invention cannot be by when the document is documents, such a skilled in the art family ch report			
	nailing address of the ISA/ nese Patent Office	Authorized officer	,			
Facsimile N		Telephone No.				

International application No. PCT/JP02/07453

C (Continua	ation). DOCUMENTS CONSIDERED TO BE RELEVANT	
Category*	Citation of document, with indication, where appropriate, of the relevant passages	Relevant to claim No.
Х	JP 8-32514 A (NTT Mobile Communications Network Inc.), 02 February, 1996 (02.02.96), Abstract & EP 0682419 A2 & CA 2149096 A & US 5590409 A & CN 1126929 A	25-38
Х	JP 9-312609 A (NTT Mobile Communications Network Inc.), 02 December, 1997 (02.12.97), Abstract (Family: none)	25–38
А	WO 99/37111 A (NTT Mobile Communications Network Inc.), 22 July, 1999 (22.07.99), Abstract & EP 0975185 A1 & US 6343218 A	1-24
A	JP 11-220774 A (Fujitsu Ltd.), 10 August, 1999 (10.08.99), Abstract & CN 1225529 A & US 6456827 A	12,17,19,23
А	JP 2001-177470 A (Matsushita Electric Industrial Co., Ltd.), 29 June, 2001 (29.06.01), Abstract (Family: none)	1-24
A	JP 2001-177471 A (NEC Saitama, Ltd.), 29 June, 2001 (29.06.01), Abstract & US 2001/0004374 A1 & EP 1111810 A2 & BR 200006538 A & CN 1301092 A	39–58
A	JP 2000-513557 A (Samsung Electronics Co., Ltd.), 10 October, 2000 (10.10.00), Fig. 14 & WO 99/56405 A1 & AU 9934437 A & EP 0995275 A1 & BR 9906378 A & CN 1266562 A	39–58
А	JP 2000-151500 A (NEC Saitama, Ltd.), 30 May, 2000 (30.05.00), Abstract & EP 0999657 A2 & CN 1253429 A & BR 9905499 A	39-58

		27 01 400
A. 発明の属する分野の分類(国際特許分類(IPC)) Int. Cl ⁷ H04B7/26		
D 20-x-2-4- 2-100		
B. 調査を行った分野 調査を行った最小限資料(国際特許分類(IPC))		
Int. Cl ⁷ H04Q7/00-7/38 H04B7/24-7/26		
最小限資料以外の資料で調査を行った分野に含まれるもの		
日本国実用新案公報		
国際調査で使用した電子データベース(データベースの名称	、調査に使用した用語)	
C. 関連すると認められる文献		
引用文献の		関連する
カテゴリー* 引用文献名 及び一部の箇所が関連する	ときは、その関連する箇所の表示	請求の範囲の番号
X JP 11-122167 A (日	本電気株式会社)	1, 14, 18,
1999. 04. 30		24-38
A 要約		2-13, 15-17,
& EP 0897225 A2& & US 2001/005596 & US 6418320 A	CA 2239201 A 8 A1	19-23
区 C欄の続きにも文献が列挙されている。		紙を参照。
* 引用文献のカテゴリー 「A」特に関連のある文献ではなく、一般的技術水準を示すもの 「E」国際出願日前の出願または特許であるが、国際出願日以後に公表されたもの 「L」優先権主張に疑義を提起する文献又は他の文献の発行日若しくは他の特別な理由を確立するために引用する文献(理由を付す) 「O」口頭による開示、使用、展示等に言及する文献「P」国際出願日前で、かつ優先権の主張の基礎となる出願	出願と矛盾するものではなく、系の理解のために引用するもの「X」特に関連のある文献であって、当の新規性又は進歩性がないと考え「Y」特に関連のある文献であって、当上の文献との、当業者にとって自よって進歩性がないと考えられる	語明の原理又は理論 語該文献のみで発明 られるもの 語文献と他の1以 明である組合せに
国際調査を完了した日 22.10.02	国際調査報告の発送日 12.1	1.02
国際調査機関の名称及びあて先	特許庁審査官(権限のある職員)	5J 9571
日本国特許庁(ISA/JP)	青木健(具)
郵便番号100-8915 東京都千代田区霞が関三丁目4番3号	電話番号 03-3581-1101	内線 3534

様式PCT/ISA/210 (第2ページ) (1998年7月)

C (続き). 引用文献の	関連すると認められる文献	日日でおしたフ
カテゴリー*	引用文献名 及び一部の箇所が関連するときは、その関連する箇所の表示	関連する 請求の範囲の番号
X	WO 00/36762 A1 (NORTEL NETWORKS CORPORATION) 2000.06.22 要約,請求項1 & US 6220965 A & US 6269239 A & BR 9916066 A & EP 1135869 A1 & US 6330456 A	25-38
X	JP 8-32514 A (エヌ・ティ・ティ移動通信網株式会社) 1996.02.02 要約 & EP 0682419 A2& CA 2149096 A	25-38
	& US 5590409 A & CN 1126929 A	
X	JP 9-312609 A (エヌ・ティ・ティ移動通信網株式会社) 1997.12.02 要約 (ファミリーなし)	25-38
A	WO 99/37111 A (エヌ・ティ・ティ移動通信網株式会社) 1999.07.22 要約	1-24
	& EP 0975185 A1& US 6343218 A	
A	JP 11-220774 A (富士通株式会社) 1999.08.10 要約	12, 17, 19, 23
-	& CN 1225529 A & US 6456827 A	
A	JP 2001-177470 A (松下電器産業雄株式会社) 2001.06.29 要約 (ファミリーなし)	1-24
A	JP 2001-177471 A (埼玉日本電気株式会社) 2001.06.29	39–58
	要約 & US 2001/0004374 A1 & EP 1111810 A2 & BR 200006538 A & CN 1301092 A	
A	JP 2000-513557 A (サムスン エレクトロニクス カンパニー リミテッド) 2000.10.10 図14 & WO 99/56405 A1 & AU 9934437 A & EP 0995275 A1	39–58
	& BR 9906378 A & CN 1266562 A	

様式PCT/ISA/210 (第2ページの続き) (1998年7月)

C (続き) .	関連すると認められる文献	
引用文献の カテゴリー*	引用文献名 及び一部の箇所が関連するときは、その関連する箇所の表示	関連する 請求の範囲の番号
A	JP 2000-151500 A (埼玉日本電気株式会社) 2000.05.30 要約	39–58
	& EP 0999657 A2& CN 1253429 A & BR 9905499 A	
		-

Page 1 of 3

Final rejection

P.1

February 29, 2012 Patent Application No. 2007-525302 drafting date of the patent application number

Closed loop / open-complex type of the title of the invention in a wireless communication system Masatoshi Ishida, 4446 5W00 Patent Office examiner Power control

Wireless Technology Solutions, LLC applicant for a patent (Two outside) Tadahiko Ito agent

For this application, by the three reasons stated in the notice of reasons for refusal dated 20 July FY2011, is to be refused.

Although we considered the contents of the amendments and procedures written opinion, Ru enough evidence to overturn the reasons for refusal can not be Miidase.

Remarks about the claims 1 to 24

Applicant, and the submission of a written amendment, written opinion dated October 25, Heisei 23

, Argues that as follows.

"The present invention is, as described in claim 1, after correction" resource allocation and uplink transmissions are scheduled Ru pail, was sent to the mobile terminal from the base station in the downlink channel of said downlink channel transmission power control (TPC

The one of the features that you will "and receive) command. Features include other similar claims.

Be sent or received TPC commands and downlink channel assignment and transmission resources in this way, in a citation has not been described or suggested.

According to the present invention, the TPC command to communicate with a relatively low signaling overhead will be possible.

Therefore, the present invention, but not identical, to the invention has been described in a citation, cited

Nor does it easily can be conceived from 1. "

However, the above can not claim to adopt the following reasons.

Page 18 line 27 of a citation P.2 - in Figure 3 and the first 25 lines of page 31, A method of power control in a wireless communication system and a "(. Equivalent to" mobile terminal) MS base station and mobile station ",

In said mobile station (MS), "the path loss of radio channel" (propagation loss between the base station and said mobile station MS

Equivalent to. TPC signal to determine), was sent to said mobile station (MS) from the base station in the downlink channel

http://www6.ipdl.inpit.go.jp/JP/application/P/2007-525302/content.aipn?fn=/763/13.03.20 ...

2012/05/24

Transmission of MS and the mobile station based on the TPC signal and said received and propagation loss, the above issue has been determined (. Equivalent to "(TPC) transmission power control commands")

Transmit power levels to set the power level was set above, a power control method to send a signal

"Have been described.

In mobile communications, to send information about resource allocation in the downlink channel uplink transmission, uplink transmission is performed based on the information in question is well known in the art, for example, JP-A No. 2004-40187 open the art (especially The following are described in the paragraph.) called "a well-known literature" in the [0003].

Invention has been described in a literature known from belonging to the technical field of mobile communications, both in power control method that is described in Patent Document 1, up has been described in a literature well-known "in the downlink channel and a citation said base Tet allocation of resources for the uplink transmission "to apply the technology," to send information about the resource allocation link transmission, do the uplink transmission on the basis of such information is scheduled in the downlink channel, the downlink channel above Set the transmit power level of the mobile terminal based on the TPC and command and said pathloss received and (TPC) power control command is sent, has been determined above, is set above was sent to the mobile terminal from the station transmit power level, to try to "send a signal in the uplink transmission resources are scheduled above is that a person skilled in the art can easily conceived.

In addition to the above-mentioned study, in the setting of the transmit power level, remove and select to incorporate the parameters of the diffusion rate Incorporating the parameters of the transport format is well known in the art, the art, for example 3GPP TR 25.804 V6.0.0 (2005-03) (hereinafter referred to as "two well-known literature"

. That are described in the formula of page 26). To set the transmit power level based on the accumulation of TPC command is also conventional means.

Accordingly, the invention according to 24, those skilled in the art is conceived easily obtained from well-known technology and cited one of claims 1 to the present.

Page 2 of 3

The above, to adopt the applicant's claim can not be.

(Such as references)

Literature cited

No. 2003/010903, International Publication No. 1.

P.3

Well-known literature and

-Open Patent Publication No. 2004-40187 1.

2.3rd Generation Partnership Project; Technical Specification Group Radi o Access Network; Feasibility Study on Uplink Enhancements for UTRA TDD; (Release 6) The present, 3GPP TR 25.804 V6.0.0 (2005-03), the 3GPP Organiz March, 2005 ational Partners' Publications Offices, page 26

You may not all be sent or part of the non-patent literature, etc. Due to limitations in the contract, law or presented (note).

dissatisfied with this assessment, a certified copy of this assessment within three months from the date of delivery was

(In the case of overseas resident, within the last 4) that, for the Commissioner of the Patent Office, a request for a trial

http://www6.ipdl.inpit.go.jp/JP/application/P/2007-525302/content.aipn?fn=/763/13.03.20 ...

2012/05/24

(Paragraph 1 of Article 121 of the Patent Law) can.

For this assessment (the teachings in accordance with paragraph 2 of Article 46 of the Administrative Case Litigation Act) must be filed a lawsuit can not cancel. About this assessment

(Section 6 of Article 178 of the Patent Law), you can only bring an action against the decision regarding the cancellation of the hearing request.

Assistant examiner / distributor of chief examiner / distributor of general manager

Keisuke Ishida, Masatoshi Sato, Hiroyuki Ohama 9196 4181 4446



APPLICATION NO.	FILING DATE	FIRST NAMED INVENTOR	ATTORNEY DOCKET NO.	CONFIRMATION NO.
10/917,968	08/12/2004	Nicholas William Anderson	9147-96606-US	3609
	7590		EXAM	INER
	ASALLE STREET	REGO, DOMINIC E		
SUITE 1600 CHICAGO, IL 60603-3406			ART UNIT	PAPER NUMBER
			2618	
			MAIL DATE	DELIVERY MODE
			09/01/2011	PAPER

Please find below and/or attached an Office communication concerning this application or proceeding.

Advisory Action Before the Filing of an Appeal Brief

Application No.	Applicant(s)
10/917,968	ANDERSON, NICHOLAS WILLIAM
Examiner	Art Unit
DOMINIC E. REGO	2618

	DOMINIC E. REGO	2618			
The MAILING DATE of this communication appea	rs on the cover sheet with the	correspondence address			
THE REPLY FILED <u>03 December 2010</u> FAILS TO PLACE THIS	APPLICATION IN CONDITION F	OR ALLOWANCE.			
The reply was filed after a final rejection, but prior to or on the same day as filing a Notice of Appeal. To avoid abandonment of this application, applicant must timely file one of the following replies: (1) an amendment, affidavit, or other evidence, which places the application in condition for allowance; (2) a Notice of Appeal (with appeal fee) in compliance with 37 CFR 41.31; or (3) a Request for Continued Examination (RCE) in compliance with 37 CFR 1.114. The reply must be filed within one of the following time periods:					
a) The period for reply expires <u>3 months from the mailing date of the second s</u>	of the final rejection.				
b) The period for reply expires on: (1) the mailing date of this Ac		in the final rejection, whichever is later. In			
no event, however, will the statutory period for reply expire la Examiner Note: If box 1 is checked, check either box (a) or (b MONTHS OF THE FINAL REJECTION. See MPEP 706.07(f)	er than SIX MONTHS from the mailin). ONLY CHECK BOX (b) WHEN THE	g date of the final rejection.			
Extensions of time may be obtained under 37 CFR 1.136(a). The date of have been filed is the date for purposes of determining the period of extender 37 CFR 1.17(a) is calculated from: (1) the expiration date of the shate forth in (b) above, if checked. Any reply received by the Office later that may reduce any earned patent term adjustment. See 37 CFR 1.704(b). NOTICE OF APPEAL	n which the petition under 37 CFR 1.1 nsion and the corresponding amount ortened statutory period for reply orig	of the fee. The appropriate extension fee inally set in the final Office action; or (2) as			
 The Notice of Appeal was filed on A brief in complifiling the Notice of Appeal (37 CFR 41.37(a)), or any exten 	sion thereof (37 CFR 41.37(e)), to	avoid dismissal of the appeal. Since			
a Notice of Appeal has been filed, any reply must be filed w	within the time period set forth in 3	37 CFR 41.37(a).			
3. The proposed amendment(s) filed after a final rejection, b (a) They raise new issues that would require further con	sideration and/or search (see NO				
 (b) ☐ They raise the issue of new matter (see NOTE below (c) ☐ They are not deemed to place the application in better appeal; and/or 	•	ducing or simplifying the issues for			
(d) ☐ They present additional claims without canceling a co	orresponding number of finally rej	ected claims.			
NOTE: (See 37 CFR 1.116 and 41.33(a)).					
. The amendments are not in compliance with 37 CFR 1.121. See attached Notice of Non-Compliant Amendment (PTOL-324). . Applicant's reply has overcome the following rejection(s):					
Newly proposed or amended claim(s) would be allowable if submitted in a separate, timely filed amendment canceling the non-allowable claim(s).					
how the new or amended claims would be rejected is provi The status of the claim(s) is (or will be) as follows: Claim(s) allowed:	For purposes of appeal, the proposed amendment(s): a) \(\subseteq \) will not be entered, or b) \(\subseteq \) will be entered and an explanation of how the new or amended claims would be rejected is provided below or appended. The status of the claim(s) is (or will be) as follows:				
Claim(s) objected to: Claim(s) rejected: 1-4,8,15-17,26,28,30-34 and 43-50. Claim(s) withdrawn from consideration:					
AFFIDAVIT OR OTHER EVIDENCE					
because applicant failed to provide a showing of good and sufficient reasons why the affidavit or other evidence is necessary and was not earlier presented. See 37 CFR 1.116(e).					
The affidavit or other evidence filed after the date of filing a Notice of Appeal, but prior to the date of filing a brief, will <u>not</u> be entered because the affidavit or other evidence failed to overcome <u>all</u> rejections under appeal and/or appellant fails to provide a showing a good and sufficient reasons why it is necessary and was not earlier presented. See 37 CFR 41.33(d)(1).					
10. The affidavit or other evidence is entered. An explanation	0. The affidavit or other evidence is entered. An explanation of the status of the claims after entry is below or attached.				
REQUEST FOR RECONSIDERATION/OTHER 11. The request for reconsideration has been considered but does NOT place the application in condition for allowance because:					
12. Note the attached Information <i>Disclosure Statement</i> (s). (PTO/SB/08) Paper No(s) 13. Other: See Continuation Sheet.					
	/DOMINIC E REGO/				
	Primary Examiner, Art L	Init 2618			

Continuation of 13. Other: After Final rejection was issued on 01/08/2010 with the 35 U.S.C. 101 rejection, Applicant filed Appeal Brief on 12/03/2010. Further, beside that Appeal Brief, Applicant also filed separate claim set by amending claim 26. After consulting with SPEs, 35 USC 101 rejection was withdrawn, but 35 U.S.C. 103(a) rejection is still stand. Therefore, after Final Amendment filed on 12/03/2010 is entered and considered by the Examiner.



APPLICATION NO.	FILING DATE	FIRST NAMED INVENTOR	ATTORNEY DOCKET NO.	CONFIRMATION NO.
10/917,968	08/12/2004	Nicholas William Anderson	9147-96606-US	3609
	7590 06/27/201 ΓABIN & FLANNER Υ	-	EXAM	IINER
	ASALLE STREET	REGO, DOMINIC E		
SUITE 1600 CHICAGO, IL	60603-3406		ART UNIT	PAPER NUMBER
			2618	
			MAIL DATE	DELIVERY MODE
			06/27/2011	PAPER

Please find below and/or attached an Office communication concerning this application or proceeding.

Advisory Action Before the Filing of an Appeal Brief

Application No.	Applicant(s)	
10/917,968	ANDERSON, NICH	OLAS WILLIAM
Examiner	Art Unit	
DOMINIC E. REGO	2618	

	DOMINIC E. REGO	2618	
The MAILING DATE of this communication app	ears on the cover sheet	with the correspondence ac	dress
THE REPLY FILED <u>03 December 2010</u> FAILS TO PLACE THI	S APPLICATION IN CON	IDITION FOR ALLOWANCE.	
1. The reply was filed after a final rejection, but prior to or or application, applicant must timely file one of the following application in condition for allowance; (2) a Notice of App for Continued Examination (RCE) in compliance with 37 (periods:	n the same day as filing a replies: (1) an amendme eal (with appeal fee) in co	Notice of Appeal. To avoid ab nt, affidavit, or other evidence, ompliance with 37 CFR 41.31;	which places the or (3) a Request
 a) The period for reply expires 3 months from the mailing date b) The period for reply expires on: (1) the mailing date of this A no event, however, will the statutory period for reply expire Examiner Note: If box 1 is checked, check either box (a) or MONTHS OF THE FINAL REJECTION. See MPEP 706.07 	Advisory Action, or (2) the da later than SIX MONTHS fron (b). ONLY CHECK BOX (b)	n the mailing date of the final rejec	tion.
Extensions of time may be obtained under 37 CFR 1.136(a). The date have been filed is the date for purposes of determining the period of ex under 37 CFR 1.17(a) is calculated from: (1) the expiration date of the set forth in (b) above, if checked. Any reply received by the Office later may reduce any earned patent term adjustment. See 37 CFR 1.704(b) NOTICE OF APPEAL	stension and the correspondi shortened statutory period for r than three months after the	ng amount of the fee. The approper reply originally set in the final Of	oriate extension fee fice action; or (2) as
 The Notice of Appeal was filed on A brief in comp filing the Notice of Appeal (37 CFR 41.37(a)), or any exte Notice of Appeal has been filed, any reply must be filed w AMENDMENTS 	nsion thereof (37 CFR 4	.37(e)), to avoid dismissal of t	
3. The proposed amendment(s) filed after a final rejection, (a) They raise new issues that would require further co (b) They raise the issue of new matter (see NOTE belo (c) They are not deemed to place the application in be appeal; and/or	onsideration and/or search ow); tter form for appeal by ma	n (see NOTE below); aterially reducing or simplifying	
(d) They present additional claims without canceling a NOTE: (See 37 CFR 1.116 and 41.33(a)). 4. The amendments are not in compliance with 37 CFR 1.1 5. Applicant's reply has overcome the following rejection(s)	21. See attached Notice):	of Non-Compliant Amendment	
 6. Newly proposed or amended claim(s) would be a non-allowable claim(s). 7. For purposes of appeal, the proposed amendment(s): a) how the new or amended claims would be rejected is pro The status of the claim(s) is (or will be) as follows: Claim(s) allowed: Claim(s) objected to: Claim(s) rejected: 1-4, 7, 8, 15-17, 26, 28, 30-34, and 43-Claim(s) withdrawn from consideration: 	☑ will not be entered, o vided below or appended	r b) 🔲 will be entered and an	
AFFIDAVIT OR OTHER EVIDENCE			
 The affidavit or other evidence filed after a final action, be because applicant failed to provide a showing of good an was not earlier presented. See 37 CFR 1.116(e). 	d sufficient reasons why	he affidavit or other evidence	is necessary and
9. The affidavit or other evidence filed after the date of filing entered because the affidavit or other evidence failed to a showing a good and sufficient reasons why it is necessar	overcome <u>all</u> rejections ur	nder appeal and/or appellant fa	ails to provide a
 10. ☐ The affidavit or other evidence is entered. An explanation REQUEST FOR RECONSIDERATION/OTHER 11. ☐ The request for reconsideration has been considered but the reconsidered but the recons		•	
12. Note the attached Information <i>Disclosure Statement</i> (s). 13. Other:		•	
	/DOMINIC E F Primary Exami	REGO/ ner, Art Unit 2618	

IN THE UNITED STATES PATENT AND TRADEMARK OFFICE

Application No.	10/917,968	Confirmation No 2600
Filed:	August 12, 2004	Confirmation No.3609
Applicants:	Nicholas William Anderson) This Amendment B And Response was
	NTROL IN A WIRELESS CATION SYSTEM	electronically filed on December 3, 2010 using EFS-Web.
Art Unit:	2618))
Examiner:	Dominic E. Rego)))
Attorney Docket:	9147-96606 (04-0108) S05B4005US00)))
Customer No.:	22242)
Mail Stop AMENDA Commissioner for P. O. Box 1450		

AMENDMENT B AND RESPONSE

Sir:

Alexandria, Virginia 22313-1450

Applicants hereby petition under 37 CFR § 1.136(a) for a three-month extension of time in the above-identified application, up to and including December 3, 2010, to make this reply timely.

Please amend the above-identified patent application as follows:

Amendments to the Claims are reflected in the listing of claims beginning on page 2 of this paper; and

Remarks begin on page 8 of this paper.



APPLICATION NO.	FILING DATE	FIRST NAMED INVENTOR	ATTORNEY DOCKET NO.	CONFIRMATION NO.			
10/917,968	08/12/2004	Nicholas William Anderson	Anderson 9147-96606-US 3609				
	7590	EXAM	INER				
120 SOUTH LA	ASALLE STREET	REGO, DOMINIC E					
	SUITE 1600 CHICAGO, IL 60603-3406		ART UNIT	PAPER NUMBER			
			MAIL DATE	DELIVERY MODE			
			06/27/2011	PAPER			

Please find below and/or attached an Office communication concerning this application or proceeding.



United States Patent and Trademark Office

Under Secretary of Commerce for Intellectual Property and Director of the United States Patent and Trademark Office P.O. Box 1450 Alexandria, Virginia 22313-1450 www.uspto.gov

FITCH EVEN TABIN & FLANNERY 120 SOUTH LASALLE STREET SUITE 1600 CHICAGO, IL 60603-3406

Appeal No: 2011-010366 Application: 10/917,968

Appellant: Nicholas William Anderson

Board of Patent Appeals and Interferences Docketing Notice

Application 10/917,968 was received from the Technology Center at the Board on June 20, 2011 and has been assigned Appeal No: 2011-010366.

In all future communications regarding this appeal, please include both the application number and the appeal number.

The mailing address for the Board is:

BOARD OF PATENT APPEALS AND INTERFERENCES UNITED STATES PATENT AND TRADEMARK OFFICE P.O. BOX 1450 ALEXANDRIA, VIRGINIA 22313-1450

The facsimile number of the Board is 571-273-0052. Because of the heightened security in the Washington D.C. area, facsimile communications are recommended. Telephone inquiries can be made by calling 571-272-9797 and referencing the appeal number listed above.

By order of the Board of Patent Appeals and Interferences.



APPLICATION NO.	FILING DATE	FIRST NAMED INVENTOR	ATTORNEY DOCKET NO.	CONFIRMATION NO.
10/917,968	08/12/2004	Nicholas William Anderson	9147-96606-US	3609
	7590		EXAM	IINER
120 SOUTH LA SUITE 1600	ASALLE STREET		REGO, DO	OMINIC E
CHICAGO, IL	60603-3406		ART UNIT	PAPER NUMBER
			2618	
			MAIL DATE	DELIVERY MODE
			06/14/2011	PAPER

Please find below and/or attached an Office communication concerning this application or proceeding.



United States Patent and Trademark Office

Under Secretary of Commerce for Intellectual Property and Director of the United States Patent and Trademark Office P.O. Box 1450 Alexandria, Virginia 22313-1450 www.uspto.gov

FITCH EVEN TABIN & FLANNERY

120 SOUTH LASALLE STREET SUITE 1600 CHICAGO, IL 60603-3406 Application: 2011-009759 Application: 10/917,968

Appellant: Nicholas William Anderson

Board of Patent Appeals and Interferences Docketing Notice

Application 10/917,968 was received from the Technology Center at the Board on June 13, 2011 and has been assigned Appeal No: 2011-009759.

In all future communications regarding this appeal, please include both the application number and the appeal number.

The mailing address for the Board is:

BOARD OF PATENT APPEALS AND INTERFERENCES UNITED STATES PATENT AND TRADEMARK OFFICE P.O. BOX 1450 ALEXANDRIA, VIRGINIA 22313-1450

The facsimile number of the Board is 571-273-0052. Because of the heightened security in the Washington D.C. area, facsimile communications are recommended. Telephone inquiries can be made by calling 571-272-9797 and referencing the appeal number listed above.

By order of the Board of Patent Appeals and Interferences.



APPLICATION NO.	FILING DATE	FIRST NAMED INVENTOR	ATTORNEY DOCKET NO.	CONFIRMATION NO.			
10/917,968	08/12/2004	Nicholas William Anderson	9147-96606-US 3609				
	7590	EXAM	EXAMINER				
120 SOUTH LA	ASALLE STREET	REGO, DOMINIC E					
	SUITE 1600 CHICAGO, IL 60603-3406			PAPER NUMBER			
		2618					
			MAIL DATE	DELIVERY MODE			
			06/14/2011	PAPER			

Please find below and/or attached an Office communication concerning this application or proceeding.

UNITED STATES PATENT AND TRADEMARK OFFICE

BEFORE THE BOARD OF PATENT APPEALS AND INTERFERENCES

Ex parte NICHOLAS WILLIAM ANDERSON

Appeal 2011-009759 Application 10/917,968 Technology Center 2600

Before STEVEN J. BARTLETT, Support Division 2 Manager.

ORDER REMANDING APPEAL TO EXAMINER

This application was electronically received by the Board of Patent Appeals and Interferences on June 13, 2011. A Docketing Notice was mailed on June 14, 2011. Upon review of the application, it has been determined that a remand to the Examiner is necessary to consider the following issues and to take necessary corrective action.

AMENDMENT AFTER FINAL NOT CONSIDERED

An After Final Amendment was filed in this application on December 3, 2010. There is no indication in the record that the After Final Amendment was considered by the Examiner. The Examiner needs to determine if the After Final Amendment will or will not be entered, and notify appellant of said entry or non-entry.

Accordingly, it is ordered that the application is remanded to the Examiner:

- 1) to consider the Amendment After Final filed December 3, 2010;
- 2) to notify appellant of the entry or non-entry of the Amendment After Final filed December 3, 2010; and
 - 3) for further action as may be appropriate.

If there are any questions pertaining to this Order, please contact the Board of Patent Appeals and Interferences at 571-272-9797.

babc



APPLICATION NO.	FILING DATE	FIRST NAMED INVENTOR	ATTORNEY DOCKET NO.	CONFIRMATION NO.			
10/917,968	08/12/2004	08/12/2004 Nicholas William Anderson 9147-96606-US 3609					
	7590	EXAM	INER				
120 SOUTH LA	ASALLE STREET	REGO, DOMINIC E					
	SUITE 1600 CHICAGO, IL 60603-3406		ART UNIT	PAPER NUMBER			
			MAIL DATE	DELIVERY MODE			
			06/13/2011	PAPER			

Please find below and/or attached an Office communication concerning this application or proceeding.



UNITED STATES DEPARTMENT OF COMMERCE U.S. Patent and Trademark Office

Address: COMMISSIONER FOR PATENTS P.O. Box 1450 Alexandria, Virginia 22313-1450

APPLICATION NO./	FILING DATE	FIRST NAMED INVENTOR /	ATTORNEY DOCKET NO.
CONTROL NO.		PATENT IN REEXAMINATION	
10/01/7.000	10 1 2001	ANDEDGOM MOHOL AG MITTELLA	01.45.06606.770

10/917,968 12 August 2004 ANDERSON, NICHOLAS WILLIAM

9147-96606-US

FITCH EVEN TABIN & FLANNERY 120 SOUTH LASALLE STREET SUITE 1600 CHICAGO, IL 60603-3406 EXAMINER

DOMINIC E. REGO

ART UNIT PAPER

2618 20110609

DATE MAILED:

Please find below and/or attached an Office communication concerning this application or proceeding.

Commissioner for Patents

Reply brief filed on 05/31/2011 has been noted and made of record

/DOMINIC E REGO/ Primary Examiner, Art Unit 2618

IN THE UNITED STATES PATENT AND TRADEMARK OFFICE BEFORE THE BOARD OF PATENT APPEALS AND INTERFERENCES

Application N	No. 10/917,968	Confirmation No. 2600
Filed: Augus	st 12, 2004	Confirmation No. 3609
Applicants:	Nicholas William Anderson) This Penly Priof was alcotronically filed
Title:	POWER CONTROL IN A WIRELESS COMMUNICATION SYSTEM	This Reply Brief was electronically filedon May 31, 2011 using EFS-Web.
Art Unit:	2618)
Examiner:	Dominic E. Rego)))
Attorney Doc	eket: 9147-96606-US))
Customer No	.: 22242	,)

REPLY BRIEF UNDER 37 C.F.R. § 41.41

Commissioner for Patents P.O. Box 1450 Alexandria, Virginia 22313-1450

Pursuant to 37 C.F.R. § 41.41, the applicants hereby respectfully submit the following Reply Brief in response to the Examiner's Answer of March 29, 2011.

For the most part, the Examiner has not raised new arguments in his Answer and hence the contents of the earlier-submitted Appeal Brief remain relevant and largely without need for supplementation. The Examiner did offer, however, certain points of specificity that, by their degree of precision, are suitable to address here.

U.S. Patent Application No. 10/917,968 Reply Brief dated May 31, 2011 Examiner's Answer dated March 29, 2011

(1) Withdrawn rejections

First, we hereby acknowledge with thanks that the Examiner has withdrawn the earlier rejections under 35 U.S.C. 101 and 35 U.S.C. 112. This leaves only the rejections under 35 U.S.C. 103(a) that the Examiner continues to defend.

(2) Rejections under 35 U.S.C. 103(a)

The substantive bulk of the Examiner's Answer is a word-for-word copy of the Final Rejection with the exception of the section entitled "Response to Argument" that begins on page 21 of the Examiner's Answer. In this section, the Examiner provides helpful clarification regarding his reliance on Van Lieshout as teaching the use of a "shared physical channel" to "carry allocation and scheduling information." We say "helpful" because the Examiner's specificity now makes clear the source of the Examiner's error in his interpretation of Van Lieshout.

In particular, the Examiner relies on paragraph 0006 of Van Lieshout and emphasizes a particular portion thereof as follows¹:

For example, since the DRNC is in charge of scheduling how data is multiplexed in a frame on the shared radio channel and allocating particular radio resources, such as channelization codes and associated spreading factors, the DRNC can convey to the mobile radio, using the transport format indicator, these types of specific details to allow the mobile radio unit to decode information sent over the shared radio channel.

The Examiner is interpreting this language as saying that Van Lieshout transmits allocation and scheduling information to the mobile radio over a "shared radio channel." This, however, is an incorrect interpretation of Van Lieshout's sentence and represents instead a grammatically-inappropriate twisting of these words.

In fact, Van Lieshout refers here to a "shared radio channel" *not* as the channel by which the DRNC *conveys* the data multiplexing scheme, channelization codes, and spreading factors to the mobile radio unit but rather as the channel to which the data multiplexing

¹ Examiner's Answer at page 23, emphasis appearing in the original.

Attorney Docket No. 9147-96606-US

U.S. Patent Application No. 10/917,968 Reply Brief dated May 31, 2011

Examiner's Answer dated March 29, 2011

scheme, channelization codes, and spreading factors apply. Van Lieshout's words are

unambiguous in this regard - "[The DRNC can convey these types of specific details] to

allow the mobile radio unit to decode information over the shared radio channel."

Therefore, contrary to the Examiner's position, Van Lieshout does not teach using a

shared radio channel to convey allocation and scheduling information. Instead, Van Lieshout

only teaches conveying information that a receiving device can then use to decode

information that is later and otherwise received over a shared radio channel. Since there is

nothing is Van Lieshout that suggests conveying allocation and scheduling information over

a shared radio channel, there is nothing in Van Lieshout that can fairly be utilized to backfill

the admitted deficiencies with the other references being relied upon for this rejection under

35 U.S.C. 103(a).

We therefore continue to respectfully request that the Board reverse the Examiner's

rejection of the claims under 35 U.S.C. 103(a).

Respectfully submitted,

Date: May 31, 2011

By: Steven G. Parmelee

Registration No. 28,790

FITCH, EVEN, TABIN & FLANNERY

120 South LaSalle Street - Suite 1600

Chicago, Illinois 60603-3406

Telephone: (312) 577-7000

Facsimile: (312) 577-7007

Page 3 of 3

Electronic Acknowledgement Receipt					
EFS ID:	10197510				
Application Number:	10917968				
International Application Number:					
Confirmation Number:	3609				
Title of Invention:	Power control in a wireless communication system				
First Named Inventor/Applicant Name:	Nicholas William Anderson				
Customer Number:	22242				
Filer:	Steven Glen Parmelee/Helen Donegan				
Filer Authorized By:	Steven Glen Parmelee				
Attorney Docket Number:	9147-96606-US				
Receipt Date:	31-MAY-2011				
Filing Date:	12-AUG-2004				
Time Stamp:	16:04:55				
Application Type:	Utility under 35 USC 111(a)				

Payment information:

Submitted with Payment no

File Listing:

Document Number	Document Description	File Name	File Size(Bytes)/ Message Digest	Multi Part /.zip	Pages (if appl.)
1	Reply Brief Filed	96606_Reply_Brief.pdf	147887	no	α
'	періу впет печ	30000_Reply_Brief.pdf	74e698e15f52e0f66d1191afa920c84fadd6 1207		

Warnings:

Information:

This Acknowledgement Receipt evidences receipt on the noted date by the USPTO of the indicated documents, characterized by the applicant, and including page counts, where applicable. It serves as evidence of receipt similar to a Post Card, as described in MPEP 503.

New Applications Under 35 U.S.C. 111

If a new application is being filed and the application includes the necessary components for a filing date (see 37 CFR 1.53(b)-(d) and MPEP 506), a Filing Receipt (37 CFR 1.54) will be issued in due course and the date shown on this Acknowledgement Receipt will establish the filing date of the application.

National Stage of an International Application under 35 U.S.C. 371

If a timely submission to enter the national stage of an international application is compliant with the conditions of 35 U.S.C. 371 and other applicable requirements a Form PCT/DO/EO/903 indicating acceptance of the application as a national stage submission under 35 U.S.C. 371 will be issued in addition to the Filing Receipt, in due course.

New International Application Filed with the USPTO as a Receiving Office

If a new international application is being filed and the international application includes the necessary components for an international filing date (see PCT Article 11 and MPEP 1810), a Notification of the International Application Number and of the International Filing Date (Form PCT/RO/105) will be issued in due course, subject to prescriptions concerning national security, and the date shown on this Acknowledgement Receipt will establish the international filing date of the application.



APPLICATION NO.	FILING DATE	FIRST NAMED INVENTOR	ATTORNEY DOCKET NO.	CONFIRMATION NO.			
10/917,968	08/12/2004	Nicholas William Anderson	9147-96606-US 3609				
	7590 04/18/201 ΓABIN & FLANNER \	EXAM	INER				
	ASALLE STREET	REGO, DOMINIC E					
	SUITE 1600 CHICAGO, IL 60603-3406			PAPER NUMBER			
		2618					
			MAIL DATE	DELIVERY MODE			
			04/18/2011	PAPER			

Please find below and/or attached an Office communication concerning this application or proceeding.



UNITED STATES DEPARTMENT OF COMMERCE U.S. Patent and Trademark Office

Address: COMMISSIONER FOR PATENTS P.O. Box 1450 Alexandria, Virginia 22313-1450

APPLICATION NO./	FILING DATE	FIRST NAMED INVENTOR /	ATTORNEY DOCKET NO.
CONTROL NO.		PATENT IN REEXAMINATION	
10015060	0/10/0004	ANDEDGOM MOHOL AC MILLIAM	01.45 06606 770

10917968 8/12/2004 ANDERSON, NICHOLAS WILLIAM

9147-96606-US

FITCH EVEN TABIN & FLANNERY 120 SOUTH LASALLE STREET SUITE 1600 CHICAGO, IL 60603-3406 EXAMINER

DOMINIC E . REGO

ART UNIT PAPER

2618 20110407

DATE MAILED:

Please find below and/or attached an Office communication concerning this application or proceeding.

Commissioner for Patents

IDS filed on 01/27/2011 has been considered and entered.

/Dominic E Rego/ Primary Examiner, Art Unit 2618 Beceipt date: 01/27/2011

10917968 - GALL:02618

Doc description: Information Disclosure Statement (IDS) Filed

Approved for use through 07/31/2012. OMB 0851-0031 U.S. Patent and Trademark Office; U.S. DEPARTMENT OF COMMERCE

U.S. Patent and Trademark Office; U.S. DEPARTMENT OF COMMERCE
Under the Paperwork Reduction Act of 1995, no persons are required to respond to a collection of information unless it contains a valid OMB control number.

INFORMATION DISCLOSURE STATEMENT BY APPLICANT (Not for submission under 37 CFR 1.99) Application Number 10917968 Filing Date 2004-08-12 First Named Inventor Nicholas William Anderson Art Unit 2618 Examiner Name Dominic E. Rego Attorney Docket Number 9147-96606-US (04-0108)

					U.S.I	PATENTS			Remove		
Examiner Cite No		Patent Number	Kind Code ¹	Issue Da	sue Date Name of Patentee or Applicant of cited Document		Releva		Lines where ges or Relev		
	1	6512931		2003-01-2	28	Kim et al.					
If you wisl	h to ac	_ dd additional U.S. Pat	ent citatio	n informa	tion pl	l ease click the	Add button.		Add		
			U.S.P	ATENT A	PPLIC	CATION PUB	LICATIONS		Remove		
Examiner Initial*	Cite	No Number	Kind Code ¹	Publicati Date	on	of cited Document		Releva		Lines where	
	1										
If you wisl	h to a	dd additional U.S. Pul	olished Ap	•		•	•	d button	Add		
		Γ	1	FOREIG	N PAT	ENT DOCUM	IENTS		<u> </u>	J	т .
Examiner Initial*	Cite No	Foreign Document Number ³	Country Code ²		Kind Code ⁴	Publication Date	Name of Patentee Applicant of cited Document	e or V F	vhere Rel	or Relevant	
	1	EP 1 367 740 A1	EP			2003-12-03	Interdigital Technol Corporation	ogy			
	2	WO 01/84740 A2	wo			2001-11-08	Interdigital Technol Corporation	ogy			
lf you wisl	h to ac	 dd additional Foreign	l Patent Do	cument c	itation	l information p	lease click the Add	button	Add		
			NON	N-PATEN	T LITE	RATURE DO	CUMENTS		Remove		

Receipt date: 01/27/2011	Application Number		10917968	10917968 - GAU: 2618
	Filing Date		2004-08-12	
	First Named Inventor	Nicho	las William Anderso	on
STATEMENT BY APPLICANT (Not for submission under 37 CFR 1.99)	Art Unit		2618	
	Examiner Name	Domir	nic E. Rego	
	Attorney Docket Number	er	9147-96606-US (0)4-0108)

Examiner Initials*	Cite No	Include name of the author (in CAPITAL LETTERS), title of the article (when appropriate), title of the item (book, magazine, journal, serial, symposium, catalog, etc), date, pages(s), volume-issue number(s), publisher, city and/or country where published.						
	1	European Search Report Dated December 2, 2010 from European Application No. 10185576.5 - 1246.						
If you wish to add additional non-patent literature document citation information please click the Add button Add								
EXAMINER SIGNATURE								
Examiner	Signa	ure /[ominic Rego/		Date Considered	04/08/2011		
*EXAMINER: Initial if reference considered, whether or not citation is in conformance with MPEP 609. Draw line through a citation if not in conformance and not considered. Include copy of this form with next communication to applicant.								
¹ See Kind Codes of USPTO Patent Documents at www.USPTO.GOV or MPEP 901.04. ² Enter office that issued the document, by the two-letter code (WIPO Standard ST.3). ³ For Japanese patent documents, the indication of the year of the reign of the Emperor must precede the serial number of the patent document. ⁴ Kind of document by the appropriate symbols as indicated on the document under WIPO Standard ST.16 if possible. ⁵ Applicant is to place a check mark here if English language translation is attached.								

Becejpt date: 02/24/2010

10917968 - GALL, 2618

Doc description: Information Disclosure Statement (IDS) Filed

Approved for use through 07/31/2012. OMB 0651-0031 U.S. Patent and Trademark Office; U.S. DEPARTMENT OF COMMERCE

Under the Paperwork Reduction Act of 1995, no persons are required to respond to a collection of information unless it contains a valid OMB control number.

	Application Number		10917968	
	Filing Date		2004-08-12	
INFORMATION DISCLOSURE	First Named Inventor	Nicholas William Anderson		
STATEMENT BY APPLICANT (Not for submission under 37 CFR 1.99)	Art Unit		2618	
(Not for Submission under 07 of K 1.00)	Examiner Name	Domir	nic E. Rego	
	Attorney Docket Number		9010/96606 (04-0108)	

U.S.PATENTS Remove											
Examiner Initial*	Cite No	Patent Number	Kind Code ¹	Issue D	ate	Name of Patentee or Applicant of cited Document		Releva	es,Columns,Lines wher vant Passages or Rele res Appear		
	1										
If you wish to add additional U.S. Patent citation information please click the Add button.											
U.S.PATENT APPLICATION PUBLICATIONS Remove											
Examiner Initial*	Cite N	o Publication Number	Kind Code ¹	Publication Date		Name of Patentee or Applicant of cited Document		Releva		ines where es or Relev	
	1										
If you wish to add additional U.S. Published Application citation information please click the Add button. Add											
				FOREIG	N PAT	ENT DOCUM	ENTS		Remove		
Examiner Initial*	I	Foreign Document Number³	Country Code ² j		Kind Code ⁴	Publication Date	Name of Patentee or Applicant of cited Document		Pages,Columns,Lines where Relevant Passages or Relevant Figures Appear		T5
	1										
If you wish to add additional Foreign Patent Document citation information please click the Add button Add											
NON-PATENT LITERATURE DOCUMENTS Remove											
Examiner Initials* Cite No Include name of the author (in CAPITAL LETTERS), title of the article (when appropriate), title of the item (book, magazine, journal, serial, symposium, catalog, etc), date, pages(s), volume-issue number(s), publisher, city and/or country where published.										T5	

Receipt date: 02/24/2010				Application Number		10917968 10	917968	- GAU:	2618
				Filing Date		2004-08-12			
			DISCLOSURE	First Named Inventor Nicholas William Anderson					
STATEMENT BY APPLICANT (Not for submission under 37 CFR 1.99)				Art Unit		2618			
(NOT IOF:	Subiiii	SSIUN	under 37 CFK 1.99)	Examiner Name	Domii	ninic E. Rego			
l				Attorney Docket Numb	9010/96606 (04-0108)	D10/96606 (04-0108)			
If you wis	1	Communication pursuant to Article 94(3) EPC from European Patent Application No. 05 801 370.7-1246 dated December 30, 2009 dd additional non-patent literature document citation information please click the Add button							
			nional non patent merata	EXAMINER SIGNA		1 picase bliok the rad			
		ture	/Dominic Rego/	EXAMINEN GIGNA	IOIL	Date Considered	04/08	/2011	
Examiner	Signa								
*EXAMIN	ER: In		· · · · · · · · · · · · · · · · · · ·	nether or not citation is in ed. Include copy of this fo				_	3

⁴ Kind of document by the appropriate symbols as indicated on the document under WIPO Standard ST.16 if possible. ⁵ Applicant is to place a check mark here if English language translation is attached.

IN THE UNITED STATES PATENT AND TRADEMARK OFFICE

Application No. 10/917,968

Filed: August 12, 2004

Nicholas William Anderson

Title: POWER CONTROL IN A WIRELESS

COMMUNICATION SYSTEM

Art Unit: 2618

Applicant:

Examiner: Dominic E. Rego

Attorney Docket: 9147-96606-US

Customer No.: 22242

Commissioner for Patents P. O. Box 1450 Alexandria, Virginia 22313-1450 Confirmation No. 3609

This Second Change in Entity Status to Large was electronically filed on March 31, 2011 using the USPTO's EFS-Web.

CHANGE IN ENTITY STATUS TO LARGE

Sir:

In accordance with 37 C.F.R. §1.28(b), written notification is hereby provided to the U.S. Patent and Trademark Office that the assertion of small entity status is no longer claimed in the above-identified patent. The Assignee of the present patent is a large entity under 37 C.F.R. §1.27(a)(3) and hereby requests that the record show that large entity status. A copy of the face page of said patent is attached for your convenience.

Respectfully submitted,

FITCH, EVEN, TABIN & FLANNERY

Dated: March 31, 2011 Steven G. Parmelee

Registration No. 28,790

120 South LaSalle Street, Suite 1600 Chicago, Illinois 60603-3406 Telephone (312) 577-7000 Facsimile (312) 577-7007

Electronic Ac	knowledgement Receipt
EFS ID:	9785099
Application Number:	10917968
International Application Number:	
Confirmation Number:	3609
Title of Invention:	Power control in a wireless communication system
First Named Inventor/Applicant Name:	Nicholas William Anderson
Customer Number:	22242
Filer:	Steven Glen Parmelee/Helen Donegan
Filer Authorized By:	Steven Glen Parmelee
Attorney Docket Number:	9147-96606-US (04-0108)
Receipt Date:	31-MAR-2011
Filing Date:	12-AUG-2004
Time Stamp:	16:47:37
Application Type:	Utility under 35 USC 111(a)

Payment information:

Submitted with Payment no

File Listing:

Document Number	Document Description	File Name File Size(Bytes)/ Message Digest		Multi Part /₊zip	Pages (if appl.)
1	Miscellaneous Incoming Letter	96606_Change_in_Entity_Statu s_to_Large_1.PDF	37376 8e89f542d8fb494dae3f0ea6381041c68632 2b37	no	1
l					

Warnings:

Information:

This Acknowledgement Receipt evidences receipt on the noted date by the USPTO of the indicated documents, characterized by the applicant, and including page counts, where applicable. It serves as evidence of receipt similar to a Post Card, as described in MPEP 503.

New Applications Under 35 U.S.C. 111

If a new application is being filed and the application includes the necessary components for a filing date (see 37 CFR 1.53(b)-(d) and MPEP 506), a Filing Receipt (37 CFR 1.54) will be issued in due course and the date shown on this Acknowledgement Receipt will establish the filing date of the application.

National Stage of an International Application under 35 U.S.C. 371

If a timely submission to enter the national stage of an international application is compliant with the conditions of 35 U.S.C. 371 and other applicable requirements a Form PCT/DO/EO/903 indicating acceptance of the application as a national stage submission under 35 U.S.C. 371 will be issued in addition to the Filing Receipt, in due course.

New International Application Filed with the USPTO as a Receiving Office

If a new international application is being filed and the international application includes the necessary components for an international filing date (see PCT Article 11 and MPEP 1810), a Notification of the International Application Number and of the International Filing Date (Form PCT/RO/105) will be issued in due course, subject to prescriptions concerning national security, and the date shown on this Acknowledgement Receipt will establish the international filing date of the application.



UNITED STATES DEPARTMENT OF COMMERCE United States Patent and Trademark Office Address: COMMISSIONER FOR PATENTS P.O. Box 1450 Alexandria, Virginia 22313-1450 www.uspto.gov

APPLICATION NO.	FILING DATE	FIRST NAMED INVENTOR	ATTORNEY DOCKET NO.	CONFIRMATION NO.	
10/917,968	08/12/2004	Nicholas William Anderson	9147-96606-US 3609 (04-0108)		
	7590 03/29/201 FABIN & FLANNERY	-	EXAM	IINER	
	ASALLE STREET		REGO, DOMINIC E ART UNIT PAPER NUMBER		
SUITE 1600 CHICAGO, IL	60603-3406				
			2618		
			MAIL DATE	DELIVERY MODE	
			03/29/2011	PAPER	

Please find below and/or attached an Office communication concerning this application or proceeding.

The time period for reply, if any, is set in the attached communication.

UNITED STATES PATENT AND TRADEMARK OFFICE



Commissioner for Patents United States Patent and Trademark Office P.O. Box 1450 Alexandria, VA 22313-1450 www.uspto.gov

BEFORE THE BOARD OF PATENT APPEALS AND INTERFERENCES

Application Number: 10/917,968 Filing Date: August 12, 2004

Appellant(s): ANDERSON, NICHOLAS WILLIAM

Steven G. Parmelee For Appellant

EXAMINER'S ANSWER

This is in response to the appeal brief filed 12/17/2010 appealing from the Office action mailed 08/03/2010.

Art Unit: 2618

(1) Real Party in Interest

A statement identifying the real party in interest is contained in the brief.

(2) Related Appeals and Interferences

The examiner is not aware of any related appeals, interference, or judicial proceedings which will directly affect or be directly affected by or have a bearing on the Board's decision in the pending appeal.

(3) Status of Claims

The statement of the status of the claims contained in the brief is correct.

(4) Status of Amendments After Final

The appellant's statement of the status of amendments after final rejection contained in the brief is correct.

(5) Summary of claimed Subject Matter

The summary of claimed subject matter contained in the brief is correct.

(6) Grounds of Rejection to be Reviewed on Appeal

The appellant's statement of the grounds of rejection to be reviewed on appeal is correct.

Art Unit: 2618

(7) Claims Appendix

The copy of the appealed claims contained in the Appendix to the brief is correct.

(8) Evidence Relied Upon

WO 00/57574	Zeira et al.	03-2000
US 2005/0025056 A1	Chen et al.	05-2004
US 2001/0036823 A1	Van Lieshout et al.	05-2001
US 6,983,166 B2	Shiu et al.	08-2001
US 2005/0176455 A1	Krishnan et al.	02-2004

(9) Grounds of Rejection

The following ground(s) of rejection are applicable to the appealed claims:

Claim Rejections - 35 USC § 103

1. The following is a quotation of 35 U.S.C. 103(a) which forms the basis for all obviousness rejections set forth in this Office action:

(a) A patent may not be obtained though the invention is not identically disclosed or described as set forth in section 102 of this title, if the differences between the subject matter sought to be patented and the prior art are such that the subject matter as a whole would have been obvious at the time the invention was made to a person having ordinary skill in the art to which said subject matter pertains. Patentability shall not be negatived by the manner in which the invention was made.

2. Claims 1-4,7,15,26,28,32,33,43,46,49 and 50 are rejected under 35 U.S.C.

103(a) as being unpatentable over Zeira et al. (International Publication Number #WO

Art Unit: 2618

00/57574) in view of Chen et al. (US Pub. No. 2005/0025056) and further in view of Van Lieshout et al. (US Pub. No. 2001/0036823).

Regarding claim 1, Zeira teaches a method of power control in a radio communications system (See Abstract), the method comprising, at a remote transceiver:

determining a path loss of a radio channel between a base station and the remote transceiver (Page 2, lines 14- 21; Page 4, line 17-Page 5, line 8);

receiving a transmit power control (TPC) command (Page 4, line 17-Page 5, line 8);

calculating, at the remote transceiver, a transmit power level for transmission by the remote transceiver on the scheduled uplink transmission resource based upon the path loss and the TPC command (Page 4, line 18-Page 5, line 8, Zeira teaches the first station (base station) transmits power commands based on in part a reception quality of the received communications. The first station (base station) transmits a second communication (remote terminal) having a transmission power level in a first time slot. The second station receives the second communication and the power commands. A power level of the second communication as received is measured (calculated). A path loss estimate is determined based on in part the measured received second communication power level and the first communication power level), except on a shared physical channel used to carry allocation and scheduling information from the

Art Unit: 2618

base station to the remote transceiver, receiving an allocation of a scheduled uplink transmission resource.

However, in related art. Chen teaches on a downlink dedicated control channel (DCCH) channel used to carry allocation and scheduling information from the base station to the remote transceiver, receiving an allocation of a scheduled uplink transmission resource (Paragraphs 0012,0052-0057, especially, paragraph 0012, Chen teaches it is an object of the present invention to perform the efficient scheduling processing and to allocate radio resources efficiently in the uplink high-speed packet communications method. Paragraph 0054, Chen teaches the transmitting unit 15 is configured to notify the radio resources allocated by the resource allocating 14 to the mobile station via a downlink dedicated control channel (DCCH). Paragraph 0052, Chen teaches the resource allocating unit 14 is configured to allocate a radio resource which is used in uplink packet communications with the mobile station, by referring to the virtual buffer corresponding to the mobile station 30). Therefore, it would have been obvious to one of ordinary skill in the art at the time of the invention to provide the above teaching of Chen to Zeira in order to perform the efficient scheduling processing and to allocate radio resources efficiently in the uplink high-speed packet communications method (Chen, paragraph 0012).

Chen, further, teaches downlink dedicated control channel (DCCH) used to carry allocation and scheduling information (Paragraphs 0012,0052, and 0054, see above), but does not specifically teach on a shared physical channel used to carry allocation and scheduling information.

Art Unit: 2618

However, Van Lieshout teaches on a shared physical channel (shared radio channel) used to carry allocation and scheduling information (*Para. 0006, Van Lieshout teaches since the DRNC is in charge of scheduling how data is multiplexed in a frame on the shared radio channel and allocating particular radio resources, such as channelization codes and associated spreading factors, the DRNC can convey to the mobile radio, using the transport format indicator, these types of specific details to allow the mobile radio unit to decode information sent over the shared radio channel).

Therefore, it would have been obvious to one of ordinary skill in the art at the time of the invention to provide the above teaching of van Lieshout to Zeira and Chen so that the mobile unit can find out the available resources that it can use from the base station.*

Regarding claims 2 and 32, the combination of Zeira, Chen, and Van Lieshout teach all the claimed elements in claims 1 and 26. In addition, Zeira teaches the method of power control, the method further comprising transmitting an uplink signal at a calculated transmit power level (Page 5, lines 4-8).

Regarding claims 3 and 28, the combination of Zeira, Chen, and Van Lieshout teach all the claimed elements in claims 1 and 26. In addition, Zeira teaches the method of power control, wherein determining the path loss includes: receiving a downlink signal transmitted from the base station, wherein the downlink signal signals a transmitted power level of the downlink signal; and measuring a received power level of the downlink signal (Page 2, lines 14-21; Page 4, lines 17-page 8).

Regarding claim 4, the combination of Zeira, Chen, and Van Lieshout teach all the claimed elements in claim 1. In addition, Zeira teaches the method of power control,

Application/Control Number: 10/917,968

Art Unit: 2618

wherein determining the path loss further includes computing a difference between the signaled transmit power level and the measured received power level (Page 2, lines 1-lines 21; Page 5, lines 2-lines 4).

Regarding claims 7 and 33, the combination of Zeira, Chen, and Van Lieshout teach all the claimed elements in claim 1. In addition, Zeira teaches the method of power control, wherein the calculated the transmit power level is based on a spreading factor parameter (Page 13, lines 2-15).

Regarding claim 15, the combination of Zeira, Chen, and Van Lieshout teach all the claimed elements in claim 1. In addition, Zeira teaches the power control method, further comprising calculating a transmit power level for transmission by the remote transceiver on the scheduled uplink transmission resource based on the path loss and an accumulated TPC command (Page 4, line 17-Page 5, line 8).

Regarding claim 26, Zeira teaches a remote transceiver for a cellular communication system, the remote transceiver having a computer program for controlling power in a radio communication system, the computer program comprising instructions for:

determining a path loss for a radio channel between a base station and the remote transceiver (Page 2, lines 14- 21; Page 4, line 17-Page 5, line 8); and

receiving a transmit power control (TPC) command (Page 4, line 17-Page 5, line 8);

Page 7

Art Unit: 2618

calculating a transmit power level for the remote transceiver based on the path loss and an accumulated TPC command (Page 4, line 18-Page 5, line 8, Zeira teaches the first station (base station) transmits power commands based on in part a reception quality of the received communications. The first station (base station) transmits a second communication (remote terminal) having a transmission power level in a first time slot. The second station receives the second communication and the power commands. A power level of the second communication as received is measured (calculated). A path loss estimate is determined based on in part the measured received second communication power level and the first communication power level), except

However, in related art, Chen teaches on a downlink dedicated control channel (DCCH) channel used to carry allocation and scheduling information from the base station to the remote transceiver, receiving an allocation of a scheduled uplink transmission resource (Paragraphs 0012,0052-0057, especially, paragraph 0012, Chen teaches it is an object of the present invention to perform the efficient scheduling processing and to allocate radio resources efficiently in the uplink high-speed packet communications method. Paragraph 0054, Chen teaches the transmitting unit 15 is configured to notify the radio resources allocated by the resource allocating 14 to the mobile station via a downlink dedicated control channel (DCCH). Paragraph 0052, Chen teaches the resource allocating unit 14 is configured to allocate a radio resource which is used in uplink packet communications with the mobile station, by referring to the virtual buffer corresponding to the mobile station 30). Therefore, it would have been obvious to one of ordinary skill in the art at the time of the invention to provide the above

Art Unit: 2618

teaching of Chen to Zeira in order to perform the efficient scheduling processing and to allocate radio resources efficiently in the uplink high-speed packet communications method (Chen, paragraph 0012).

Chen, further, teaches downlink dedicated control channel (DCCH) used to carry allocation and scheduling information (Paragraphs 0012,0052, and 0054, see above), but does not specifically teach on a shared physical channel used to carry allocation and scheduling information.

However, Van Lieshout teaches on a shared physical channel (shared radio channel) used to carry allocation and scheduling information (*Para. 0006, Van Lieshout teaches since the DRNC is in charge of scheduling how data is multiplexed in a frame on the shared radio channel and allocating particular radio resources, such as channelization codes and associated spreading factors, the DRNC can convey to the mobile radio, using the transport format indicator, these types of specific details to allow the mobile radio unit to decode information sent over the shared radio channel).

Therefore, it would have been obvious to one of ordinary skill in the art at the time of the invention to provide the above teaching of van Lieshout to Zeira and Chen so that the mobile unit can find out the available resources that it can use from the base station.*

Regarding claim 43, Zeira teaches a method of power control in a radio communications system (See Abstract), the method comprising, at a base station:

sending transmit power control (TPC) commands (Page 4, line 17-Page 5, line 8); and

receiving an uplink signal from the remote transceiver at a calculated transmit

Art Unit: 2618

power level based on a path loss and the TPC command (Page 4, line 18-Page 5, line 8, Zeira teaches the first station (base station) transmits power commands based on in part a reception quality of the received communications. The first station (base station) transmits a second communication (remote terminal) having a transmission power level in a first time slot. The second station receives the second communication and the power commands. A power level of the second communication as received is measured (calculated). A path loss estimate is determined based on in part the measured received second communication power level and the first communication power level), except on a shared physical channel used to carry allocation and scheduling information from the base station to a remote transceiver, sending an allocation of a scheduled uplink transmission resource.

However, in related art, Chen teaches on a downlink dedicated control channel (DCCH) channel used to carry allocation and scheduling information from the base station to the remote transceiver, sending an allocation of a scheduled uplink transmission resource (Paragraphs 0012,0052-0057, especially, paragraph 0012, Chen teaches it is an object of the present invention to perform the efficient scheduling processing and to allocate radio resources efficiently in the uplink high-speed packet communications method. Paragraph 0054, Chen teaches the transmitting unit 15 is configured to notify the radio resources allocated by the resource allocating 14 to the mobile station via a downlink dedicated control channel (DCCH). Paragraph 0052, Chen teaches the resource allocating unit 14 is configured to allocate a radio resource which is used in uplink packet communications with the mobile station, by referring to the

Art Unit: 2618

virtual buffer corresponding to the mobile station 30). Therefore, it would have been obvious to one of ordinary skill in the art at the time of the invention to provide the above teaching of Chen to Zeira in order to perform the efficient scheduling processing and to allocate radio resources efficiently in the uplink high-speed packet communications method (Chen, paragraph 0012).

Chen, further, teaches downlink dedicated control channel (DCCH) used to carry allocation and scheduling information (Paragraphs 0012,0052, and 0054, see above), but does not specifically teach on a shared physical channel used to carry allocation and scheduling information.

However, Van Lieshout teaches on a shared physical channel (shared radio channel) used to carry allocation and scheduling information (*Para. 0006, Van Lieshout teaches since the DRNC is in charge of scheduling how data is multiplexed in a frame on the shared radio channel and allocating particular radio resources, such as channelization codes and associated spreading factors, the DRNC can convey to the mobile radio, using the transport format indicator, these types of specific details to allow the mobile radio unit to decode information sent over the shared radio channel).

Therefore, it would have been obvious to one of ordinary skill in the art at the time of the invention to provide the above teaching of van Lieshout to Zeira and Chen so that the mobile unit can find out the available resources that it can use from the base station.*

Regarding claim 46, Zeira teaches a base station for a cellular communication system, the base station having a computer program stored therein and further for controlling power in a radio communication system (See Abstract), the computer

Art Unit: 2618

program comprising instructions for:

sending a transmit power control (TPC) command (Page 4, line 17-Page 5, line 8);

receiving an uplink signal from the remote transceiver at a calculated transmit power level based on a path loss and the TPC command (Page 4, line 18-Page 5, line 8, Zeira teaches the first station (base station) transmits power commands based on in part a reception quality of the received communications. The first station (base station) transmits a second communication (remote terminal) having a transmission power level in a first time slot. The second station receives the second communication and the power commands. A power level of the second communication as received is measured (calculated). A path loss estimate is determined based on in part the measured received second communication power level and the first communication power level), but fails to teach on a shared physical channel used to carry allocation and scheduling information from the base station to the remote transceiver, sending an allocation of a scheduled uplink transmission resource.

However, in related art, Chen teaches on a downlink dedicated control channel (DCCH) channel used to carry allocation and scheduling information from the base station to the remote transceiver, sending an allocation of a scheduled uplink transmission resource (Paragraphs 0012,0052-0057, especially, paragraph 0012, Chen teaches it is an object of the present invention to perform the efficient scheduling processing and to allocate radio resources efficiently in the uplink high-speed packet communications method. Paragraph 0054, Chen teaches the transmitting unit 15 is

Art Unit: 2618

configured to notify the radio resources allocated by the resource allocating 14 to the mobile station via a <u>downlink dedicated control channel (DCCH)</u>. Paragraph 0052, Chen teaches the resource allocating unit 14 is <u>configured to allocate a radio resource which is used in uplink packet communications</u> with the mobile station, by referring to the virtual buffer corresponding to the mobile station 30). Therefore, it would have been obvious to one of ordinary skill in the art at the time of the invention to provide the above teaching of Chen to Zeira in order to perform the efficient scheduling processing and to allocate radio resources efficiently in the uplink high-speed packet communications method (Chen, paragraph 0012).

Chen, further, teaches downlink dedicated control channel (DCCH) used to carry allocation and scheduling information (Paragraphs 0012,0052, and 0054, see above), but does not specifically teach on a shared physical channel used to carry allocation and scheduling information.

However, Van Lieshout teaches on a shared physical channel (shared radio channel) used to carry allocation and scheduling information (*Para. 0006, Van Lieshout teaches since the DRNC is in charge of scheduling how data is multiplexed in a frame on the shared radio channel and allocating particular radio resources, such as channelization codes and associated spreading factors, the DRNC can convey to the mobile radio, using the transport format indicator, these types of specific details to allow the mobile radio unit to decode information sent over the shared radio channel).

Therefore, it would have been obvious to one of ordinary skill in the art at the time of the*

Art Unit: 2618

invention to provide the above teaching of van Lieshout to Zeira and Chen so that the mobile unit can find out the available resources that it can use from the base station.

Regarding claim 49, Zeira teaches a remote transceiver for supporting power control in a radio communication system, the remote transceiver comprising:

a signal processor for determining a path loss for a radio channel between a base station and the remote transceiver (Page 2, lines 14- 21; Page 4, line 17-Page 5, line 8); and

a receiver arranged to receive transmit power control (TPC) command (Page 4, line 18-Page 5, line 8, Zeira teaches the first station (base station) transmits power commands based on in part a reception quality of the received communications. The first station (base station) transmits a second communication (remote terminal) having a transmission power level in a first time slot. The second station receives the second communication and the power commands. A power level of the second communication as received is measured (calculated). A path loss estimate is determined based on in part the measured received second communication power level and the first communication power level;

wherein the signal processor is arranged to calculate a transmit power level for transmission by the remote transceiver on the scheduled uplink transmission resource based upon the path loss and the TPC command (Page 4, line 18-Page 5, line 8, Zeira teaches the first station (base station) transmits power commands based on in part a reception quality of the received communications. The first station (base station) transmits a second communication (remote terminal) having a transmission power level

Art Unit: 2618

in a first time slot. The second station receives the second communication and the power commands. A power level of the second communication as received is measured (calculated). A path loss estimate is determined based on in part the measured received second communication power level and the first communication power level), except on a shared physical channel used to carry allocation and scheduling information from the base station and an allocation of a scheduled uplink transmission resource.

However, in related art, Chen teaches on a downlink dedicated control channel (DCCH) channel used to carry allocation and scheduling information from the base station and an allocation of a scheduled uplink transmission resource (Paragraphs 0012,0052-0057, especially, paragraph 0012, Chen teaches it is an object of the present invention to perform the efficient scheduling processing and to allocate radio resources efficiently in the uplink high-speed packet communications method. Paragraph 0054, Chen teaches the transmitting unit 15 is configured to notify the radio resources allocated by the resource allocating 14 to the mobile station via a downlink dedicated control channel (DCCH). Paragraph 0052, Chen teaches the resource allocating unit 14 is configured to allocate a radio resource which is used in uplink packet communications with the mobile station, by referring to the virtual buffer corresponding to the mobile station 30). Therefore, it would have been obvious to one of ordinary skill in the art at the time of the invention to provide the above teaching of Chen to Zeira in order to perform the efficient scheduling processing and to allocate radio resources efficiently in the uplink high-speed packet communications method (Chen, paragraph 0012).

Art Unit: 2618

Chen, further, teaches downlink dedicated control channel (DCCH) used to carry allocation and scheduling information (Paragraphs 0012,0052, and 0054, see above), but does not specifically teach on a shared physical channel used to carry allocation and scheduling information.

However, Van Lieshout teaches on a shared physical channel (shared radio channel) used to carry allocation and scheduling information (*Para. 0006, Van Lieshout teaches since the DRNC is in charge of scheduling how data is multiplexed in a frame on the shared radio channel and allocating particular radio resources, such as channelization codes and associated spreading factors, the DRNC can convey to the mobile radio, using the transport format indicator, these types of specific details to allow the mobile radio unit to decode information sent over the shared radio channel).

Therefore, it would have been obvious to one of ordinary skill in the art at the time of the invention to provide the above teaching of van Lieshout to Zeira and Chen so that the mobile unit can find out the available resources that it can use from the base station.*

Regarding claim 50, Zeira teaches a base station for supporting power control in a radio communication system, the base station comprising:

a transmitter arranged to transmit to a remote transceiver and transmit power control (TPC) command (Page 4, line 18-Page 5, line 8, Zeira teaches the first station (base station) transmits power commands based on in part a reception quality of the received communications. The first station (base station) transmits a second communication (remote terminal) having a transmission power level in a first time slot. The second station receives the second communication and the power commands. A

Art Unit: 2618

power level of the second communication as received is measured (calculated). A path loss estimate is determined based on in part the measured received second communication power level and the first communication power level); and

a receiver arranged to receive an uplink signal from the remote transceiver at a calculated transmit power level based on a path loss and the TPC command (Page 2, lines 14- 21; Page 4, line 17-Page 5, line 8), except for on a shared physical channel used to carry allocation and scheduling information and an allocation of a scheduled uplink transmission resource.

However, in related art, Chen teaches on a downlink dedicated control channel (DCCH) channel used to carry allocation and scheduling information and an allocation of a scheduled uplink transmission resource (*Paragraphs 0012,0052-0057*, especially, paragraph 0012, Chen teaches it is an object of the present invention to perform the efficient scheduling processing and to allocate radio resources efficiently in the uplink high-speed packet communications method. Paragraph 0054, Chen teaches the transmitting unit 15 is configured to notify the radio resources allocated by the resource allocating 14 to the mobile station via a downlink dedicated control channel (DCCH). Paragraph 0052, Chen teaches the resource allocating unit 14 is configured to allocate a radio resource which is used in uplink packet communications with the mobile station, by referring to the virtual buffer corresponding to the mobile station 30). Therefore, it would have been obvious to one of ordinary skill in the art at the time of the invention to provide the above teaching of Chen to Zeira in order to perform the efficient scheduling

Art Unit: 2618

processing and to allocate radio resources efficiently in the uplink high-speed packet communications method (Chen, paragraph 0012).

Chen, further, teaches downlink dedicated control channel (DCCH) used to carry allocation and scheduling information (Paragraphs 0012,0052, and 0054, see above), but does not specifically teach on a shared physical channel used to carry allocation and scheduling information.

However, Van Lieshout teaches on a shared physical channel (shared radio channel) used to carry allocation and scheduling information (*Para. 0006, Van Lieshout teaches since the DRNC is in charge of scheduling how data is multiplexed in a frame on the shared radio channel and allocating particular radio resources, such as channelization codes and associated spreading factors, the DRNC can convey to the mobile radio, using the transport format indicator, these types of specific details to allow the mobile radio unit to decode information sent over the shared radio channel).

Therefore, it would have been obvious to one of ordinary skill in the art at the time of the invention to provide the above teaching of van Lieshout to Zeira and Chen so that the mobile unit can find out the available resources that it can use from the base station.*

3. Claims 8 and 34 are rejected under 35 U.S.C. 103(a) as being unpatentable over Zeira et al. (International Publication Number #WO 00/57574) in view of Chen et al. (US Pub. No. 2005/0025056) in view of Van Lieshout et al. (US Pub. No. 2001/0036823) and further in view of Shiu et al. (US Patent #6,983,166).

Art Unit: 2618

Regarding claims 8 and 34, the combination of Zeira, Chen, and Van Lieshout fails to teach the method of power control, wherein the calculated transmit power level is based on parameter associated with a selected transport format.

However, in related art, Shiu teaches the method of power control, wherein the calculated transmit power level is based on parameter associated with a selected transport format. (Col 3, lines 27-41). Therefore, it would have been obvious to one of ordinary skill in the art at the time of the invention to provide the above teaching of Shiu to Zeira, Chen, and Van Lieshout in order to adjust transmit power and achieve target block error rate (BLERs) (See Shiu, Col 3, line 31).

4. Claims 16,17,30,31,44,45,47, and 48 are rejected under 35 U.S.C. 103(a) as being unpatentable over Zeira et al. (International Publication Number #WO 00/57574) in view of Chen et al. (US Pub. No. 2005/0025056) in view of Van Lieshout et al. (US Pub. No. 2001/0036823) and further in view of Krishnan et al. (US Pub. No. 2005/0176455).

Regarding claims 16,30,44, and 47, the combination of Zeira, Chen, and Van Lieshout fail to teach the power control method, further comprising receiving a signal from the base station for instructing the remote transmitter to utilize only the accumulated TPC commands when deriving the calculated transmit power level, thereby disabling use of open loop power control and enabling use of closed loop power control only.

Art Unit: 2618

However, in related art, Krishnan teaches the power control method, further comprising receiving a signal from the base station for instructing the remote transmitter to utilize only the accumulated TPC commands when deriving the calculated transmit power level, thereby disabling use of open loop power control and enabling use of closed loop power control only (Paragraphs 0047-0050, especially, Paragraphs 0049-0050). Therefore, it would have been obvious to one of ordinary skill in the art at the time of the invention to provide the above teaching of Krishnan to Zeira, Chen, and Van Lieshout in order to provide the transmitting terminal feedback regarding the power of signals received at the receiving terminal.

Regarding claim 17,31,45, and 48, the combination of Zeira, Chen, and Van Lieshout fail to teach the power control method, further comprising receiving a signal from the base station for instructing the remote transmitter to disregard the accumulated TPC command when deriving the calculated transmit power level, thereby enabling use of open loop power control only and disabling use of closed loop power control.

However, in related art, Krishnan teaches the power control method, further comprising receiving a signal from the base station for instructing the remote transmitter to disregard the accumulated TPC command when deriving the calculated transmit power level, thereby enabling use of open loop power control only and disabling use of closed loop power control (Paragraphs 0047-0050, especially, Paragraphs 0049-0050).

Therefore, it would have been obvious to one of ordinary skill in the art at the time of the invention to provide the above teaching of Krishnan to Zeira, Chen, and Van

Art Unit: 2618

Lieshout in order to provide the transmitting terminal feedback regarding the power of

signals received at the receiving terminal.

(10) Response to Argument

5. Appellant's arguments, see pages 10-12, filed 12/03/2010, with respect to the

rejection(s) of claim(s) 26,28,30-34 and 46-48 under 35 U.S.C. 101 and 112 have been

fully considered and are persuasive. Therefore, the rejection has been withdrawn.

However, Appellant's arguments with respect to claims 1-4,7,8,15-17,26,28,30-34, and

43-50 under 35 U.S.C. 103(a) have been fully considered but they are not persuasive.

Claims 1,26,43,46,49, and 50

(A) The Appellant argued that Van Lieshout does not teach allocating a scheduled

uplink transmission resource and TCP command on a shared physical channel that is

also used to carry allocation and scheduling information from a base station to a remote

transceiver (See pages 13, after Rejections under 35 U.S.C. 103 (a), first to third

paragraphs, lines 1-11).

In response to the argument (A), the examiner respectfully disagrees with the

appellant's argument. First of all, the Examiner points to Zeira, page 2, lines 14-21 and

page 4, line 17-page 5, line 8, teaches determining a path loss of a radio channel

between a base station and the remote transceiver, receiving a transmit power control

(TPC) command, calculating, at the remote transceiver, a transmit power level for

Art Unit: 2618

transmission by the remote transceiver on the scheduled uplink transmission resource based upon the path loss and the TPC command (Page 4, line 18-Page 5, line 8, Zeira teaches the first station (base station) transmits power commands based on in part a reception quality of the received communications. The first station (base station) transmits a second communication (remote terminal) having a transmission power level in a first time slot. The second station receives the second communication and the power commands. A power level of the second communication as received is measured (calculated). A path loss estimate is determined based on in part the measured received second communication power level and the first communication power level).

Further, the Examiner draws attention to paragraph [0012], [0052], and [0054] of Chen et al., which states:

[0012] It is an object of the present invention to perform the efficient scheduling processing and to allocate radio resources efficiently in the uplink high-speed packet communications method.

[0052] the resource allocating unit 14 is <u>configured to allocate a radio resource which is</u> <u>used in uplink packet communications</u> with the mobile station, by referring to the virtual buffer corresponding to the mobile station 30.

[0054] The transmitting unit 15 is configured to notify the radio resources allocated by the resource allocating 14 to the mobile station via a <u>downlink dedicated control channel (DCCH)</u>.

As indicated by Chen et al. in paragraphs [0052] and [0054] that downlink dedicated control channel (DCCH) used to carry allocation and scheduling information

Art Unit: 2618

and receiving an allocation of a scheduled uplink transmission resource, but does not teach <u>shared physical channel</u> used to

On the other hand, the Examiner draws attentions to Paragraph [0006] of Van Lieshout et al. which states:

[0006] In one example implementation of the present invention, a computer-generated data signal, (e.g., generated in a computer in the DRNC), is transported on a separate transport bearer between the DRNC and the base station having a particular format. A frame number field includes a specific frame number identifying a frame on the shared radio channel. A transport format indicator field includes information relating to a particular radio channel resource in the corresponding frame. In one example implementation, the transport format indicator field includes an index to a transport format table previously stored in the mobile radio unit. In other words, the index addresses particular entries in the look-up table so the mobile can retrieve certain information that will allow it to receive and decode information intended for that mobile radio unit on the shared radio channel. For example, since the DRNC is in charge of scheduling how data is multiplexed in a frame on the shared radio channel and allocating particular radio resources, such as channelization codes and associated spreading factors, the DRNC can convey to the mobile radio, using the transport format indicator, these types of specific details to allow the mobile radio unit to decode information sent over the shared radio channel.

As indicated by the Van Lieshout et al. in paragraph [0006] of underlying part that on a shared physical channel (shared radio channel) used to carry allocation and scheduling information. Therefore, combining both, Chen et al. and Van Lieshout et al., teach the limitations "allocating a scheduled uplink transmission resource and TCP command on a shared physical channel that is also used to carry allocation and scheduling information from a base station to a remote transceiver".

Therefore, the Examiner respectfully submits that the rejection of claims 1-4,7-8,15-17,26,28,30-34, and 43-50 under 35 U.S.C. 103(a) is proper.

Art Unit: 2618

(11) Related Proceeding(s) Appendix

6. No decision rendered by a court or the Board is identified by the examiner in the Related Appeals and Interferences section of this examiner's answer.

For the above reasons, it is believed that the rejections should be sustained.

Respectfully submitted,

/Dominic E Rego/ Primary Examiner, Art Unit 2618

Conferees:

/DUC NGUYEN/ Supervisory Patent Examiner, Art Unit 2618

/Edward Urban/ Supervisory Patent Examiner, Art Unit 2618

PTO/SB/08a (01-10)
Approved for use through 07/31/2012. OMB 0651-0031
U.S. Patent and Trademark Office; U.S. DEPARTMENT OF COMMERCE

Under the Paperwork Reduction Act of 1995, no persons are required to respond to a collection of information unless it contains a valid OMB control number.

	Application Number		10917968	
INFORMATION BIOOL COURT	Filing Date		2004-08-12	
INFORMATION DISCLOSURE	First Named Inventor Nicholas W		as William Anderson	
STATEMENT BY APPLICANT (Not for submission under 37 CFR 1.99)	Art Unit		2618	
(Not for Submission under or or it 1.00)	Examiner Name	Domir	nic E. Rego	
	Attorney Docket Numb	er	9147-96606-US (04-0108)	

	U.S.PATENTS Remove									
Examiner Initial*	Cite No	Patent Number	Kind Code ¹	Issue D	ate	Name of Pate of cited Docu	entee or Applicant ment	Pages,Columns,Lines where Relevant Passages or Releva Figures Appear		
	1	6512931		2003-01	-28	Kim et al.				
If you wis	h to add	d additional U.S. Pater	nt citatio	n informa	ation pl	ease click the	Add button.	•	Add	
			U.S.P	ATENT.	APPLI	CATION PUBI	LICATIONS		Remove	
Examiner Initial*	Cite N	o Publication Number	Kind Code ¹	Publica Date	tion	Name of Patentee or Applicant of cited Document		Pages,Columns,Lines where Relevant Passages or Relevan Figures Appear		
	1									
If you wis	h to add	d additional U.S. Publi	shed Ap	plication	citation	n information p	please click the Add	d button	Add	
				FOREIG	N PAT	ENT DOCUM	ENTS		Remove	
Examiner Initial*		Foreign Document Number³	Country Code ²		Kind Code ⁴	Publication Date	Name of Patentee Applicant of cited Document	e or V F	Pages,Columns,Line where Relevant Passages or Releval Figures Appear	T5
	1	EP 1 367 740 A1	EP			2003-12-03	Interdigital Technol Corporation	ogy		
	2	WO 01/84740 A2	WO			2001-11-08	Interdigital Technol Corporation	ogy		
If you wis	h to ad	d additional Foreign Pa	atent Do	cument	citation	information pl	ease click the Add	button	Add	,
			NON	IDATEN	IT I ITE	DATIDE DO	CUMENTS		Remove	

INFORMATION DISCLOSURE STATEMENT BY APPLICANT

(Not for submission under 37 CFR 1.99)

Application Number		10917968	
Filing Date		2004-08-12	
First Named Inventor	Nicho	las William Anderson	
Art Unit		2618	
Examiner Name Domi		nic E. Rego	
Attorney Docket Number		9147-96606-US (04-0108)	

Examiner Initials*	Cite No	(book	de name of the author (in CAPITAL LETTERS), title of the a k, magazine, journal, serial, symposium, catalog, etc), date, sher, city and/or country where published.			T 5
	1	Europ	pean Search Report Dated December 2, 2010 from European App	lication No. 10185576.	5 - 1246.	
If you wisl	h to ac	dd add	litional non-patent literature document citation information p	lease click the Add b	outton Add	
			EXAMINER SIGNATURE			
Examiner Signature Date Considered						
*EXAMINER: Initial if reference considered, whether or not citation is in conformance with MPEP 609. Draw line through a citation if not in conformance and not considered. Include copy of this form with next communication to applicant.						
Standard ST 4 Kind of doo	Г.3). ³ F cument	or Japa by the a	O Patent Documents at <u>www.USPTO.GOV</u> or MPEP 901.04. ² Enter officanese patent documents, the indication of the year of the reign of the Empappropriate symbols as indicated on the document under WIPO Standard in is attached.	eror must precede the ser	ial number of the patent doc	ument.

INFORMATION DISCLOSURE STATEMENT BY APPLICANT

(Not for submission under 37 CFR 1.99)

Application Number		10917968
Filing Date		2004-08-12
First Named Inventor	Nicho	las William Anderson
Art Unit		2618
Examiner Name Domi		nic E. Rego
Attorney Docket Number		9147-96606-US (04-0108)

That each item of information contained in the information disclosure statement was first cited in any commun from a foreign patent office in a counterpart foreign application not more than three months prior to the filing information disclosure statement. See 37 CFR 1.97(e)(1). OR That no item of information contained in the information disclosure statement was cited in a communication of foreign patent office in a counterpart foreign application, and, to the knowledge of the person signing the certificative making reasonable inquiry, no item of information contained in the information disclosure statement was known individual designated in 37 CFR 1.56(c) more than three months prior to the filling of the information disclosure statement. See 37 CFR 1.97(e)(2). See attached certification statement. Fee set forth in 37 CFR 1.17 (p) has been submitted herewith. None SIGNATURE A signature of the applicant or representative is required in accordance with CFR 1.33, 10.18. Please see CFR 1.4(d) from of the signature.		ION STATEMENT	CERTIFICATION	
from a foreign patent office in a counterpart foreign application not more than three months prior to the filing information disclosure statement. See 37 CFR 1.97(e)(1). OR That no item of information contained in the information disclosure statement was cited in a communication of foreign patent office in a counterpart foreign application, and, to the knowledge of the person signing the certification reasonable inquiry, no item of information contained in the information disclosure statement was known individual designated in 37 CFR 1.56(c) more than three months prior to the filling of the information disclosure statement. See 37 CFR 1.97(e)(2). See attached certification statement. Fee set forth in 37 CFR 1.17 (p) has been submitted herewith. None SIGNATURE A signature of the applicant or representative is required in accordance with CFR 1.33, 10.18. Please see CFR 1.4(d) for the filling information not more than three months prior to the filling information of the filling information of the information disclosure statement was known and information disclosure statement was known		ection(s):	1.97 and 1.98 to make the appropriate selecti	Please see 37 CFF
That no item of information contained in the information disclosure statement was cited in a communication of foreign patent office in a counterpart foreign application, and, to the knowledge of the person signing the certification reasonable inquiry, no item of information contained in the information disclosure statement was known any individual designated in 37 CFR 1.56(c) more than three months prior to the filing of the information discrete statement. See 37 CFR 1.97(e)(2). See attached certification statement. Fee set forth in 37 CFR 1.17 (p) has been submitted herewith. None SIGNATURE A signature of the applicant or representative is required in accordance with CFR 1.33, 10.18. Please see CFR 1.4(d) for the signature of the applicant or representative is required in accordance with CFR 1.33, 10.18. Please see CFR 1.4(d) for the signature of the applicant or representative is required in accordance with CFR 1.33, 10.18. Please see CFR 1.4(d) for the signature of the applicant or representative is required in accordance with CFR 1.33, 10.18. Please see CFR 1.4(d) for the signature of the applicant or representative is required in accordance with CFR 1.33, 10.18. Please see CFR 1.4(d) for the signature of the applicant or representative is required in accordance with CFR 1.33, 10.18.		plication not more than three months prior to the filing of the	patent office in a counterpart foreign applic	x from a foreigr
foreign patent office in a counterpart foreign application, and, to the knowledge of the person signing the certif after making reasonable inquiry, no item of information contained in the information disclosure statement was known any individual designated in 37 CFR 1.56(c) more than three months prior to the filling of the information disc statement. See 37 CFR 1.97(e)(2). See attached certification statement. Fee set forth in 37 CFR 1.17 (p) has been submitted herewith. None SIGNATURE A signature of the applicant or representative is required in accordance with CFR 1.33, 10.18. Please see CFR 1.4(d) for the signature of the applicant or representative is required in accordance with CFR 1.33, 10.18. Please see CFR 1.4(d) for the signature of the applicant or representative is required in accordance with CFR 1.33, 10.18. Please see CFR 1.4(d) for the signature of the applicant or representative is required in accordance with CFR 1.33, 10.18. Please see CFR 1.4(d) for the signature of the applicant or representative is required in accordance with CFR 1.33, 10.18.				OR
Fee set forth in 37 CFR 1.17 (p) has been submitted herewith. None SIGNATURE A signature of the applicant or representative is required in accordance with CFR 1.33, 10.18. Please see CFR 1.4(d) f	ication own to	and, to the knowledge of the person signing the certification ontained in the information disclosure statement was known to	office in a counterpart foreign application, ar asonable inquiry, no item of information cont designated in 37 CFR 1.56(c) more than th	foreign patent after making rany individual
None SIGNATURE A signature of the applicant or representative is required in accordance with CFR 1.33, 10.18. Please see CFR 1.4(d) f			ertification statement.	See attached
SIGNATURE A signature of the applicant or representative is required in accordance with CFR 1.33, 10.18. Please see CFR 1.4(d) f		with.	37 CFR 1.17 (p) has been submitted herewith	Fee set forth in
A signature of the applicant or representative is required in accordance with CFR 1.33, 10.18. Please see CFR 1.4(d) f				X None
	or the		pplicant or representative is required in accor	
Signature /Steven G. Parmelee/ Date (YYYY-MM-DD) 2011-01-27		Date (YYYY-MM-DD) 2011-01-27	/Steven G. Parmelee/	Signature
Name/Print Steven G. Parmelee Registration Number 28,790		Registration Number 28,790	Steven G. Parmelee	Name/Print

This collection of information is required by 37 CFR 1.97 and 1.98. The information is required to obtain or retain a benefit by the public which is to file (and by the USPTO to process) an application. Confidentiality is governed by 35 U.S.C. 122 and 37 CFR 1.14. This collection is estimated to take 1 hour to complete, including gathering, preparing and submitting the completed application form to the USPTO. Time will vary depending upon the individual case. Any comments on the amount of time you require to complete this form and/or suggestions for reducing this burden, should be sent to the Chief Information Officer, U.S. Patent and Trademark Office, U.S. Department of Commerce, P.O. Box 1450, Alexandria, VA 22313-1450. DO NOT SEND FEES OR COMPLETED FORMS TO THIS ADDRESS. **SEND TO: Commissioner for Patents, P.O. Box 1450, Alexandria, VA 22313-1450.**

Privacy Act Statement

The Privacy Act of 1974 (P.L. 93-579) requires that you be given certain information in connection with your submission of the attached form related to a patent application or patent. Accordingly, pursuant to the requirements of the Act, please be advised that: (1) the general authority for the collection of this information is 35 U.S.C. 2(b)(2); (2) furnishing of the information solicited is voluntary; and (3) the principal purpose for which the information is used by the U.S. Patent and Trademark Office is to process and/or examine your submission related to a patent application or patent. If you do not furnish the requested information, the U.S. Patent and Trademark Office may not be able to process and/or examine your submission, which may result in termination of proceedings or abandonment of the application or expiration of the patent.

The information provided by you in this form will be subject to the following routine uses:

- 1. The information on this form will be treated confidentially to the extent allowed under the Freedom of Information Act (5 U.S.C. 552) and the Privacy Act (5 U.S.C. 552a). Records from this system of records may be disclosed to the Department of Justice to determine whether the Freedom of Information Act requires disclosure of these record s.
- 2. A record from this system of records may be disclosed, as a routine use, in the course of presenting evidence to a court, magistrate, or administrative tribunal, including disclosures to opposing counsel in the course of settlement negotiations.
- 3. A record in this system of records may be disclosed, as a routine use, to a Member of Congress submitting a request involving an individual, to whom the record pertains, when the individual has requested assistance from the Member with respect to the subject matter of the record.
- 4. A record in this system of records may be disclosed, as a routine use, to a contractor of the Agency having need for the information in order to perform a contract. Recipients of information shall be required to comply with the requirements of the Privacy Act of 1974, as amended, pursuant to 5 U.S.C. 552a(m).
- 5. A record related to an International Application filed under the Patent Cooperation Treaty in this system of records may be disclosed, as a routine use, to the International Bureau of the World Intellectual Property Organization, pursuant to the Patent Cooperation Treaty.
- 6. A record in this system of records may be disclosed, as a routine use, to another federal agency for purposes of National Security review (35 U.S.C. 181) and for review pursuant to the Atomic Energy Act (42 U.S.C. 218(c)).
- 7. A record from this system of records may be disclosed, as a routine use, to the Administrator, General Services, or his/her designee, during an inspection of records conducted by GSA as part of that agency's responsibility to recommend improvements in records management practices and programs, under authority of 44 U.S.C. 2904 and 2906. Such disclosure shall be made in accordance with the GSA regulations governing inspection of records for this purpose, and any other relevant (i.e., GSA or Commerce) directive. Such disclosure shall not be used to make determinations about individuals.
- 8. A record from this system of records may be disclosed, as a routine use, to the public after either publication of the application pursuant to 35 U.S.C. 122(b) or issuance of a patent pursuant to 35 U.S.C. 151. Further, a record may be disclosed, subject to the limitations of 37 CFR 1.14, as a routine use, to the public if the record was filed in an application which became abandoned or in which the proceedings were terminated and which application is referenced by either a published application, an application open to public inspections or an issued patent.
- 9. A record from this system of records may be disclosed, as a routine use, to a Federal, State, or local law enforcement agency, if the USPTO becomes aware of a violation or potential violation of law or regulation.

EFS Web 2.1.17



Europäisches Patentamt

European Patent Office

Office européen des brevets



(11) **EP 1 367 740 A1**

(12)

EUROPEAN PATENT APPLICATION

(43) Date of publication: 03.12.2003 Bulletin 2003/49

(51) int Cl.7: **H04B** 7/005

(21) Application number: 03019004.5

(22) Date of filing: 22.03.2000

(84) Designated Contracting States:

AT BE CH CY DE DK ES FI FR GB GR IE IT LI LU

MC NL PT SE

(30) Priority: 22.03.1999 US 125417 P 28.05.1999 US 136556 P 28.05.1999 US 136557 P

(62) Document number(s) of the earlier application(s) in accordance with Art. 76 EPC: 00916600.0 / 1 163 735

(71) Applicant: INTERDIGITAL TECHNOLOGY CORPORATION
Wilmington, DE 19801 (US)

(72) Inventors:

 Zeira, Ariela Trumball, CT 06611 (US)

Dick, Steven G.
 Nesconset, NY 11767 (US)

Shin, Sung-Hyuk
 Fort Lee, NJ 07024 (US)

(74) Representative: Henningsson, Gunnar AWAPATENT AB, Box 45086 104 30 Stockholm (SE)

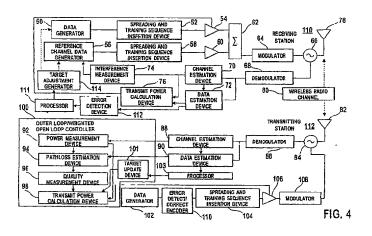
Remarks:

This application was filed on 21 - 08 - 2003 as a divisional application to the application mentioned under INID code 62.

(54) Outer loop/weighted open loop power control in a time division duplex communication system

(57) Outer loop/weighted open loop power control controls transmission power levels in a spread spectrum time division duplex communication station. A first communication station (110) transmits a communication to a second communication station including target adjustment information generated at the first station on the basis of measured error rates of communications from the second station to the first station. The second station receives the communication and measures its received

power level. Bases on in part the received communication's power level and the communication's transmission power level, a path loss estimate is determined. A quality of the path loss estimate is also determined. The transmission power level for a communication from the second station to the first stations is based on in part weighting the path loss estimate in response to the estimate's quality and based on the receive target adjusted by the target adjustment information transmitted from the first station.



EP 1 367 740 A1

Description

10

15

20

25

30

35

40

55

BACKGROUND

[0001] This invention generally relates to spread spectrum time division duplex (TDD) communication systems. More particularly; the present invention relates to a system and method for controlling transmission power within TDD communication systems.

[0002] Figure 1 depicts a wireless spread spectrum time division duplex (TDD) communication system. The system has a plurality of base stations 30₁-30₇. Each base station 30₁ communicates with user equipment (UEs) 32₁-32₃ in its operating area. Communications transmitted from a base station 30₁ to a UE 32₁ are referred to as downlink communications and communications transmitted from a UE 32₁ to a base station 30₁ are referred to as uplink communications. [0003] In addition to communicating over different frequency spectrums, spread spectrum TDD systems carry multiple communications over the same spectrum. The multiple signals are distinguished by their respective chip code sequences (codes). Also, to more efficiently use the spread spectrum, TDD systems as illustrated in Figure 2 use repeating frames 34 divided into a number of time slots 36₁-36_n, such as sixteen time slots. In such systems, a communication is sent in selected time slots 36₁-36_n using selected codes. Accordingly, one frame 34 is capable of carrying multiple communications distinguished by both time slot and code. The combination of a single code in a single time slot is referred to as a resource unit. Based on the bandwidth required to support a communication, one or multiple resource units are assigned to that communication.

[0004] Most TDD systems adaptively control transmission power levels. In a TDD system, many communications may share the same time slot and spectrum. When a UE 32₁ or base station 30₁ is receiving a specific communication, all the other communications using the same time slot and spectrum cause interference to the specific communication. Increasing the transmission power level of one communication degrades the signal quality of all other communications within that time slot and spectrum. However, reducing the transmission power level too far results in undesirable signal to noise ratios (SNRs) and bit error rates (BERs) at the receivers. To maintain both the signal quality of communications and low transmission power levels, transmission power control is used.

[0005] One approach using transmission power control in a code division multiple access (CDMA) communication system is described in U.S. Patent No. 5,056,109 (Gilhousen et al.). A transmitter sends a communication to a particular receiver. Upon reception, the received signal power is measured. The received signal power is compared to a desired received signal power. Based on the comparison, a control bit is sent to the transmitter either increasing or decreasing transmission power by a fixed amount. Since the receiver sends a control signal to the transmitter to control the transmitter's power level, such power control techniques are commonly referred to as closed loop.

[0006] Under certain conditions, the performance of closed loop systems degrades. For instance, if communications sent between a UE and a base station are in a highly dynamic environment, such as due to the UE moving, such systems may not be able to adapt fast enough to compensate for the changes. The update rate of closed loop power control in TDD is typically 100 cycles per second which is not sufficient for fast fading channels. Accordingly, there is a need for alternate approaches to maintain signal quality and low transmission power levels.

SUMMARY

[0007] Outer loop/weighted open loop power control controls transmission power levels in a spread spectrum time division duplex communication system. At a first communication station, errors are measured in a received communication from a second communication station. Based on in part the measured errors, an adjustment in a target level is determined. The first station transmits a communication and the target adjustment to the second station. The second station measures the first station's communication's received power level. Based on in part the received power level, a path loss is determined. The target level is adjusted in response to receiving the target adjustment. The quality of the path loss is determined with respect to a subsequent communication to be transmitted from the second station. The second station's transmission power level for the subsequent communication is adjusted based on in part the determined path loss, the determined quality and the adjusted target level.

BRIEF DESCRIPTION OF THE DRAWINGS

[8000]

Figure 1 illustrates a prior art TDD system.

Figure 2 illustrates time slots in repeating frames of a TDD system.

Figure 3 is a flow chart of outer loop/weighted open loop power control.

Figure 4 is a diagram of components of two communication stations using outer loop/weighted open loop power

EP 1 367 740 A1

control

5

10

15

20

25

30

35

40

45

50

55

Figure 5 is a graph of the performance of outer loop/weighted open loop, weighted open loop and closed loop power control systems.

Figure 6 is a graph of the three systems performance in terms of Block Error Rate (BLER).

DETAILED DESCRIPTION OF THE PREFERRED EMBODIMENTS

[0009] The preferred embodiments will be described with reference to the drawing figures where like numerals represent like elements throughout. Outer loop/weighted open loop power control will be explained using the flow chart of **Figure 3** and the components of two simplified communication stations **110,112** as shown in **Figure 4**. For the following discussion, the communication station having its transmitter's power controlled is referred to as the transmitting station **112** and the communication station receiving power controlled communications is referred to as the receiving station **110**. Since outer loop/weighted open loop power control may be used for uplink, downlink or both types of communications, the transmitter having its power controlled may be associated with the base station **30**₁, UE **32**₁ or both. Accordingly, if both uplink and downlink power control are used, the receiving and transmitting station's components are associated with both the base station **30**₁ and UE **32**₁.

[0010] The receiving station 110 receives various radio frequency signals including communications from the transmitting station 112 using an antenna 78, or alternately, an antenna array, step 38. The received signals are passed thorough an isolator 66 to a demodulator 68 to produce a baseband signal. The baseband signal is processed, such as by a channel estimation device 70 and a data estimation device 72, in the time slots and with the appropriate codes assigned to the transmitting station's communication. The channel estimation device 70 commonly uses the training sequence component in the baseband signal to provide channel information, such as channel impulse responses. The channel information is used by the data estimation device 72, the interference measurement device 74, and the transmit power calculation device 76. The data estimation device 72 recovers data from the channel by estimating soft symbols using the channel information.

[0011] Prior to transmission of the communication from the transmitting station 112, the data signal of the communication is error encoded using an error detection/correction encoder 110. The error encoding scheme is typically a circular redundancy code (CRC) followed by a forward error correction encoding, although other types of error encoding schemes may be used.

[0012] Using the soft symbols produced by the data estimation device 72, an error detection device 112 detects errors in the soft symbols. A processor 111 analyzes the detected error and determines an error rate for the received communication, step 39. Based on the error rate, the processor 111 determines the amount, if any, a target level, such as a target signal to interference ration (SIR_{TARGET}),needs to be changed at the transmitting station 112, step 40. Based on the determined amount, a target adjustment signal is generated by the target adjustment generator 114. The target adjustment is subsequently sent to the transmitting station, step 41. The target adjustment is signaled to the transmitting station 112, such as using a dedicated or a reference channel as shown in Figure 4, step 41.

[0013] One technique to determine the amount of adjustment in the target level uses an upper and lower threshold. If the determined error rate exceeds an upper threshold, the target level is set at an unacceptably low level and needs to be increased. A target level adjustment signal is sent indicating an increase in the target level. If the determined error rate is below a second threshold, the target level is set at an unnecessarily high level and the target level can be decreased. By reducing the target level, the transmitting station's power level is decreased reducing interference to other communications using the same time slot and spectrum. To improve performance, as soon as the error rate exceeds the upper limit, a target adjustment is sent. As a result, high error rates are improved quickly and lower error rates are adjusted slowly, such as once per 10 seconds. If the error rate is between the thresholds, a target adjustment is not sent maintaining the same target level.

[0014] Applying the above technique to a system using CRC and FEC encoding follows. Each CRC block is checked for an error. Each time a frame is determined to have an error, a counter is incremented. As soon as the counter exceeds an upper threshold, such as 1.5 to 2 times the desired block error rate (BLER), a target adjustment is sent increasing the target level. To adjust the SIR_{TARGET} at the transmitting station 112, the increase in the SIR_{TARGET} is sent (SIR_{INC}), which is typically in a range of 0.25 dB to 4 dB. If the number of CRC frames encountered exceeds a predetermined limit, such as 1000 blocks, the value of the counter is compared to a lower threshold, such as 0.2 to 0.6 times the desired BLER. If the number of counted block errors is below the lower threshold, a target adjustment signal is sent decreasing the target level, SIR_{DEC}. A typical range of SIR_{DEC} is 0.25 to 4 dB. The value of SIR_{DEC} may be based on SIR_{INC} and a target block error rate, BLER_{TARGET}. The BLER_{TARGET} based on the type of service. A typical range for the BLER_{TARGET} is 0.1% to 10%. **Equation 1** illustrates one such approach for determining SIR_{DEC}.

[0015] If the count is between the thresholds for the predetermined block limit, a target adjustment signal is not sent. [0016] Alternately, a single threshold may be used. If the error rate exceeds the threshold, the target level is increased. If the error rate is below the threshold, the target is decreased. Additionally, the target level adjustment signal may have several adjustment levels, such as from 0 dB to ± 4 dB in 0.25 dB increments based on the difference between the determined error rate and the desired error rate.

[0017] The interference measurement device **74** of the receiving station **110** determines the interference level in dB, I_{RS}, within the channel, based on either the channel information, or the soft symbols generated by the data estimation device **72**, or both. Using the soft symbols and channel information, the transmit power calculation device **76** controls the receiving station's transmission power level by controlling the gain of an amplifier **54**.

10

15

20

25

30

35

40

45

[0018] For use in estimating the pathloss between the receiving and transmitting stations 110,112 and sending data, the receiving station 110 sends a communication to the transmitting station 112, step 41. The communication may be sent on any one of the various channels. Typically, in a TDD system, the channels used for estimating pathloss are referred to as reference channels, although other channels may be used. If the receiving station 110 is a base station 30_1 , the communication is preferably sent over a downlink common channel or a common control physical channel (CCPCH). Data to be communicated to the transmitting station 112 over the reference channel is referred to as reference channel data. The reference data may include, as shown, the interference level, I_{RS} , multiplexed with other reference data, such as the transmission power level, I_{RS} . The interference level, I_{RS} , and reference channel power level, I_{RS} , may be sent in other channels, such as a signaling channel.

[0019] The reference channel data is generated by a reference channel data generator 56. The reference data is assigned one or multiple resource units based on the communication's bandwidth requirements. A spreading and training sequence insertion device 58 spreads the reference channel data and makes the spread reference data time-multiplexed with a training sequence in the appropriate time slots and codes of the assigned resource units. The resulting sequence is referred to as a communication burst. The communication burst is subsequently amplified by an amplifier 60. The amplified communication burst may be summed by a sum device 62 with any other communication burst created through devices, such as a data generator 50, spreading and training sequence insertion device 52 and amplifier 54.

[0020] The summed communication bursts are modulated by a modulator 64. The modulated signal is passed thorough an isolator 66 and radiated by an antenna 78 as shown or, alternately, through an antenna array. The radiated signal is passed through a wireless radio channel 80 to an antenna 82 of the transmitting station 112. The type of modulation used for the transmitted communication can be any of those known to those skilled in the art, such as direct phase shift keying (DPSK) or quadrature phase shift keying (QPSK).

[0021] The antenna 82 or, alternately, antenna array of the transmitting station 112 receives various radio frequency signals including the target adjustments. The received signals are passed through an isolator 84 to a demodulator 86 to produce a baseband signal. The baseband signal is processed, such as by a channel estimation device 88 and a data estimation device 90, in the time slots and with the appropriate codes assigned to the communication burst of the receiving station 110. The channel estimation device 88 commonly uses the training sequence component in the baseband signal to provide channel information, such as channel impulse responses. The channel information is used by the data estimation device 90 and a power measurement device 92.

[0022] The power level of the processed communication corresponding to the reference channel, R_{TS}, is measured by the power measurement device 92 and sent to a pathloss estimation device 94, step 42. Both the channel estimation device 88 and the data estimation device 90 are capable of separating the reference channel from all other channels. If an automatic gain control device or amplifier is used for processing the received signals, the measured power level is adjusted to correct for the gain of these devices at either the power measurement device 92 or pathloss estimation device 94. The power measurement device is a component of an outer loop/weighted open loop controller 100. As shown in Figure 4, the outer loop/weighted open loop controller 100 comprises the power measurement device 92, pathloss estimation device 94, quality measurement device 94, target update device 101, and transmit power calculation device 98.

[0023] To determine the path loss, L, the transmitting station 112 also requires the communication's transmitted power level, T_{RS} . The communication's transmitted power level, T_{RS} , may be sent along with the communication's data or in a signaling channel. If the power level, T_{RS} , is sent along with the communication's data, the data estimation device 90 interprets the power level and sends the interpreted power level to the pathloss estimation device 94. If the receiving station 110 is a base station 30₁, preferably the transmitted power level, T_{RS} , is sent via the broadcast channel (BCH) from the base station 30₁. By subtracting the received communication's power level, T_{RS} , from the sent communication's transmitted power level, T_{RS} , the pathloss estimation device 94 estimates the path loss, L, between the

EP 1 367 740 A1

two stations 110,112, step 43. Additionally, a long term average of the pathloss, L_0 , is updated, step 44. The long term average of the pathloss, L_0 , is an average of the pathloss estimates. In certain situations, instead of transmitting the transmitted power level, T_{RS} , the receiving station 110 may transmit a reference for the transmitted power level. In that case, the pathloss estimation device 94 provides reference levels for the pathloss, L.

[0024] Since TDD systems transmit downlink and uplink communications in the same frequency spectrum, the conditions these communications experience are similar. This phenomenon is referred to as reciprocity. Due to reciprocity, the path loss experienced for the downlink will also be experienced for the uplink and vice versa. By adding the estimated path loss to a target level, a transmission power level for a communication from the transmitting station 112 to the receiving station 110 is determined.

[0025] If a time delay exists between the estimated path loss and the transmitted communication, the path loss experienced by the transmitted communication may differ from the calculated loss. In TDD where communications are sent in differing time slots 36₁-36_n, the time slot delay between received and transmitted communications may degrade the performance of an open loop power control system. To overcome these drawbacks, weighted open loop power control determines the quality of the estimated path loss using a quality measurement device 96, step 45, and weights the estimated path loss accordingly, L, and long term average of the pathloss, L_n.

[0026] To enhance performance further in outer loop/weighted open loop, a target level is adjusted. A processor 103 converts the soft symbols produced by the data estimation device 90 to bits and extracts the target adjustment information, such as a SIR_{TARGET} adjustment. A target update device 101 adjusts the target level using the target adjustments, step 46. The target level may be a SIR_{TARGET} or a target received power level at the receiving station 110.

[0027] The transmit power calculation device 98 combines the adjusted target level with the weighted path loss estimate, L, and long term average of the pathloss estimate, L_0 , to determine the transmission power level of the transmitting station, step 47.

[0028] Data to be transmitted in a communication from the transmitting station 112 is produced by data generator 102. The data is error detection/correction encoded by error detection/correction encoder 110. The error encoded data is spread and time-multiplexed with a training sequence by the training sequence insertion device 104 in the appropriate time slots and codes of the assigned resource units producing a communication burst. The spread signal is amplified by an amplifier 106 and modulated by modulator 108 to radio frequency. The gain of the amplifier is controlled by the transmit power calculation device 98 to achieve the determined transmission power level. The power controlled communication burst is passed through the isolator 84 and radiated by the antenna 82.

[0029] The following is one outer loop/weighted open loop power control algorithm. The transmitting stations's transmission power level in decibels, P_{TS}, is determined using **Equation 2**.

$$P_{TS} = SIR_{TARGET} + I_{RS} + \alpha(L-L_0) + L_0 + CONSTANT VALUE$$

[0030] The SIR_{TARGET} has an adjusted value based on the received target adjustment signals. For the downlink, the initial value of SIR_{TARGET} is known at the transmitting station 112. For uplink power control, SIR_{TARGET} is signaled from the receiving station 110 to the transmitting station 112. Additionally, a maximum and minimum value for an adjusted SIR_{TARGET} may also be signaled. The adjusted SIR_{TARGET} is limited to the maximum and minimum values. I_{RS} is the measure of the interference power level at the receiving station 110.

[0031] L is the path loss estimate in decibels, T_{RS} - R_{TS}, for the most recent time slot 36₁-36_n that the path loss was estimated. L₀,the long term average of the path loss in decibels, is the running average of the pathloss estimate, L. The CONSTANT VALUE is a correction term. The CONSTANT VALUE corrects for differences in the uplink and downlink channels, such as to compensate for differences in uplink and downlink gain. Additionally, the CONSTANT VALUE may provide correction if the transmit power reference level of the receiving station is transmitted, instead of the actual transmit power, T_{RS}. If the receiving station 110 is a base station, the CONSTANT VALUE is preferably sent via a Layer 3 message.

[0032] The weighting value, α , is a measure of the quality of the estimated path loss and is, preferably, based on the number of time slots 36_1 - 36_n between the time slot, n, of the last path loss estimate and the first time slot of the communication transmitted by the transmitting station 112. The value of α is between zero and one. Generally, if the time difference between the time slots is small, the recent path loss estimate will be fairly accurate and α is set at a value close to one. By contrast, if the time difference is large, the path loss estimate may not be accurate and the long term average path loss measurement is most likely a better estimate for the path loss. Accordingly, α is set at a value closer to one.

[0033] Equations 3 and 4 are equations for determining α .

10

15

20

25

30

35

40

45

50

EP 1 367 740 A1

 $\alpha = 1 - (D - 1)/(D_{max}-1)$

Equation 3

 $\alpha = \max \{ 1-(D-1)/(D_{\text{max-allowed}} -1), 0 \}$

Equation 4

The value, D, is the number of time slots 36₁-36_n between the time slot of the last path loss estimate and the first time slot of the transmitted communication which will be referred to as the time slot delay. If the delay is one time slot, α is one. D_{max}is the maximum possible delay. A typical value for a frame having fifteen time slots is seven. If the delay is D_{max} , α is zero $D_{max-allowed}$ is the maximum allowed time slot delay for using open loop power control. If the delay exceeds $D_{\text{max-allowed}}$, open loop power control is effectively turned off by setting $\alpha = 0$. Using the transmit power level, P_{TS}, determined by a transmit power calculation device **98** the transmit power of the transmitted communication is set. [0034] Figures 5 and 6 compare the performance of the weighted outer loop/open loop, open loop and closed loop systems. The simulations in Figures 5 and 6 were performed for a slightly different version of the outer loop/weighted open loop algorithm. In this version, the target SIR is updated every block. A SIRTARGET is increased if a block error was detected and decreased if no block error was detected. The outer loop/weighted open loop system used Equation Equation 3 was used to calculate α. The simulations compared the performance of the systems controlling a UE's 32, transmission power level. For the simulations, 16 CRC bits were padded every block. In the simulation, each block was 4 frames, A block error was declared when at least two raw bit errors occur over a block. The uplink communication channel is assigned one time slot per frame. The target for the block error rate is 10%. The SIR TARGET is updated every 4 frames. The simulations address the performance of these systems for a UE 32, traveling at 30 kilometers per hour. The simulated base station used two antenna diversity for reception with each antenna having a three finger RAKE receiver. The simulation approximated a realistic channel and SIR estimation based on a midamble sequence of burst type 1 field in the presence of additive white Gaussian noise (AWGN). The simulation used an International Telecommunication Union (ITU) Pedestrian B type channel and QPSK modulation. Interference levels were assumed to have no uncertainty. Channel coding schemes were not considered. Lo was set at 0 db.

[0035] Graph 120 of Figure 5 shows the performance as expected in terms of the required E_S/N_Ofor a BLER of 10⁻¹as a function of time delay between the uplink time slot and the most recent downlink time slot. The delay is expressed by the number of time slots. E_S is the energy of the complex symbol. Figure 5 demonstrates that, when gain/interference uncertainties are ignored, the performance of the combined system is almost identical to that of weighted open loop system. The combined system outperforms the closed loop system for all delays.

[0036] In the presence of gain and interference uncertainties, the transmitted power level of the open loop system is either too high or too low of the nominal value. In graph 122 of Figure 6, a gain uncertainty of -2 dB was used. Figure 6 shows the BLER as a function of the delay. The initial reference SIR_{TARGET} for each system was set to its corresponding nominal value obtained from Figure 5, in order to achieve a BLER of 10⁻¹. Figure 6 shows that, in the presence of gain uncertainty, both the combined and closed loop systems achieve the desired BLER. The performance of the weighted open loop system severely degrades.

Claims

5

10

15

20

25

30

35

40

45

50

55

1. A spread spectrum time division duplex user equipment communicating using frames with time slots for communication, comprising:

means (82, 88, 92) for receiving, in a first time slot, a first communication having a transmit power level and measuring a power level of said communication;

means (94) for determining a path loss estimate based in part on said measured power level and said received power level; the user equipment

characterized by:

means (96, 98 106) for setting a transmission power level for transmission of a second communication in a second time slot based in part on the path loss estimate weighted by a first factor and a long term path loss estimate weighted by a second factor, said first and second factors being a function of a time separation of the first and second time slots; and

means (108, 82) for transmitting the second communication in the second time slot at the set transmission power level.

EP 1 367 740 A1

2. The user equipment of claim 1 further characterized by comprising:

means (98) for determining the long term path loss estimate based at least in part upon an average of path loss estimates of communications received by the user equipment.

3. The user equipment of claim 2 further characterized by comprising:

means (96) for determining a quality, α , of the path loss estimate which is based in part on a number of slots, D, between the first and second time slot; and

wherein the first factor is α and teh second factor is 1- α .

4. The user equipment of claim 3 further **characterized by** a maximum time slot delay is D_{max} and α is determined by:

$$\alpha$$
= 1 - (D - 1)/(D_{max}-1).

5. The user equipment of claim 3 further **characterized by** maximum allowed time slot delay is $D_{\text{max-allowed}}$ and the determined quality, α , is determined by:

$$\alpha = \max \{1-(D-1)/(D_{\text{max-allowed}}-1), 0\}.$$

6. A spread spectrum time division duplex user equipment using frames with time slots for communication, comprising:

an antenna (82) for receiving a first communication in a first time slot and transmitting an amplified second communication in a second time slot;

a channel estimation device (88) having an input receiving said first communication for producing channel information;

a data estimation device (90) responsive to said first communication and said channel information for producing interpreted data;

a power measurement device (92) responsive to said channel information for determining a received power level of the first communication:

a path loss estimation device (94) responsive to said measured power level for producing a path loss estimate of the first communication; the user equipment

characterized by comprising:

5

10

15

20

30

35

40

45

55

a quality measurement device (96) for producing a quality measurement based at least in part upon a time separation of the first time slot and a second time slot;

a transmit power calculation device (98) responsive to said path loss estimate and said quality measurement for producing a power control signal based at least in part upon said path loss estimate weighted by a first factor and a long term path loss estimate weighted by a second factor, wherein the first and second factors are based in part on the quality measurement; and

an amplifier (106) receiving the power control signal and a second communication to be transmitted in the second time slot for amplifying the second communication responsive to the power control signal to produce the amplified second communication for transmission by the antenna.

50 7. The user equipment of claim 6 further comprising:

a data generator (102) for producing communication data;

a spreading and training sequence insertion device (104) having an input receiving the communication data for producing the second communication in the second time slot; and

a modulator (108) having an input receiving the amplified second communication for modulating the amplified second communication to radio frequency prior to transmission.

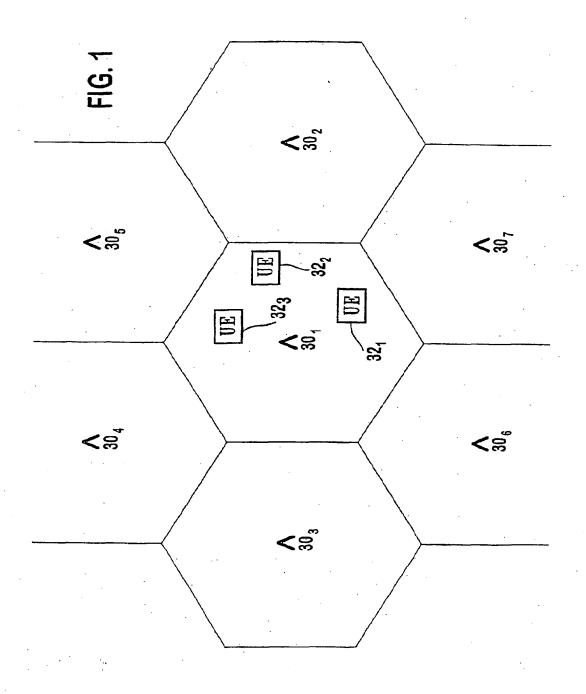
8. The user equipment of claim 6 further comprising:

EP 1 367 740 A1

a demodulator (86) having an input receiving the received first communication for producing a baseband signal; and

wherein the channel estimation device (88) and the data estimation device (90) each have an input receiving the baseband signal.

9. The user equipment of claim 6 further **characterized by** the quality measurement is in the range of zero to one and the first factor is the quality measurement and the second factor is one minus the quality measurement.



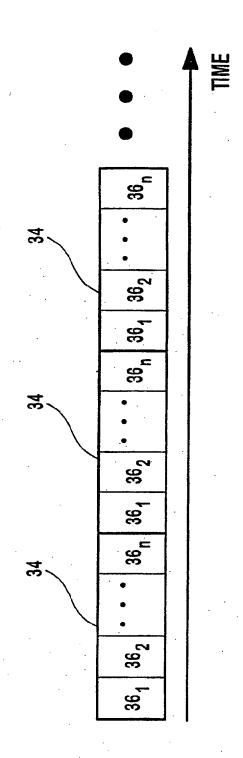
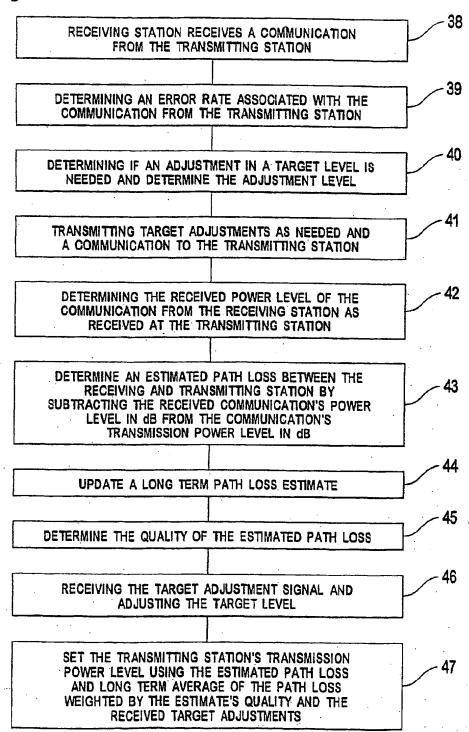
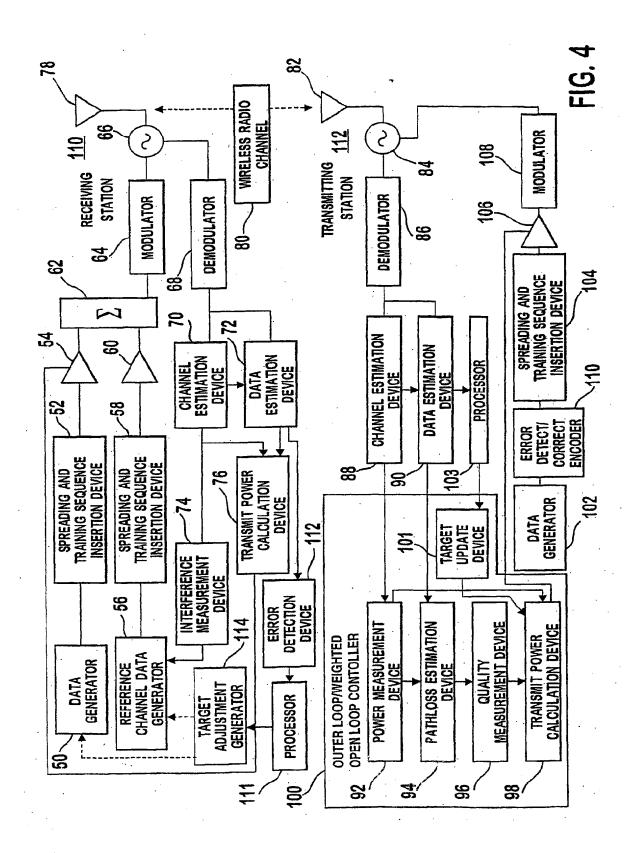


FIG. 2

FIG. 3







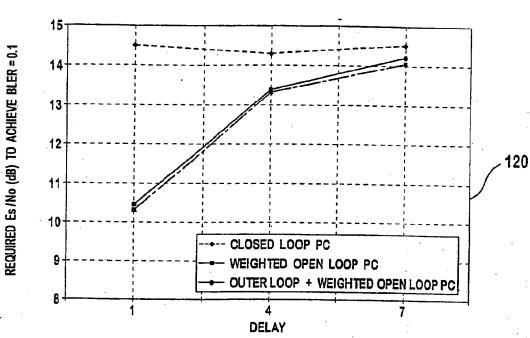
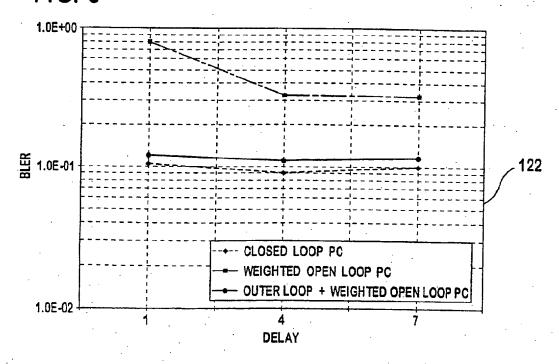


FIG. 6





EUROPEAN SEARCH REPORT

Application Number

EP 03 01 9004

	DOCUMENTS CONSID	ERED TO BE RELEVANT		
ategory	Citation of document with in of relevant passage	dication, where appropriate, ges	re appropriate, Relevant to claim	
\	27 December 1991 (1 * abstract: figures	CSSON TELEFON AB L M) 991-12-27) 4,5 * - column 8, line 15 *	1-9	H04B7/005
	WO 98 45962 A (ERIC 15 October 1998 (19 * abstract; figures * page 8, line 19 - * page 12, line 14 * page 14, line 15 * page 17, line 13	98-10-15) 5,6,8 * page 10, line 9 * page 13, line 10 * page 15, line 12 *	1-9	
	MOBILE PHONES LTD (24 December 1997 (1 * abstract; figure * page 4, line 21 - * page 6, line 13 - * page 7. line 18 -	1 * page 5, line 11 *	1-9	TECHNICAL FIELDS SEARCHED (Inl.Cl.7)
	EP 0 682 419 A (NIP TELEPHONE) 15 Novem * abstract; figures * column 8, line 13	ber 1995 (1995-11-15) 4,6,7 *	1-9	H04B
4	US 5 542 111 A (IVA 30 July 1996 (1996- * abstract; figures * column 2, line 20 * column 2, line 58 * column 3, line 24	07-30) 1,2 *	1-9	
	The present search report has t	peen drawn up for all claims		
	Place of search	Date of completion of the search	•	Examinor
	THE HAGUE	8 October 2003	Sic	eben, S
X:par Y:par doc A:ted O:not	ATEGORY OF CITED DOCUMENTS ticularly relevant if taken alone ticularly relevant if combined with anot ument of the same category hnological background n-written disclosure streediate document	L : document cited for	ument, but puble the application or other reasons	ished on, or

ANNEX TO THE EUROPEAN SEARCH REPORT ON EUROPEAN PATENT APPLICATION NO.

EP 03 01 9004

This annex lists the patent family members relating to the patent documents cited in the above-mentioned European search report. The members are as contained in the European Patent Office EDP file on The European Patent Office is in no way liable for these particulars which are merely given for the purpose of information.

08-10-2003

Patent docume cited in search re		Publication date		Patent family member(s)	Publication date
EP 0462952	A	27-12-1991	SET AUU ARA AUR CON DE ESK PP KNZE SUS	467332 B 121242 T 635429 B2 7917391 A 9102499 A 2045211 A1 1057557 A ,B 69108793 D1 69108793 T2 462952 T3 0462952 A1 2073728 T3 108795 A 3101633 B2 4233334 A 9606142 B1 238269 A 9002228 A 5241690 A	29-06-199; 15-04-199; 18-03-199; 02-01-199; 21-01-199; 22-12-199; 01-01-199; 24-08-199; 24-08-199; 27-12-199; 16-08-199; 23-10-2006; 21-08-199; 26-10-199; 22-12-199; 31-08-199;
W0 9845962	A	15-10- 199 8	AU AU BR CN DE EP WO	741626 B2 6870598 A 9808118 A 1115798 B 69811483 D1 0972359 A1 9845962 A1	06-12-2001 30-10-1998 08-03-2006 23-07-2003 27-03-2003 19-01-2006 15-10-1998
WO 9749197	A	24-12-1997	FI AU AU CN DE ES WO FR GB IT JP NL SE US	962510 A 732973 B2 2492497 A 3177397 A 1171663 A ,B 19725438 A1 2134143 A1 9749197 A1 2750000 A1 2314485 A ,B M1971416 A1 10065612 A 1006289 C2 1006289 A1 9702311 A 5995496 A	18-12-1997 03-05-2001 08-01-1998 07-01-1998 28-01-1998 18-12-1997 16-09-1999 24-12-1997 19-12-1997 24-12-1997 16-12-1998 06-03-1998 07-05-2002 19-12-1997 18-12-1997
EP 0682419	Α	15-11-1995	JP	2974274 B2	10-11-1999

ANNEX TO THE EUROPEAN SEARCH REPORT ON EUROPEAN PATENT APPLICATION NO.

EP 03 01 9004

This annex lists the patent family members relating to the patent documents cited in the above-mentioned European search report. The members are as contained in the European Patent Office EDP file on The European Patent Office is in no way liable for these particulars which are merely given for the purpose of information.

08-10-2003

cited in se	ocument arch report	Publication date		Patent family member(s)	Publication date
EP 068241	.9 A		JP CA CN DE EP KR US	8032514 A 2149096 A1 1126929 A ,B 69531379 D1 0682419 A2 233981 B1 5590409 A	02-02-1996 13-11-1995 17-07-1996 04-09-2003 15-11-1995 15-12-1999
US 554211	1 A	30-07-1996	DE EP FI NO	59408295 D1 0616435 A1 941296 A 940998 A	01-07-1999 21-09-1994 20-09-1994 20-09-1994
		ee Official Journal of the E			

(19) World Intellectual Property Organization

International Bureau





(43) International Publication Date 8 November 2001 (08.11,2001)

PCT

(10) International Publication Number WO 01/84740 A 2

(51) International Patent Classification7:

- (21) International Application Number: PCT/US01/13720
- (22) International Filing Date: 30 April 2001 (30.04.2001)
- (25) Filing Language:

English

H04B 7/00

(26) Publication Language:

English

(30) Priority Data:

60/200,756

1 May 2000 (01.05.2000) U

- (71) Applicant: INTERDIGITAL TECHNOLOGY COR-PORATION [US/US]; Suite 527, 300 Delaware Avenue, Wilmington, DE 19801 (US).
- (72) Inventors: ZEIRA, Eldad; 239 West Neck Road, Huntington, NY 11743 (US). TERRY, Stephen, E.; 15 Summit Avenue, North Port, NY 11768 (US). ZEIRA, Ariela; 239 West Neck Road, Huntington, NY 11743 (US).
- (74) Agents: VOLPE, Anthony, S. et al.; Volpe and Koenig, P.C., Suite 400, One Penn Center, 1617 John F. Kennedy Boulevard, Philadelphia, PA 19103 (US).

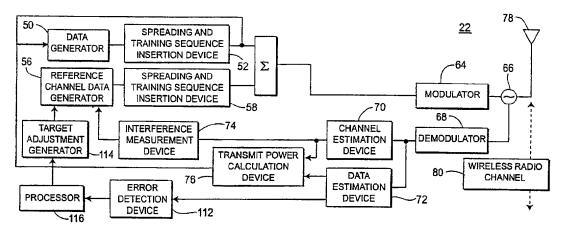
- (81) Designated States (national): AE, AG, AL, AM, AT, AU, AZ, BA, BB, BG, BR, BY, BZ, CA, CH, CN, CO, CR, CU, CZ, DE, DK, DM, DZ, EE, ES, FI, GB, GD, GE, GH, GM, HR, HU, ID, IL, IN, IS, JP, KE, KG, KP, KR, KZ, LC, LK, LR, LS, LT, LU, LV, MA, MD, MG, MK, MN, MW, MX, MZ, NO, NZ, PL, PT, RO, RU, SD, SE, SG, SI, SK, SL, TJ, TM, TR, TT, TZ, UA, UG, UZ, VN, YU, ZA, ZW.
- (84) Designated States (regional): ARIPO patent (GH, GM, KE, LS, MW, MZ, SD, SL, SZ, TZ, UG, ZW), Eurasian patent (AM, AZ, BY, KG, KZ, MD, RU, TJ, TM), European patent (AT, BE, CH, CY, DE, DK, ES, FI, FR, GB, GR, IE, IT, LU, MC, NL, PT, SE, TR), OAPI patent (BF, BJ, CF, CG, CI, CM, GA, GN, GW, ML, MR, NE, SN, TD, TG).

Published:

 without international search report and to be republished upon receipt of that report

For two-letter codes and other abbreviations, refer to the "Guidance Notes on Codes and Abbreviations" appearing at the beginning of each regular issue of the PCT Gazette.

(54) Title: DOWNLINK POWER CONTROL FOR MULTIPLE DOWNLINK TIME SLOTS IN TDD COMMUNICATION SYSTEMS



(57) Abstract: The present invention is a method and system for controlling downlink transmission power levels in a spread spectrum time division communications system having frames with time slots for communication, which receives at a user equipment (UE) a downlink communication from a base station and determines an error rate of the received communication. The UE then produces power level adjustments for each of the time slots based in part on the error rate and transmits an uplink communication to the base station which includes the power level. In response to the power level adjustments and(or) other information, transmission power level is set for each time slot in the downlink communication.

01/84740 A2

[0001] DOWNLINK POWER CONTROL FOR MULTIPLE DOWNLINK TIME SLOTS IN TDD COMMUNICATION SYSTEMS

[0002]

[0003] This invention generally relates to spread spectrum time division duplex (TDD) communication systems. More particularly, the present invention relates to a system and method for controlling downlink transmission power within TDD communication systems.

BACKGROUND

[0004] Spread spectrum TDD systems carry multiple communications over the same spectrum. The multiple signals are distinguished by their respective chip code sequences (codes). Referring to Figure 1, TDD systems use repeating frames 34 divided into a number of time slots 37_1 - 37_n , such as fifteen time slots. In such systems, a communication is sent in a selected time slot out of the plurality of time slots 37_1 - 37_n using selected codes. Accordingly, one frame 34 is capable of carrying multiple communications distinguished by both time slot and code. The combination of a single code in a single time slot is referred to as a physical channel. Based on the bandwidth required to support a communication, one or multiple physical channels are assigned to that communication.

[0005] Most TDD systems adaptively control transmission power levels. In a TDD system, many communications may share the same time slot and spectrum. While user equipment (UE) 22 is receiving a downlink transmission from a base station, all the other communications using the same time slot and spectrum cause

interference to the specific communication. Increasing the transmission power level of one communication degrades the signal quality of all other communications within that time slot and spectrum. However, reducing the transmission power level too far results in undesirable signal to noise ratios (SNRs) and bit error rates (BERs) at the receivers. To maintain both the signal quality of communications and low transmission power levels, transmission power control is used.

[0006] The standard approach to TDD downlink power control is a combination of inner and outer loop control. In this standard solution, the UE transmits physical layer transmit power control (TPC) commands to adjust the base station transmission power. A base station sends a transmission to a particular UE. Upon receipt, the UE measures the signal interference ratio (SIR) in all time slots and compares this measured value to a SIR_{TARGET}. This SIR_{TARGET} is generated from the Block Error Rate (BLER) signaled from the base station.

As a result of the comparison of the measured SIR value with the SIR_{TARGET}, the UE transmits a TPC command to the base station. The standard approach provides for a TPC command per coded composite transport channel (CCTrCH). The CCTrCH is a physical channel which comprises the combined units of data for transmission over the radio interface to and from the UE or base station. This TPC command indicates to the base station to adjust the transmission power level of the downlink communication. The base station, which is set at an initial transmission power level, receives the TPC command and adjusts the transmit power level in all time slots associated with the CCTrCH in unison.

-3-

[8000] This approach to TDD downlink power control works well as long as the interference in each time slot is the same. Unfortunately, in most cases, the interference in each time slot is different. A small difference may be acceptable due to the averaging effect of the interleaving, but larger differences cause degradation due to thresholding effects in the receiver. This requires the receiver to have a wider dynamic range and unnecessarily high transmit power in some time slots. An adjustment made to the base station SIR_{TARGET} for all time slots based on the error value may create an unbalanced increase or decrease of the power level. In other words, those time slots where the power level was lower than the initial value of the base station will be adjusted even lower when the calculated error value was higher than the SIR_{TARGET}. These low level power time slots may then be eliminated from detection, thereby the transmission will be degraded. The same is true for those time slots in which the power level was higher than the SIR_{TARGET} of the base station. When the detected error rate is lower than the SIR_{TARGET}, the higher power level time slots will be increased, thereby creating interference with other channels on the system.

[0009] Accordingly, there is a need to have an approach to TDD downlink power control which adjusts the power level of each slot individually.

[0010] SUMMARY

[0011] The present invention is a method and system for controlling downlink transmission power levels in a spread spectrum time division communication system having frames with time slots for communication, which receives at a user equipment

(UE) a downlink communication from a base station and determines an error rate of the received communication. The UE then produces power level adjustments for each of the time slots based in part on the error rate and transmits an uplink communication to the base station which includes the power level adjustment for each of the time slots. In response to the power level adjustments transmission power level is set for each time slot in the downlink communication.

[0012]	BRIEF DESCRIPTION OF THE DRAWING(S)		
[0013]	Figure 1 illustrates time slots in repeating frames of a TDD system.		
[0014]	Figure 2 illustrates a simplified wireless TDD system.		
[0015]	Figures 3A and 3B illustrate block diagrams of a UE and base station,		
respectively.			
[0016]	Figure 4 illustrates a flow diagram of a first embodiment.		
[0017]	Figure 5 illustrates a flow diagram of a second embodiment.		
[0018]	Figure 6 illustrates a block diagram of the base station made in		
accordance with the second embodiment.			
[0019]	Figure 7 illustrates a flow diagram of a third embodiment.		
[0020]	Figure 8 illustrates a flow diagram of a fourth embodiment.		
[0021]	Figure 9 illustrates a flow diagram of a fifth embodiment.		
[0022]	Figure 10 illustrates a flow diagram of a sixth embodiment.		
[0023]	Figure 11 illustrates a flow diagram of a seventh embodiment.		

[0024] DETAILED DESCRIPTION OF THE PREFERRED EMBODIMENT(S)

[0025] The preferred embodiments will be described with reference to the drawing figures where like numerals represent like elements throughout.

Figure 2 illustrates a simplified wireless spread spectrum code division multiple access (CDMA) or time division duplex (TDD) communication system 18. The system 18 comprises a plurality of node Bs 26, 32, 34, a plurality of radio network controllers (RNC), 36, 38, 40, a plurality of UEs 20, 22, 24 and a core network 46. The plurality of node Bs 26, 32, 34 are connected to a plurality RNCs 36, 38, 40, which are, in turn, connected to the core network 46. Each Node B, such as Node B 26, communicates with its associated user equipment 20-24 (UE). The Node B 26 has a single site controller (SC) associated with either a single base station 30₁, or multiple base stations 30₁...30_n.

[0027] Although the present invention is intended to work with one or more UEs, Node Bs and RNCs, for simplicity of explanation, reference will be made hereinafter to the operation of a single UE in conjunction with its associated Node B and RNC.

[0028] Referring to Figure 3A, the UE 22 comprises an antenna 78, an isolator or switch 66, a modulator 64, a demodulator 68, a channel estimation device 70, data estimation device 72, a transmit power calculation device 76, an interference measurement device 74, an error detection device 112, a processor 111, a target adjustment generator 114, a reference channel data generator 56, a data generator 50, and two spreading and training sequence insertion devices 52, 58.

-6-

[0029] The UE 22 receives various radio frequency (RF) signals including communications from the base station 30₁ over the wireless radio channel using an antenna 78, or alternatively an antenna array. The received signals are passed through a T/R switch 66 to a demodulator 68 to produce a baseband signal. The baseband signal is processed, such as by a channel estimation device 70 and a data estimation device 72, in the time slots and with the appropriate codes assigned to the UEs 22 communication. The channel estimation device 70 commonly uses the training sequence component in the baseband signal to provide channel information, such as channel impulse responses. The channel information is used by the data estimation device 72, the interference measurement device 74 and the transmit power calculation device 76. The data estimation device 72 recovers data from the channel by estimating soft symbols using the channel information.

[0030] Prior to transmission of the communication from the base station 30₁, the data signal of the communication is error encoded using an error detection/correction encoder 112. The error encoding scheme is typically a cyclic redundancy code (CRC) followed by a forward error correction encoding, although other types of error encoding schemes may be used. As those skilled in the art know, the data is typically interleaved over all of the time slots and all codes.

[0031] Using the soft symbols produced by the data estimation device 72, the error detection device 112 detects errors in the frame. Each time a frame is determined to have an error, a counter is incremented. This counter value becomes the block error rate (BLER). A processor 111 in the UE 22 typically determines a target signal to

-7-

interference ratio SIR value based on the measured BLER and determines a signal to interference ratio SIR_{UE} for all time slots. Based on the SIR_{UE} , the processor 111 determines the adjustment of the base station transmit power by comparing the SIR_{UE} with the SIR_{TARGET} . Based on this comparison, a TPC command is generated by the target adjustment generator 114 for each time slot. Each TPC command is subsequently sent to the base station.

In a first embodiment of the present invention, the target adjustment generator 114 in the UE 22 generates and transmits TPC commands in each time slot of the CCTrCH. The TPC command in each time slot indicates to the base station 30₁ to adjust the downlink transmission power level for each time slot. The uplink physical channel comprises these TPC commands for each slot associated with the CCTrCH, and is communicated to the base station for processing. These TPC commands may be transmitted in a single uplink physical channel, or spread over several uplink physical channels.

[0033] Referring to Figure 3B, a base station made in accordance with the first embodiment of the present invention is illustrated. The antenna 82 or, alternately, antenna array of the base station 30₁ receives various RF signals including the TPC commands. The received signals are passed via a switch 84 to a demodulator 86 to produce a baseband signal. Alternatively separate antennas may be used for transmit or receive functions. The baseband signal is processed, such as by a channel estimation device 88 and a data estimation device 90, in the time slots and with the appropriate codes assigned to the communication burst of the UE 22. The channel

-8-

estimation device 88 commonly uses the training sequence component in the baseband signal to provide channel information, such as channel impulse responses. The channel information is used by the data estimation device 90. The data information is provided to the transmit power calculation device 98 by processor 103.

[0034] Processor 103 converts the soft symbols produced by the data estimation device 90 to bits and extracts the TPC commands for each time slot associated with the CCTrCH. The transmit power calculation device 98 combines the TPC commands with the SIR_{target} to determine the transmission power for each time slot associated with the CCTrCH.

[0035] Data to be transmitted from the base station 30₁ is produced by data generator 102. The data is error detection/correction encoded by error detection/correction encoder 110. The error encoded data is spread and time-multiplexed with a training sequence by the training sequence insertion device 104 in the appropriate time slot(s) and code(s) of the assigned physical channels, producing a communication burst(s). The spread signal is amplified by an amplifier 106 and modulated by modulator 108 to radio frequency. The gain of the amplifier is controlled by the transmit power calculation device 98 to achieve the determined transmission power level for each time slot. The power controlled communication burst(s) is passed through the isolator 84 and radiated by the antenna 82.

[0036] A flow diagram illustrating the method of downlink power control in accordance with the first embodiment of the present invention is shown in Figure 4. The UE 22 receives a downlink signal from the base station 30₁, (step 401), which is

-9-

then processed by the UE 22 (step 402). The UE 22 then determines the SIR for each time slot of the CCTrCH and compares it to the SIR_{target} (step 403). The UE then generates a TPC command for each time slot (step 404). The TPC commands are transmitted to the base station 30_1 associated with the UE 22, (step 405), which adjusts the transmission power per time slot of the CCTrCH (step 406).

[0037] The use of TPC commands for every time slot provides the communication system with a simple method of equalizing the signal to interference ratio (SIR) in all downlink slots. Since the interference level in different time slots is generally different, this method of the first embodiment of the present invention accounts for this difference and generates a separate TPC command for each time slot to adjust the power level of each time slot in the downlink signal.

[0038] A second embodiment of the present invention presents an alternative approach for balancing the adjustment to the power level individually in each time slot, during downlink transmission by utilizing the time slot interference data from each time slot, a measured downlink interference signal code power (ISCP). This ISCP measurement is made by the UE 22 from time to time, determined by interference rate of change and the amount of interference difference that can be tolerated by the UE 22 without degradation.

[0039] This second embodiment utilizes the time slot interference data from each time slot to equalize the SIR in different slots to counter the fact that the interference is different in each slot. As will be explained in greater detail hereinafter, a TPC command per CCTrCH along with interference information for each slot are

-10-

used to adjust the transmission power. The difference between the interference in different time slots modifies the values that are obtained from the TPC commands. Therefore, although the interference in each time slot may be different, use of the ISCP information maintains approximately the same SIR in all time slots.

The UE 22, at each frame, sends a TPC command that corresponds to the average SIR in all time slots that belong to the same CCTrCH. The base station 30₁, then constructs an average transmit power per CCTrCH based on the received TPC commands. As will be explained in greater detail hereinafter, the base station 30₁, then modifies the average power to obtain the transmit power for each time slot for the CCTrCH, based on the relevant interference data and the time slot mapping used. It should be noted that this alternate approach allows the use of multiple spreading factors.

[0041] Referring to Figure 6, a base station made in accordance with this second embodiment is illustrated. The transmit power calculation device 698 within the base station 30₁ initializes the downlink power control approach of the second embodiment by combining the interference and spreading code information to estimate equivalent power obtained from the TPC commands P.

$$P = (F/N) \sum_{i} I_{i} \sum_{k} 1/S_{ik}$$

Equation 1

-11-

where j and k refer to time slot and physical channel respectively; N is the total number of physical channels at spreading factor of 16 in one slot. I_j represents the interference in time slot j, j = 1,...N; F is a scaling factor and $1/S_{jk}$ is the spreading factor.

[0042] The transmit power calculation device 698 then, using the interference per time slot and the mapping information stored in the base station data base 696, calculates the scaling factor F in accordance with the following equation:

$$F = NP/(\sum_{j} I_{j} \sum_{k} 1/S_{jk})$$
 Equation 2

and the transmit power for all physical channels P_{jk} according to Equation 3:

$$P_{jk} = FI_j/1/S_{jk}$$
 Equation 3

The power per time slot is defined as:

$$P_j = FI_j \sum_k 1/S_k$$
 Equation 4

During steady state operation, the transmit power calculation device 698 updates the scaling factor F for each physical channel whenever new downlink interference signal code power (ISCP) measurements I for each time slot associated with the particular downlink CCTrCH are available. In order for the transmit power calculation device 698 to calculate the scaling factor F, the spreading factor for each physical channel is

-12-

used. The transmit power calculation device 698 calculates the transmit power using the ISCP measurement I which is made available to the transmit power calculation device 698 either periodically or whenever new interference information warrants an update.

[0043] When a new ISCP measurement I is made, the measurement is transferred to the base station 30₁ for calculation of the transmit power for each physical channel. If a new ISCP measurement I is not available, the TPC command from the UE 22 is used to modify

P in the standard way, and the transmit power for all physical channels P_{jk} is calculated therefrom.

[0044] Referring to Figure 5, a flow diagram of downlink power control in accordance with this second embodiment is illustrated. The UE 22 receives a downlink communication from the base station 30₁ (step 501). If the UE 22 determines an updated ISCP measurement is required, the UE 22 makes an ISCP measurement for each time slot in the downlink communication and forwards the new ISCP measurements to the base station 30₁ (step 502). Otherwise the UE 22 generates a TPC command and forwards it to the base station (step 503). The base station 30₁ calculates the scaling factor for all physical channels (step 504) using the TPC command or ISCP measurement from the UE 22. The transmission power level for each time slot is then calculated by the base station 30₁ (step 505) and the downlink signal updated accordingly (step 506).

-13-

It should be noted that even though the second embodiment has been [0045] described with the base station storing all required information and conducting all calculations on its own, the Node B 26 and RNC 36 may perform this function instead. Referring to Figure 6, a flow diagram illustrates a third embodiment downlink power control system wherein the Node B 26 and RNC 36 are involved. The UE 22 receives a downlink communication from the base station 30₁ (step 701). If the UE 22 determines an updated ISCP measurement is required, the UE 22 makes an ISCP measurement for each time slot in the downlink communication and forwards the new ISCP measurements to the RNC 36 (step 702). Otherwise the UE 22 generates a TPC command and forwards it to the base station RNC 36 (step 703). If the downlink power control system is set up to have the RNC 36 calculate the transmit power, the transmit power for each time slot is calculated by the RNC 36 (step 704) and then forwarded to the Node B 26 in order to update the base station 30, downlink signal (step 706). If the Node B 26 is setup to calculate the transmit power, the RNC 36 transmits the ISCP or TPC connected to the Node B 26 (step 705) where the transmit power for each time slot is calculated (step 706).

[0046] A fourth embodiment for downlink power level control utilizes time slot interference data similar to that disclosed in the second embodiment above. In this approach though, time slot interference is calculated from knowledge of the allocated downlink physical channels by the base station 30₁, and loading information and path loss from all neighbor base stations to the UE 22, rather than requiring explicit ISCP measurements from the UE 22. Each base station, such as base station 30₁, knows all

-14-

allocated channel configurations for the UE's 22 specific base station 30_1 , as well as other neighbor base stations $30_2...30_n$. Obviously, if there is only one base station 30_1 , no additional information from other base stations is required. The base station 30_1 must also know the load and path loss information of all neighboring base stations from the neighboring base stations to the UE 22.

When there are multiple base stations, the UE 22 typically measures the primary common control physical channel (PCCPCH) power of base stations under the control of its base station's Node B 26 and all other base stations. The base station 30₁ uses the known PCCPCH transmission power and the power measurement of same as received by the UE to estimate the path loss between the UE and each of the neighbor base stations.

Referring again to Figure 6, the base station database 696 has stored therein the loading information which specifies the physical channels in the neighbor base station by time slot. This loading information is combined with the PCCPCH. The received signal code power (RSCP) for the particular base station is used to estimate the interference effect of the neighboring base station. From these calculations, the interference at the UE 22 can be calculated. For a non-multiple user detection (MUD) UE, the interference of its associated base station and the interference of the neighboring base stations are used to calculate this value. For a MUD UE, interference generated by the UE's associated base station is excluded from the UE interference value.

-15-

[0049] The estimated interference, I(n), using known loading information is calculated by the transmit power calculation device 698 as:

$$I(n) = \sum P_{J}(n) L_{j}(n)$$
 Equation 5

Applying this estimated interference value to Equations 1 through 4, the transmit power calculation device 698 calculates the transmit power for each time slot.

[0050] Referring to Figure 8, a flow diagram of downlink power control in accordance with this fourth embodiment is illustrated. The base station 30₁ calculates the estimated interference I for each time slot (step 801) and then calculates the transmission power level for each time slot (step 802) using Equations 1 thru 5 above, which updates the base station downlink signal is updated (step 803).

[0051] Again it should be noted that the node B 26 and RNC 36 may also conduct the function of storing all required information and calculating the estimated interference and the transmit power for each time slot. Referring to Figure 9, a flow diagram of downlink power control in accordance with this fifth embodiment is illustrated. The RNC 16 calculates an estimated interference I for each time slot (step 901). If the system is configured such that the node B 26 calculates the transmit power, the RNC 36 forwards the estimated interference I to the node B 26 (step 902) where the transmit power for all physical channels is calculated (step 903), and the base station downlink signal updated (step 904). Otherwise the RNC 36 calculates the transmission power for each the slot (step 903).

-16-

[0052] Since physical channels are allocated by the RNC in advance of actual physical transmission, it is possible for a Node B to calculate the expected UE interference for the frame being transmitted in real time. The real time interference calculation allows for the correct transmission power for each time slot for the frame being transmitted.

[0053] A sixth embodiment of the present invention utilizes the combination of the measured and estimated interference approaches disclosed above to control downlink power. In this approach, the base station 30₁ combines weighted interference values for both the estimated interference and measured interference to calculate the transmission power per time slot of the CCTrCH. For MUD UE, the relevant interference (that affects detection performance) in each slot is denoted as:

$$I_{D}(n) = \sum_{j} P_{j}(n)L_{j}(n)$$
 Equation 5 all $j \neq 0$

where $P_j(n)$ is the transmission power of base station j at time n in a certain slot, P_0 , being the transmission power of the UE's base station 30_1 . $L_j(n)$ denoting the corresponding path loss. For a non-MUD UE, the relevant interference is denoted as:

$$I_{D}(n) = \sum_{i} P_{j}(n)L_{j}(n)$$
 Equation 6

-17-

The measured interference $I_D(n)$, though, will be reported by the UE as an ISCP measurement. Equations 5 and 6 are merely illustrative of this interference present in the communication system:

[0054] The estimated interference is denoted as:

$$I(n) = \sum P_{i}(n) L_{i}(n)$$
 Equation 7

Where the summation is carried over all known interferers whose load and path loss to the UE are known. Similar to the fifth embodiment, load information is known by the base station 30_1 for all j. Any interference from a load UE not known is designated as the residual interference $I_j(n)$, $I_f(n) = I(n) - I_D(n)$. From each of these interference values, the transmission power device 698 combines them to generate a more accurate interference power value to be used in the estimation of the downlink transmission power for each time slot, defined by Equations 1 thru 4. The combined interference power value is defined as:

$$I = \alpha I_f + \beta I + \gamma I_D$$
, $\alpha + \beta + \gamma = 1$ Equation 8

where coefficients α , β and γ are determined per system or even per slot according to measurement delays or existence of foreign base stations.

[0055] Illustrated in Figure 10 is a flow diagram of the downlink power control system in accordance with the sixth embodiment. The base station 30_1 receives a

-18-

communication from the UE_{22} including an ISCP interference measurement I_D for each time slot (step 1001). The transmission power calculation device 698 then calculates an estimated interference value I using information stored in the base station database 698 (step 1002). A residual interference value I_F is then calculated by the transmission power calculation (step 1003). The transmission power calculation device then combines the three interference values I_D, I, I_F (step 1004) and calculates the transmission power for each time slot of the downlink communication (step 1005). [0056] Similar to the previous embodiments, the RNC 36 and Node B 26 may calculate the transmission power for each time slot as described above in a seventh embodiment. Referring to Figure 11, a flow diagram of this embodiment is illustrated. The RNC 36 receives a communication from the UE 22 including an ISCP interference measurement I_D for each time slot. (step 1101) The RNC 36 then calculates an estimated interference value Î using information stored in the RNC 36 (step 1102) and a residual interference value I_F (step 1103). The RNC 36 then combines the three interference values I_D , \hat{I} , I_F (step 1104) and calculates the transmission power for each time slot of the downlink communication using Equations 1 thru 4 (step 1106) and forwards them to the base station 30₁ by way of the node B 26. (step 1107) If the downlink power control system is set up to allow the node B 26 to calculate the transmission power for each time slot, the RNC 36 forwards the combined interference value I to the node B 26 (step 1105), which calculates the transmission power for each time slot (step 1106) and forwards them to the base station (step 1107).

-19-

[0057] The benefit of providing a system which utilizes a measured ISCP value and an estimated interference value to calculate the transmission power for each time slot of the downlink communication is two fold: 1) the system provides flexibility to the calculation of transmission power in a case where the required information is not known; and 2) the system provides a more accurate estimate of the interference present in the communication system.

Ericsson Exhibit 1010 Page 391

CLAIMS

What is claimed is:

- 1. A method for controlling downlink transmission power levels in a spread spectrum time division communication system having frames with time slots for communication, the method comprising:
 - a) receiving at a user equipment (UE) a downlink communication from a base station and determining an error rate of the received communication,
 - b) producing power level adjustments for each of said time slots based in part on the error rate,
 - c) transmitting an uplink communication from the UE to the base station including the power level adjustments for each of said time slots; and
 - d) setting a transmission power level for each time slot in said downlink communication in response to said power level adjustments.
 - 2. The method of claim 1 further comprising:
 - f) generating a signal to interference ratio (SIR) based on the error rate determined at step.
 - 3. The method of claim 2 further comprising:

-21-

- g) comparing the SIR obtained in step f) with a target level, a result of comparison in step g) being used to determine the power level adjustment of step b).
- 4. A downlink power control system for use in a spread spectrum time division communication system having frames with time slots for communication, comprising:

a user equipment for determining an error rate of a downlink communication and producing power level adjustments in response to said error rate for each of said time slots of said downlink communication; and

a base station for transmitting said downlink communication and setting a transmission power level for each of said time slots in said downlink communication responsive to power level adjustments received from said UE.

- 5. A method for controlling downlink transmission power levels in a spread spectrum time division duplex communication system having time slots for communication, the method comprising:
- a) receiving a downlink communication from a base station and determining an interference power measurement for each of said time slot used by the downlink communication at a UE;
- b) transmitting an uplink communication having said interference power measurement for each of said time slots from the UE; and

-22-

- c) setting a transmission power level at the base station for the UE for each of said time slots in said downlink communication in response to said interference power measurement for each of said time slots.
 - 6. The method of claim 5 further comprising the steps of: determining an error rate of the downlink communications; and generating a power level adjustment based in part on the error rate.
- 7. The method of claim 6 wherein step c includes modifying said power level adjustment using said interference power measurement for each downlink communication time slot.
- 8. A downlink power control system for use in a spread spectrum time division communication system having time slots for communication comprising:

a user equipment for receiving a downlink communication and transmitting interference power measurement for each downlink communication time slot to a transmitting station; and

said station setting a transmission power level for each downlink communication time slot in response to said interference power measurement for each downlink communication time slot.

-23-

- 9. The downlink power control system of claim 8 wherein said station is a base station.
- 10. The downlink power control system of claim 8 wherein said station is a node B.
- 11. The system of claim 9 wherein a radio network controller receives said interference power measurements for each of said slots and forwards them to said base station.
- 12. The downlink power control system of claim 8 wherein said station is a radio network controller.
- 13. A method for controlling downlink transmission power levels in a spread spectrum time division duplex communication system having time slots for communication, the method comprising:
- a) calculating an estimated interference power measurement for each downlink communication of said time slot; and
- b) setting a transmission power level for each downlink communication time slot in response to said estimated interference power level for each downlink communication time slot.

-24-

14. A downlink power control system for use in a spread spectrum time division duplex communication system having time slots for communication comprising:

a user equipment for receiving a downlink communication; and
a station for calculating an estimated interference power level for each downlink
communication time slot and setting a transmission power level for each downlink
communication time in response to said estimated interference power level in each
downlink communication time slot.

- 15. The system of claim 14 wherein said station is a node B.
- 16. The system of claim 15 wherein said node B further forwards said transmission power level for each of said time slots to a base station.
- 17. The system of claim 14 wherein said station is a radio network controller (RNC).
- 18. The system of claim 17 further comprising a node B for receiving said transmission power level for each of said time slots from said RNC and forwarding said transmission power level for each of said time slots to a base station.

-25-

19. A method for controlling downlink transmission power levels in a spread spectrum time division duplex communication system having time slots for communication, the method comprising:

receiving a downlink communication and determining an interference power measurement for each downlink communication time slot;

transmitting an uplink communication having said interference power measurement for each downlink communication time slot; and

calculating an estimated interference power measurement for each time slot in a downlink communication; and

setting a transmission power level for each downlink communication time slot in response to said interference power measurement and said estimated interference power for each downlink communication time slot.

20. The method of claim 19 further comprising the steps of: determining a residual interference power;

generating weights for weighing said residual interference, said interference power measurement and said estimated interference power;

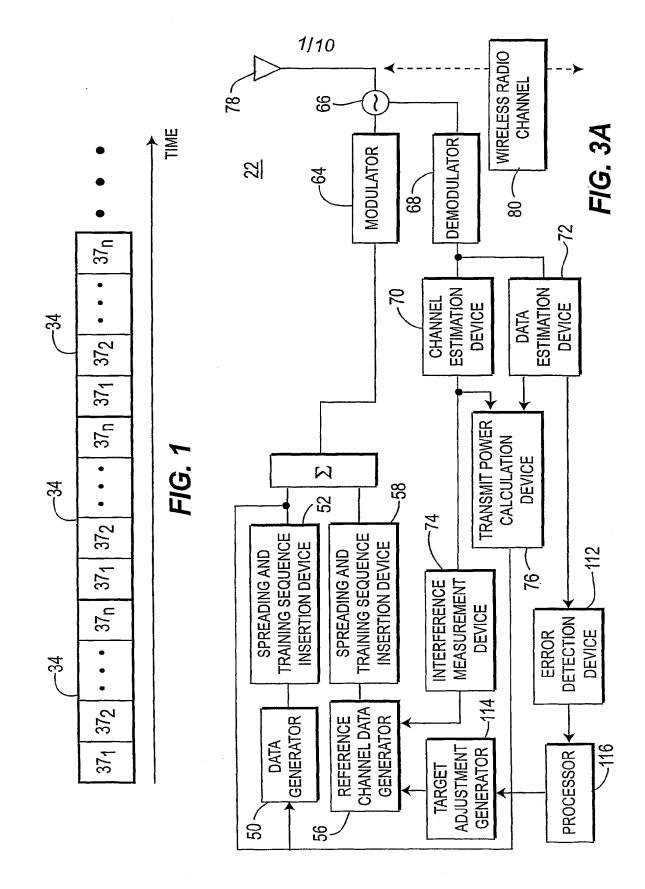
combining residual interference power with said interference power measurement and said estimated interference power according to said weights.

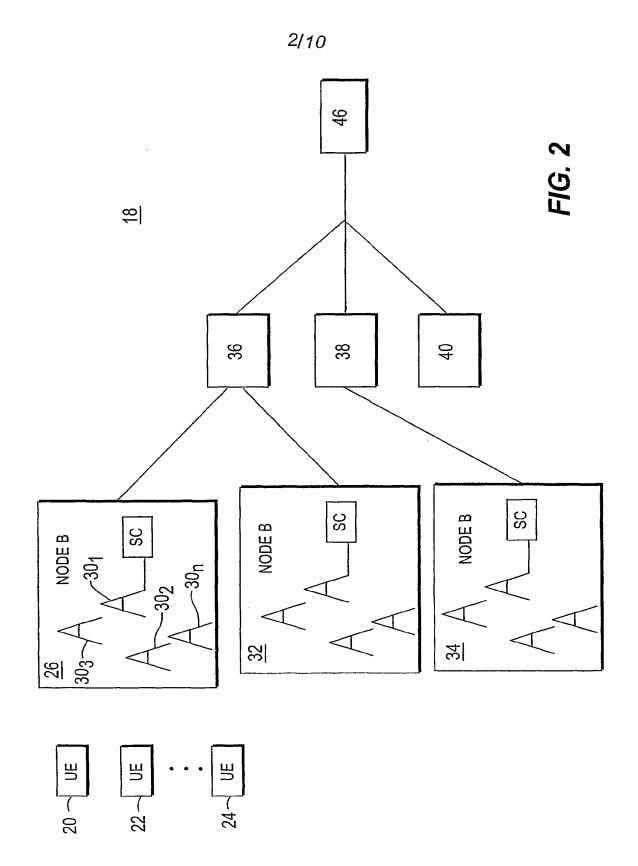
21. A method for controlling downlink transmission power levels in a spread spectrum time division duplex communication system, wherein said communication

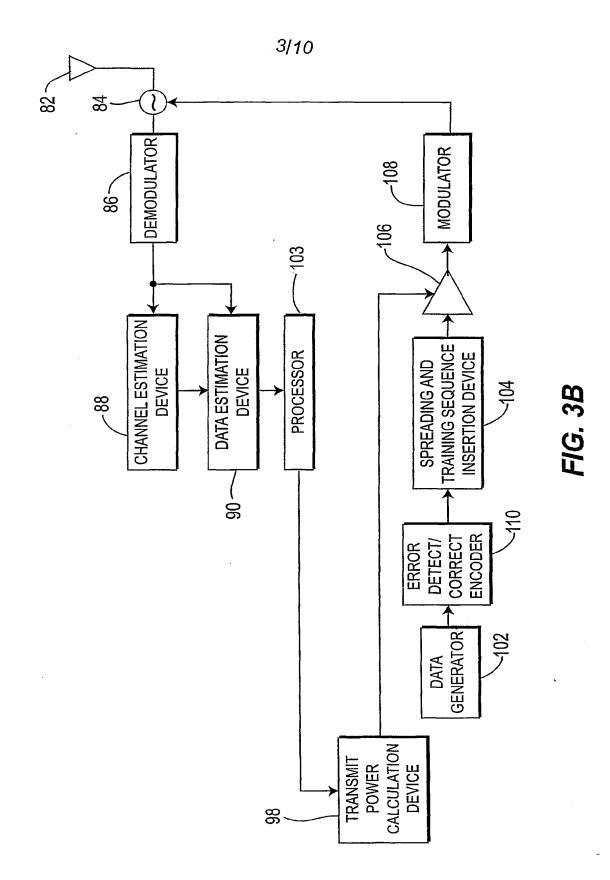
-26-

system supports multiple concurrent communications over a common bandwidth, having multiple time slots and codes for distinguishing between communications, the method comprising:

- a) calculating an estimated interference power measurement for each time slot based upon the power of each of said multiple communications communicated in said time slot; and
- b) setting a transmission power level for each downlink communication time slot in response to said estimated interference power level for each downlink communication time slot.







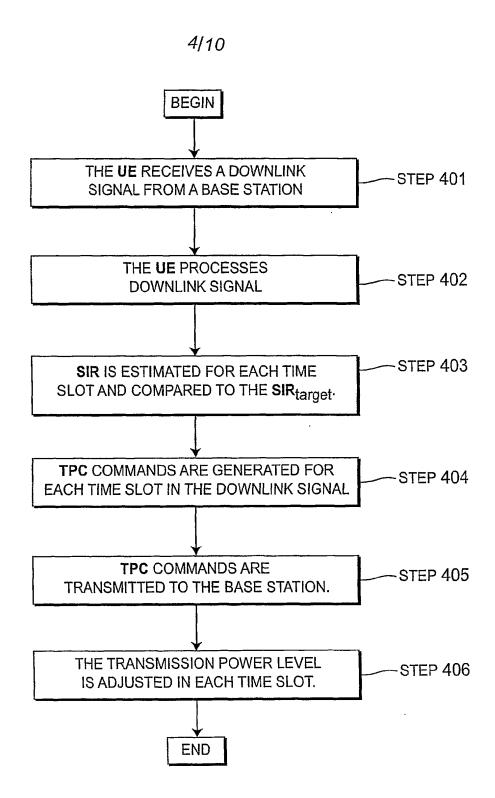
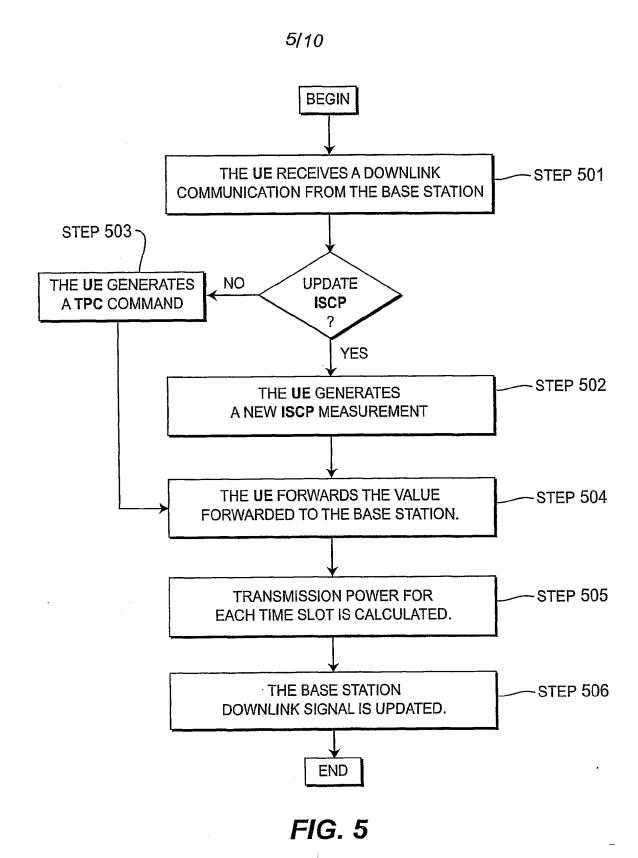
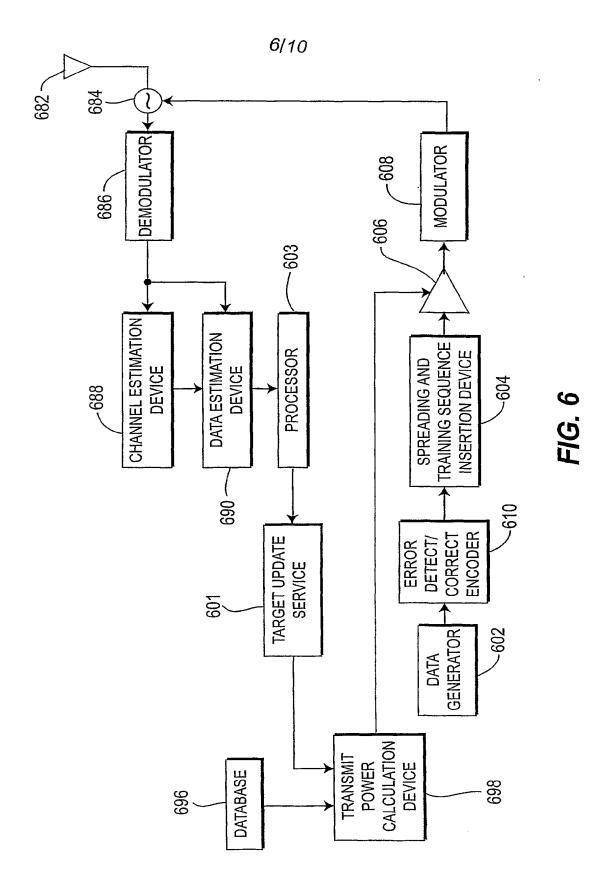
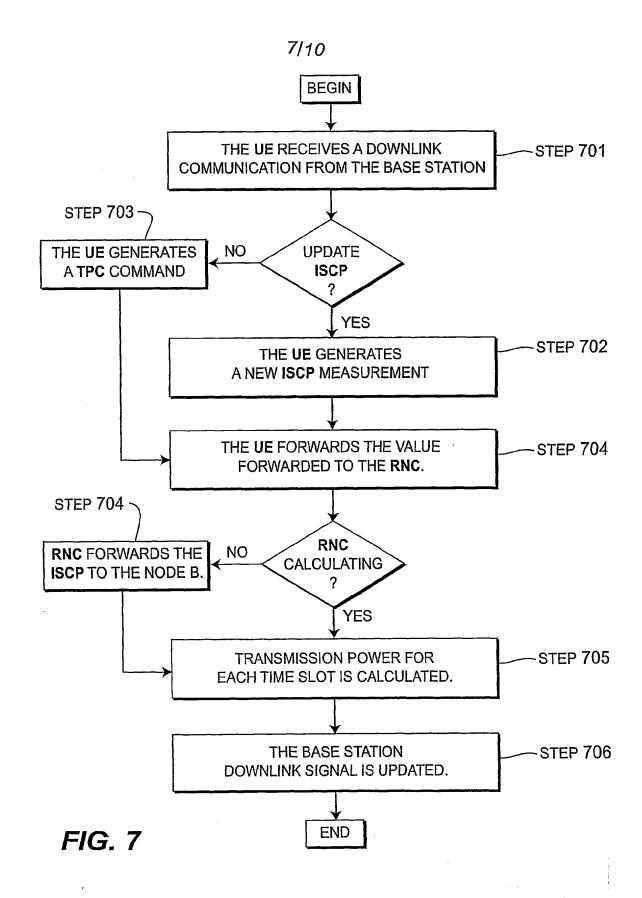


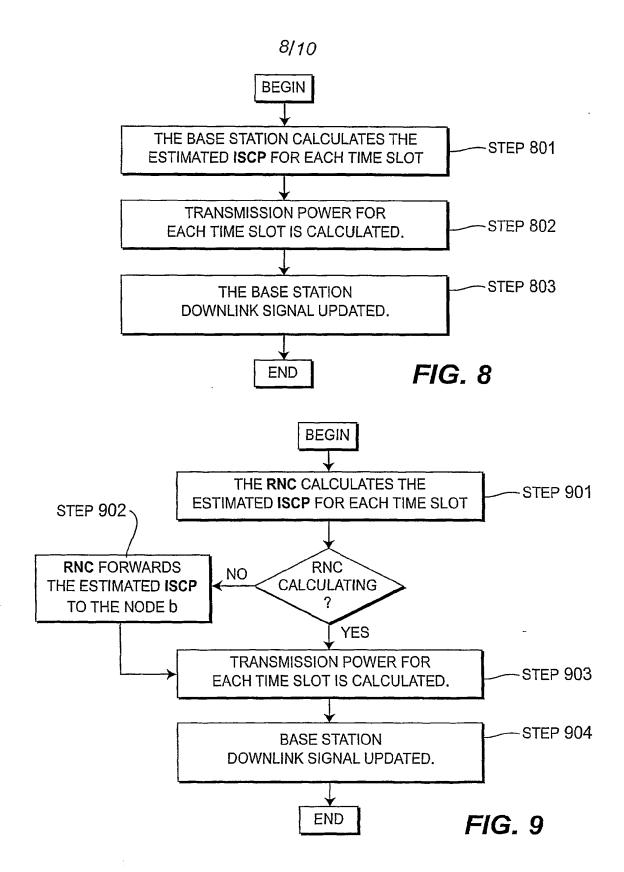
FIG. 4





SUBSTITUTE SHEET (RULE 26)





9/10

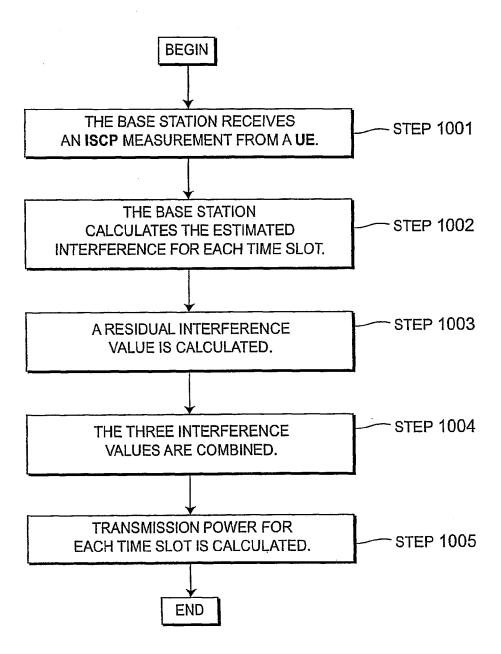
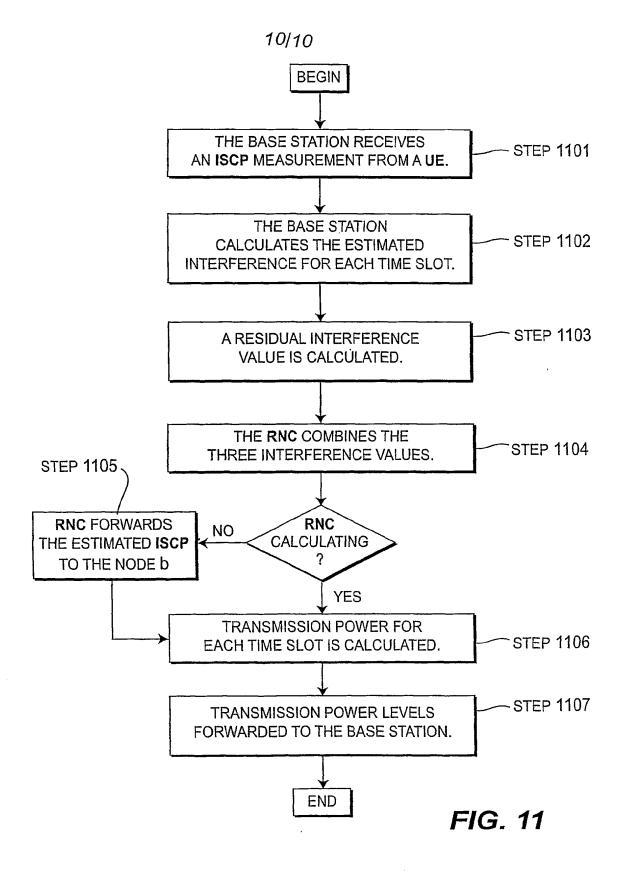


FIG. 10



(19) World Intellectual Property Organization International Bureau



(43) International Publication Date 8 November 2001 (08.11.2001)

PCT

(10) International Publication Number WO 01/84740 A3

- (51) International Patent Classification7: H04B 7/005
- (21) International Application Number: PCT/US01/13720
- (22) International Filing Date: 30 April 2001 (30.04.2001)
- (25) Filing Language:

English

(26) Publication Language:

English

(30) Priority Data: 60/200,756

1 May 2000 (01.05,2000) US

- (71) Applicant: INTERDIGITAL TECHNOLOGY COR-PORATION [US/US]; Suite 527, 300 Delaware Avenue, Wilmington, DE 19801 (US).
- (72) Inventors: ZEIRA, Eldad; 239 West Neck Road, Huntington, NY 11743 (US). TERRY, Stephen, E.; 15 Summit Avenue, North Port, NY 11768 (US). ZEIRA, Ariela; 239 West Neck Road, Huntington, NY 11743 (US).
- (74) Agents: VOLPE, Anthony, S. et al.; Volpe and Koenig, P.C., Suite 400, One Penn Center, 1617 John F. Kennedy Boulevard, Philadelphia, PA 19103 (US).

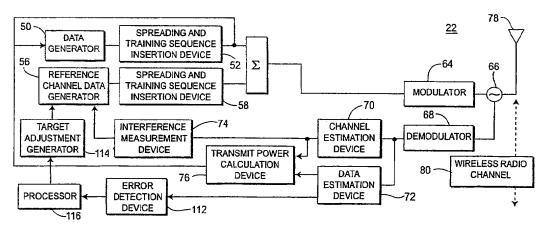
- (81) Designated States (national): AE, AG, AL, AM, AT, AU, AZ, BA, BB, BG, BR, BY, BZ, CA, CH, CN, CO, CR, CU, CZ, DE, DK, DM, DZ, EE, ES, FI, GB, GD, GE, GH, GM, HR, HU, ID, IL, IN, IS, JP, KE, KG, KP, KR, KZ, LC, LK, LR, LS, LT, LU, LV, MA, MD, MG, MK, MN, MW, MX, MZ, NO, NZ, PL, PT, RO, RU, SD, SE, SG, SI, SK, SL, TJ, TM, TR, TT, TZ, UA, UG, UZ, VN, YU, ZA, ZW.
- (84) Designated States (regional): ARIPO patent (GH, GM, KE, LS, MW, MZ, SD, SL, SZ, TZ, UG, ZW), Eurasian patent (AM, AZ, BY, KG, KZ, MD, RU, TJ, TM), European patent (AT, BE, CH, CY, DE, DK, ES, FI, FR, GB, GR, IE, IT, LU, MC, NL, PT. SE, TR), OAPI patent (BF, BJ, CF, CG, CI, CM, GA, GN, GW, ML, MR, NE, SN, TD, TG).

Published:

- with international search report
- before the expiration of the time limit for amending the claims and to be republished in the event of receipt of amendments
- (88) Date of publication of the international search report: 18 April 2002

For two-letter codes and other abbreviations, refer to the "Guidance Notes on Codes and Abbreviations" appearing at the beginning of each regular issue of the PCT Gazette.

(54) Title: DOWNLINK POWER CONTROL FOR MULTIPLE DOWNLINK TIME SLOTS IN TDD COMMUNICATION SYS-TEMS



(57) Abstract: The present invention is a method and system for controlling downlink transmission power levels in a spread spectrum time division communications system having frames with time slots for communication, which receives at a user equipment (UE) a downlink communication from a base station and determines an error rate of the received communication. The UE then produces power level adjustments for each of the time slots based in part on the error rate and transmits an uplink communication to the base station which includes the power level. In response to the power level adjustments and(or) other information, transmission power level is set for each time slot in the downlink communication.

al Application No intern. PCT/US 01/13720

A. CLASSIFICATION OF SUBJECT MATTER IPC 7 H04B7/005

According to International Patent Classification (IPC) or to both national classification and IPC

B. FIELDS SEARCHED

 $\begin{array}{ll} \mbox{Minimum documentation searched} & \mbox{(classification system followed by classification symbols)} \\ \mbox{IPC} & 7 & \mbox{H04B} \end{array}$

Documentation searched other than minimum documentation to the extent that such documents are included in the fields searched

Electronic data base consulted during the international search (name of data base and, where practical, search terms used)

Category °	Citation of document, with indication, where appropriate, of the relevant passages	Relevant to claim No.		
X	US 5 898 925 A (JOKINEN HARRI ET AL) 27 April 1999 (1999-04-27) abstract; claim 1; figure 8 column 2, line 2 - line 22 column 2, line 52 - last line column 3, line 19 - line 36	1-12		
A,P	DE 199 17 061 A (SIEMENS AG) 2 November 2000 (2000-11-02) abstract; claims 1-4,13 column 1, line 60 -column 2, line 27 column 4, line 22 - line 36 column 5, line 15 - line 24	1-12		

Y Further documents are listed in the continuation of box C.	Y Patent family members are listed in annex.
"A" document defining the general state of the art which is not considered to be of particular relevance "E" earlier document but published on or after the international filling date "L" document which may throw doubts on priority claim(s) or which is cited to establish the publication date of another citation or other special reason (as specified) "O" document referring to an oral disclosure, use, exhibition or other means "P" document published prior to the international filling date but later than the priority date claimed	"T" later document published after the international filing date or priority date and not in conflict with the application but cited to understand the principle or theory underlying the invention "X" document of particular relevance; the claimed invention cannot be considered novel or cannot be considered to involve an inventive step when the document is taken alone "Y" document of particular relevance; the claimed invention cannot be considered to involve an inventive step when the document is combined with one or more other such documents, such combination being obvious to a person skilled in the art. "&" document member of the same patent family
Date of the actual completion of the international search	Date of mailing of the international search report
30 November 2001	2 0 . 02. 02
Name and mailing address of the ISA European Patent Office, P.B. 5818 Patentlaan 2 NL - 2280 HV Rijswijk Tel. (+31-70) 340-2040, Tx. 31 651 epo nl, Fax: (+31-70) 340-3016	Authorized officer Katruff, M

Form PCT/ISA/210 (second sheet) (July 1992)

Intern al Application No
PCT/US 01/13720

		PC1/US 01/13/20
C.(Continu	ation) DOCUMENTS CONSIDERED TO BE RELEVANT	
Category °	Citation of document, with indication, where appropriate, of the relevant passages	Relevant to claim No.
E	DE 199 57 299 A (SIEMENS AG) 21 June 2001 (2001-06-21) abstract; figure 4 column 2, line 42 - line 52 column 4, line 37 - line 66 column 5, line 53 - line 62; claims 1,2	5-12
A,P	DE 199 09 299 A (SIEMENS AG) 21 September 2000 (2000-09-21) column 2, line 55 - line 58; claims 1-4 column 4, line 19 - line 30	1-12
A,P	WO 00 65748 A (ERICSSON TELEFON AB L M) 2 November 2000 (2000-11-02) abstract; figure 5A claims 1,6	1-12

. : 6

Into ational application No. PCT/US 01/13720

Box I Observations where certain claims were found unsearchable (Continuation of item 1 of first sheet)
This International Search Report has not been established in respect of certain claims under Article 17(2)(a) for the following reasons:
1. Claims Nos.: because they relate to subject matter not required to be searched by this Authority, namely:
Claims Nos.: because they relate to parts of the International Application that do not comply with the prescribed requirements to such an extent that no meaningful International Search can be carried out, specifically:
3. Claims Nos.: because they are dependent claims and are not drafted in accordance with the second and third sentences of Rule 6.4(a).
Box II Observations where unity of invention is lacking (Continuation of item 2 of first sheet)
This International Searching Authority found multiple inventions in this international application, as follows:
1. As all required additional search fees were timely paid by the applicant, this International Search Report covers all searchable claims.
2. As all searchable claims could be searched without effort justifying an additional fee, this Authority did not invite payment of any additional fee.
3. As only some of the required additional search fees were timely paid by the applicant, this International Search Report covers only those claims for which fees were paid, specifically claims Nos.:
4. No required additional search fees were timely paid by the applicant. Consequently, this International Search Report is restricted to the invention first mentioned in the claims; it is covered by claims Nos.: 1-12
Remark on Protest The additional search fees were accompanied by the applicant's protest. No protest accompanied the payment of additional search fees.

FURTHER INFORMATION CONTINUED FROM PCT/ISA/ 210

1. Claims: 1-12

Claims 1-4 relate to a method and system for downlink power control in a CDMA/TDD communication system where the user equipment measures an error rate or (claims 5-12) an interference power (SIR) for each time slot of a multi-slot downlink communication and reports the measured values to a BS or RNC.

2. Claims: 13-21

Claims 13-18 and 21 relate to a method and system for downlink power control in a CDMA/TDD communication system where the base station calculates an estimated interference power measurement (SIR) for each time slot of a multi-slot downlink communication, or (claims 19 and 20) sets the transmission power level in response to a combination of this calculated estimation with a reported measurement of an user equipment.

miormation on patent family members

Intern al Application No PCT/US 01/13720

Patent document cited in search report		Publication date	Patent family member(s)	Publication date
US 5898925	A	27-04-1999	FI 942191 A AT 205341 T AU 682112 B AU 2410495 A CN 1128604 A DE 69522527 D EP 0709015 A WO 9531879 A JP 9504153 T NO 960118 A US 5991627 A	15-09-2001 18-09-1997 A 05-12-1995 A 07-08-1996 11-10-2001 A 01-05-1996 A 23-11-1995 T 22-04-1997 A 08-03-1996
DE 19917061	A	02-11-2000	WO 0064069 A	26-10-2000
DE 19957299	A	21-06-2001	AU 2662601 A WO 0141328 A	T T T T T T T T T T T T T T T T T T T
DE 19909299	A	21-09-2000	WO 0052846 A	08-09-2000
WD 0065748	A	02-11-2000	AU 4633800 A EP 1173937 A	•

REVISED VERSION

(19) World Intellectual Property Organization

International Bureau





(43) International Publication Date 8 November 2001 (08.11.2001)

PCT

(10) International Publication Number WO 2001/084740 A3

(51) International Patent Classification⁷: H04B 7/005

(21) International Application Number:

PCT/US2001/013720

(22) International Filing Date: 30 April 2001 (30.04.2001)

(25) Filing Language:

English

(26) Publication Language:

English

(30) Priority Data: 60/200,756

1 May 2000 (01.05.2000) US

- (71) Applicant: INTERDIGITAL TECHNOLOGY COR-PORATION [US/US]; Suite 527, 300 Delaware Avenue, Wilmington, DE 19801 (US).
- (72) Inventors: ZEIRA, Eldad; 239 West Neck Road, Huntington, NY 11743 (US). TERRY, Stephen, E.; 15 Summit Avenue, North Port, NY 11768 (US). ZEIRA, Ariela; 239 West Neck Road, Huntington, NY 11743 (US).
- (74) Agents: VOLPE, Anthony, S. et al.; Volpe and Koenig, P.C., Suite 400, One Penn Center, 1617 John F. Kennedy Boulevard, Philadelphia, PA 19103 (US).
- (81) Designated States (national): AE, AG, AL, AM, AT, AU, AZ, BA, BB, BG, BR, BY, BZ, CA, CH, CN, CO, CR, CU,

CZ, DE, DK, DM, DZ, EE, ES, FI, GB, GD, GE, GH, GM, HR, HU, ID, IL, IN, IS, JP, KE, KG, KP, KR, KZ, LC, LK, LR, LS, LT, LU, LV, MA, MD, MG, MK, MN, MW, MX, MZ, NO, NZ, PL, PT, RO, RU, SD, SE, SG, SI, SK, SL, TJ, TM, TR, TT, TZ, UA, UG, UZ, VN, YU, ZA, ZW.

(84) Designated States (regional): ARIPO patent (GH, GM, KE, LS, MW, MZ, SD, SL, SZ, TZ, UG, ZW), Eurasian patent (AM, AZ, BY, KG, KZ, MD, RU, TJ, TM), European patent (AT, BE, CH, CY, DE, DK, ES, FI, FR, GB, GR, IE, IT, LU, MC, NL, PT, SE, TR), OAPI patent (BF, BJ, CF, CG, CI, CM, GA, GN, GW, ML, MR, NE, SN, TD, TG).

Published:

- with international search report
- (88) Date of publication of the international search report:

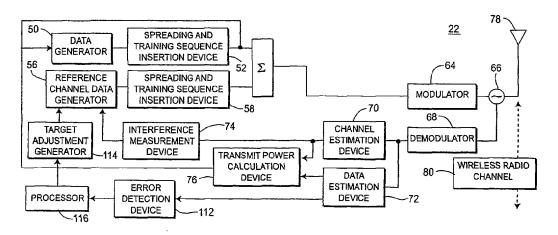
 18 April 2002

 Date of publication of the revised international search report:

 13 May 2004
- (15) Information about Correction: see PCT Gazette No. 20/2004 of 13 May 2004, Section II

For two-letter codes and other abbreviations, refer to the "Guidance Notes on Codes and Abbreviations" appearing at the beginning of each regular issue of the PCT Gazette.

(54) Title: DOWNLINK POWER CONTROL FOR MULTIPLE DOWNLINK TIME SLOTS IN TDD COMMUNICATION SYSTEMS



(57) Abstract: The present invention is a method and system for controlling downlink transmission power levels in a spread spectrum time division communications system having frames with time slots for communication, which receives at a user equipment (UE) a downlink communication from a base station and determines an error rate of the received communication. The UE then produces power level adjustments for each of the time slots based in part on the error rate and transmits an uplink communication to the base station which includes the power level. In response to the power level adjustments and(or) other information, transmission power level is set for each time slot in the downlink communication.



Inte Il Application No PCT/US 01/13720

A. CLASSIFICATION OF SUBJECT MATTER
IPC 7 H04B7/005

According to International Patent Classification (IPC) or to both national classification and IPC

B. FIELDS SEARCHED

Minimum documentation searched (classification system followed by classification symbols) IPC $\frac{7}{1000}$ H04B H04Q

Documentation searched other than minimum documentation to the extent that such documents are included in the fields searched

Electronic data base consulted during the international search (name of data base and, where practical, search terms used)

C. DOCUM	ENTS CONSIDERED TO BE RELEVANT	•
Category °	Citation of document, with indication, where appropriate, of the relevant passages	Relevant to claim No.
X	US 5 898 925 A (JOKINEN HARRI ET AL) 27 April 1999 (1999-04-27) abstract; figure 8 column 2, line 2 - line 22 column 2, line 52 - last line column 3, line 19 - line 36	1-12
Υ	claim 1	13-18,21
Υ	EP 0 977 371 A (NOKIA MOBILE PHONES LTD) 2 February 2000 (2000-02-02)	13-18,21
A	abstract paragraph [0010]; claims 1,5,6,10; figure	19,20
	-/	

	·
X Further documents are listed in the continuation of box C.	Patent family members are listed in annex.
"A" document defining the general state of the art which is not considered to be of particular relevance "E" earlier document but published on or after the international filing date "L" document which may throw doubts on priority claim(s) or which is cited to establish the publication date of another citation or other special reason (as specified) "O" document referring to an oral disclosure, use, exhibition or other means "P" document published prior to the international filing date but later than the priority date claimed	"T" later document published after the international filing date or priority date and not in conflict with the application but cited to understand the principle or theory underlying the invention "X" document of particular relevance; the claimed invention cannot be considered novel or cannot be considered to involve an inventive step when the document is taken alone "Y" document of particular relevance; the claimed invention cannot be considered to involve an inventive step when the document is combined with one or more other such documents, such combination being obvious to a person skilled in the art. "&" document member of the same patent family
Date of the actual completion of the international search 22 October 2002	Date of mailing of the international search report 3 0. 10. 02
Name and mailing address of the ISA European Patent Office, P.B. 5818 Patentlaan 2 NL - 2280 HV Rijswijk	Authorized officer
Tel. (+31-70) 340-2040, Тх. 31 651 еро пl. Fax: (+31-70) 340-3016	Katruff, M

Inte Application No
PCT7US 01/13720

	1	PCT7US 01/13720
	ation) DOCUMENTS CONSIDERED TO BE RELEVANT	
Category °	Citation of document, with indication, where appropriate, of the relevant passages	Relevant to claim No.
E	DE 199 57 299 A (SIEMENS AG) 21 June 2001 (2001-06-21) abstract; figure 4 column 2, line 42 - line 52 column 4, line 37 - line 66 column 5, line 53 - line 62; claims 1,2	5-21
E ·	EP 1 139 685 A (MATSUSHITA ELECTRIC IND CO LTD) 4 October 2001 (2001-10-04) abstract; claim 1; figure 1	13-21
A,P	DE 199 17 061 A (SIEMENS AG) 2 November 2000 (2000-11-02) abstract; claims 1-4,13 column 1, line 60 -column 2, line 27 column 4, line 22 - line 36 column 5, line 15 - line 24	1-21
A,P	DE 199 09 299 A (SIEMENS AG) 21 September 2000 (2000-09-21) column 2, line 55 - line 58; claims 1-4 column 4, line 19 - line 30	1-21
A,P	WO 00 65748 A (ERICSSON TELEFON AB L M) 2 November 2000 (2000-11-02) abstract; figure 5A claims 1,6	1-21
	•	
	. •	
	.• -	

ational application No. PCT/US 01/13720

Boxi	Observations where certain claims were found unsearchable (Continuation of item 1 of first sheet)
This Inte	ernational Search Report has not been established in respect of certain claims under Article 17(2)(a) for the following reasons:
1,	Claims Nos.: because they relate to subject matter not required to be searched by this Authority, namely:
,	
2.	Claims Nos.: because they relate to parts of the International Application that do not comply with the prescribed requirements to such an extent that no meaningful International Search can be carried out, specifically:
3.	Claims Nos.: because they are dependent claims and are not drafted in accordance with the second and third sentences of Rule 6.4(a).
Box II	Observations where unity of invention is lacking (Continuation of item 2 of first sheet)
Th i s Inte	ernational Searching Authority found multiple inventions in this international application, as follows:
ii.	see additional sheet
1. X	As all required additional search fees were timely paid by the applicant, this International Search Report covers all searchable claims.
2.	As all searchable claims could be searched without effort justifying an additional fee, this Authority did not invite payment of any additional fee.
з	As only some of the required additional search fees were timely paid by the applicant, this International Search Report covers only those claims for which fees were paid, specifically claims Nos.:
· 4	No required additional search fees were timely paid by the applicant. Consequently, this International Search Report is restricted to the invention first mentioned in the claims; it is covered by claims Nos.:
Remark	The additional search fees were accompanied by the applicant's protest.
	No protest accompanied the payment of additional search fees.

Form PCT/ISA/210 (continuation of first sheet (1)) (July 1998)

FURTHER INFORMATION CONTINUED FROM PCT/ISA/ 210

1. Claims: 1-12

Claims 1-4 relate to a method and system for downlink power control in a CDMA/TDD communication system where the user equipment measures an error rate or (claims 5-12) an interference power (SIR) for each time slot of a multi-slot downlink communication and reports the measured values to a BS or RNC.

2. Claims: 13-21

Claims 13-18 and 21 relate to a method and system for downlink power control in a CDMA/TDD communication system where the base station calculates an estimated interference power measurement (SIR) for each time slot of a multi-slot downlink communication, or (claims 19 and 20) sets the transmission power level in response to a combination of this calculated estimation with a reported measurement of an user equipment.

promation on patent family members

Interi II Application No PCT/US 01/13720

AT 205341 T 15-09-200 AU 682112 B 18-09-191 AU 682112 B 18-09-191 AU 2410495 A 05-12-191 CN 1128604 A,B 07-08-191 DE 69522527 D 11-10-200 DE 69522527 T 25-04-200 EP 0709015 A 01-05-191 WO 9531879 A 23-11-191 US 5991627 A 23-11-191 US 5991627 A 23-11-191 US 5991627 A 23-11-191 US 5991627 A 23-11-191 DE 19957299 A 21-06-2001 AU 2662601 A 12-06-2001 WO 0141328 A 07-06-2001 EP 1234389 A 28-08-2001 EP 1139685 A 04-10-2001 JP 2001111480 A 20-04-2001 AU 7557400 A 10-05-2001 CN 1327698 T 19-12-2001 US 19917061 A 02-11-2000 WO 0064069 A 26-10-2001 DE 19917061 A 02-11-2000 WO 0064069 A 26-10-2001 DE 19909299 A 21-09-2000 WO 0052846 A 08-09-2000 WO 0065748 A 02-11-2000 AU 4633800 A 10-11-2000 MO 0065748 A 02-11-2000 AU 4633800 A 10-11-2000 AU 4633800						P	C1/US	01/13/20
AT 205341 T 15-09-201 AU 682112 B 18-09-191 AU 2410495 A 05-12-191 CN 1128604 A,B 07-08-191 DE 69522527 D 11-10-201 DE 69522527 T 25-04-200 EP 0709015 A 01-05-191 W0 9531879 A 23-11-191 US 5991627 A 23-11-192 EP 0977371 A 02-02-2000 NONE DE 19957299 A 21-06-2001 AU 2662601 A 12-06-200 EP 1234389 A 28-08-200 EP 1139685 A 04-10-2001 JP 2001111480 A 20-04-200 EP 13957400 A 10-05-200 CN 1327698 T 19-12-200 DE 19917061 A 02-11-2000 W0 0052846 A 08-09-200 DE 19909299 A 21-09-2000 W0 0052846 A 08-09-200 W0 0065748 A 02-11-2000 AU 4633800 A 10-11-200 W0 0065748 A 02-11-2000 AU 4633800 A 10-11-200 CN 1357178 T 03-07-200								
DE 19957299 A 21-06-2001 AU 2662601 A 12-06-2000 WO 0141328 A 07-06-2000 EP 1234389 A 28-08-2000 AU 7557400 A 10-05-2000 CN 1327698 T 19-12-2000 DE 19917061 A 02-11-2000 WO 0064069 A 26-10-2000 DE 19909299 A 21-09-2000 WO 0052846 A 08-09-2000 WO 0065748 A 02-11-2000 AU 4633800 A 10-11-2000 CN 1357178 T 03-07-2000	US	5898925	Α .	27-04-1999	AT AU CN DE DE EP WO JP	205341 682112 2410495 1128604 69522527 69522527 0709015 9531879 9504153 960118	T B A B D T A A T A	12-11-1995 15-09-2001 18-09-1997 05-12-1995 07-08-1996 11-10-2001 25-04-2002 01-05-1996 23-11-1995 22-04-1997 08-03-1996 23-11-1999
W0 0141328 A 07-06-200 EP 1234389 A 28-08-200 AU 4633800 A 10-11-2000 W0 0065748 A 02-11-2000 AU 4633800 A 10-11-2000 CN 1357178 T 03-07-2000 CN 1357178 T 03-07-2000 CN 1357178 T	EP	0977371	A	02-02-2000	NO	NE		,
AU 7557400 A 10-05-200 CN 1327698 T 19-12-200 WO 0126406 A 12-04-200 DE 19917061 A 02-11-2000 WO 0064069 A 26-10-200 DE 19909299 A 21-09-2000 WO 0052846 A 08-09-200 WO 0065748 A 02-11-2000 AU 4633800 A 10-11-2000 CN 1357178 T 03-07-2000	DE	19957299	A	21-06-2001	WO	0141328	Α	12-06-2001 07-06-2001 28-08-2002
DE 19909299 A 21-09-2000 WO 0052846 A 08-09-2000 WO 0065748 A 02-11-2000 AU 4633800 A 10-11-2000 CN 1357178 T 03-07-2000	EP	1139685	Α	04-10-2001	AU CN	7557400 1327698	A T	20-04-2001 10-05-2001 19-12-2001 12-04-2001
WO 0065748 A 02-11-2000 AU 4633800 A 10-11-200 CN 1357178 T 03-07-200	DE	19917061	Α	02-11-2000	WO	0064069	Α .	26-10-2000
CN 1357178 T 03-07-206	DE	19909299	Α	21-09-2000	WO	0052846	Α	08-09-2000
	WO	0065748	Α	02-11-2000	CN	1357178	T	10-11-2000 03-07-2002 23-01-2002

Electronic Acknowledgement Receipt						
EFS ID:	9322395					
Application Number:	10917968					
International Application Number:						
Confirmation Number:	3609					
Title of Invention:	Power control in a wireless communication system					
First Named Inventor/Applicant Name:	Nicholas William Anderson					
Customer Number:	22242					
Filer:	Steven Glen Parmelee/Helen Donegan					
Filer Authorized By:	Steven Glen Parmelee					
Attorney Docket Number:	9147-96606-US (04-0108)					
Receipt Date:	27-JAN-2011					
Filing Date:	12-AUG-2004					
Time Stamp:	16:37:02					
Application Type:	Utility under 35 USC 111(a)					

Payment information:

Submitted with Payment no

File Listing:

Number	Document Description	File Name	Message Digest	Part /.zip	Pages (if appl.)
1	Transmittal Letter	96606_2nd_Supplemental_IDS	60032	no	2
'	Transmittal Ectter	_Transmittal_1.PDF	5da5b8d622ab340b2db98616bcc437b7de 641f54		

Warnings:

Information:

2	Information Disclosure Statement (IDS)	96606_IDS_Form_01272011.	612299	no	4	
_	Filed (SB/08)	pdf	363c3f239966b4bf2e96b474cf9cdc04ec74 e8cb	110	·	
Warnings:						
Information:						
			896656			
3	Foreign Reference	EP1367740_1.PDF	de326376d157757c93d4e3cf241e24c2637 a694b	no	16	
Warnings:						
Information:						
4	Foreign Reference	WO0184740_1.PDF	1957006	no	50	
4	Foreign Reference	WO0164740_1.FDF	863e266a9c749f0d32f2435c438b2f0434bb e134	110	30	
Warnings:						
Information:						
5	NPL Documents	96606_NPL1_1.PDF	295033	no	7	
3	Wi E Documents	90000_141 E1_1.1 D1	66a788865d866ff7f03bbf2c51596c6e953a 0ae7	110	,	
Warnings:	Warnings:					
Information:	Information:					
		Total Files Size (in bytes)	38	21026		

This Acknowledgement Receipt evidences receipt on the noted date by the USPTO of the indicated documents, characterized by the applicant, and including page counts, where applicable. It serves as evidence of receipt similar to a Post Card, as described in MPEP 503.

New Applications Under 35 U.S.C. 111

If a new application is being filed and the application includes the necessary components for a filing date (see 37 CFR 1.53(b)-(d) and MPEP 506), a Filing Receipt (37 CFR 1.54) will be issued in due course and the date shown on this Acknowledgement Receipt will establish the filing date of the application.

National Stage of an International Application under 35 U.S.C. 371

If a timely submission to enter the national stage of an international application is compliant with the conditions of 35 U.S.C. 371 and other applicable requirements a Form PCT/DO/EO/903 indicating acceptance of the application as a national stage submission under 35 U.S.C. 371 will be issued in addition to the Filing Receipt, in due course.

New International Application Filed with the USPTO as a Receiving Office

If a new international application is being filed and the international application includes the necessary components for an international filing date (see PCT Article 11 and MPEP 1810), a Notification of the International Application Number and of the International Filing Date (Form PCT/RO/105) will be issued in due course, subject to prescriptions concerning national security, and the date shown on this Acknowledgement Receipt will establish the international filing date of the application.

IN THE UNITED STATES PATENT AND TRADEMARK OFFICE

Application No.	10/917,968) Confirmation No. 2000
Filed:	August 12, 2004) Confirmation No. 3609)
Applicant: Nic.	holas William Anderson)) This Second Supplemental Information
	NTROL IN A WIRELESS CATION SYSTEM) This Second Supplemental information) Disclosure Statement Transmittal was) electronically filed on January 27, 2011) using the USPTO's EFS-Web.
Art Unit:	2618)
Examiner:	Dominic E. Rego)
Attorney Docket:	9147-96606-US (04-0108) S04B4005US00)))
Customer No.:	22242)
Commissioner for P. O. Box 1450 Alexandria, Virgin		

SECOND SUPPLEMENTAL INFORMATION DISCLOSURE STATEMENT TRANSMITTAL

Sir:

Pursuant to the duty of disclosure under 37 C.F.R. § 1.56, and in accordance with MPEP § 601 and 37 C.F.R. §§ 1.97 and 1.98, Applicants and the undersigned attorney bring the information listed on Form PTO/SB/08a, filed concurrently herewith, to the attention of the Examiner.

The references cited in this Information Disclosure Statement were cited in A European Search Report (European Application No. 10185576.5-1246) which issued on December 2, 2010, a copy of which is attached.

Pursuant to 37 C.F.R. § 1.97(h), the filing of this Information Disclosure Statement shall not be construed to be an admission that the information cited in the U. S. Patent Application No. 10/917,968 Attorney Docket No. 9147-96606-US (04-0108)

statement is, or is considered to be, material to patentability as defined in 37 C.F.R. § 1.56(b).

The Commissioner is hereby authorized to charge any additional fees which may be required with respect to this communication, or credit any overpayment, to Deposit Account No. 06-1135.

Respectfully submitted,

FITCH, EVEN, TABIN & FLANNERY

Dated:

d: 7011

Steven G. Parmelee Registration No. 28,790

120 South LaSalle Street, Suite 1600 Chicago, Illinois 606033406 Telephone (312) 577-7000 Facsimile (312) 577-7007

IN THE UNITED STATES PATENT AND TRADEMARK OFFICE

Application No.	10/917,968) Confirmation No 2600
Filed:	August 12, 2004) Confirmation No.3609
Applicants:	Nicholas William Anderson) This Response to Notification of Non-
Title: POWER CONTROL IN A WIRELESS COMMUNICATION SYSTEM		Compliant Appeal Brief was electronically filed on December 17, 2010 using EFS-Web.
Art Unit:	2618)
Examiner:	Dominic E. Rego)))
Attorney Docket:	9147-96606 (04-0108) S05B4005US00)))
Customer No.:	22242	<i>)</i>)
Mail Stop AMENDA Commissioner for P. O. Box 1450 Alexandria, Virgin	Patents	

RESPONSE TO NOTIFICATION OF NON-COMPLIANT APPEAL BRIEF

Sir:

Pursuant to a Notice of Non-Compliant Appeal Brief as mailed on December 10, 2010 in the above-captioned matter, the Applicant's Appeal Brief was faulted as not containing a correct copy of the appealed claims appendix of that document. In particular, the Notification identified Claim 26 as missing the word "and" at a particular location therein. The Notification then indicated that, "an entire brief is not required, only the corrected section."

We hereby submit a Substitute Claims Appendix with Claim 26 now including the identified "and."

Respectfully submitted,

Fitch, Even, Tabin & Flannery

Date: _	December 17, 2010	By:	
		Steven G. Parmelee	
		Registration No. 28,790	

120 S. LaSalle Street, Suite 1600 Chicago, IL 60603-3406

Telephone: (312) 577-7000 Facsimile: (312) 577-7007

(8) Claims Appendix

1. A method of power control in a radio communication system, the method comprising, at a remote transceiver:

determining a path loss for a radio channel between a base station and the a-remote transceiver; and

on a shared physical channel used to carry allocation and scheduling information from the base station to the remote transceiver, receiving an allocation of a scheduled uplink transmission resource and transmit power control (TPC) command; and

calculating at the remote transceiver, a transmit power level for transmission by the remote transceiver on the scheduled uplink transmission resource based upon the path loss and the TPC command.

- 2. The method of power control of claim 1, the method further comprising transmitting an uplink signal at the calculated transmit power level.
- 3. The method of power control of claim 1, wherein determining the path loss includes: receiving a downlink signal transmitted from the base station, wherein the downlink signal signals a transmitted power level of the downlink signal; and measuring a received power level of the downlink signal.
- 4. The method of power control of claim 3, wherein determining the path loss further includes computing a difference between the signaled transmit power level and the measured received power level.
- 7. The method of power control of claim 2, wherein the calculated transmit power level is based on a spreading factor parameter.
- 8. The method of power control of claim 2, wherein the calculated transmit power level is based on parameters associated with a selected transport format.

- U.S. Patent Application No. 10/917,968 Attorney Docket No. 9147-96606-US (04-0108) SUBSTITUTE CLAIMS APPENDIX dated December 17, 2010 Reply to Notification of Non-Compliant Appeal Brief dated December 10, 2010
- 15. The power control method of claim 1, further comprising calculating a transmit power level for transmission by the remote transceiver on the scheduled uplink transmission resource based on the path loss and an accumulated TPC command.
- 16. The power control method of claim 15, further comprising receiving a signal from the base station for instructing the remote transmitter to utilize only the accumulated TPC commands when deriving the calculated transmit power level, thereby disabling use of open loop power control and enabling use of closed loop power control only.
- 17. The power control method of claim 15, further comprising receiving a signal from the base station for instructing the remote transmitter to disregard the accumulated TPC command when deriving the calculated transmit power level, thereby enabling use of open loop power control only and disabling use of closed loop power control.
- 26. A remote transceiver for a cellular communication system, the remote transceiver having a computer program stored therein and further for supporting power control in a radio communication system, the computer program comprising instructions for:

determining a path loss for a radio channel between a base station and the remote transceiver;

on a shared physical channel used to carry allocation and scheduling information from the base station to the remote transceiver, receiving an allocation of a scheduled uplink transmission resource and a transmit power control (TPC) command; and

calculating a transmit power level for the remote transceiver based on the path loss and an accumulated TPC command.

28. The remote transceiver of claim 26, wherein determining the path loss includes:

receiving a downlink signal transmitted from the base station, wherein the
downlink signal signals a transmitted power level of the downlink signal; and

U.S. Patent Application No. 10/917,968 Attorney Docket No. 9147-96606-US (04-0108) SUBSTITUTE CLAIMS APPENDIX dated December 17, 2010 Reply to Notification of Non-Compliant Appeal Brief dated December 10, 2010

measuring a received power level of the downlink signal.

- 30. The remote transceiver of claim 26, the computer program further comprising instructions for receiving a signal from the base station for instructing the remote transmitter to utilize the accumulated TPC command only when calculating the transmit power level, thereby disabling use of open loop power control and enabling use of closed loop power control only.
- 31. The remote transceiver of claim 26, the computer program further comprising instructions for receiving a signal from the base station for instructing the remote transmitter to disregard the accumulated TPC command when calculating the transmit power level, thereby disabling use of closed loop power control and enabling use of open loop power control only.
- 32. The remote transceiver of claim 26, the computer program further comprising instructions for transmitting an uplink signal from the remote transceiver at the calculated transmit power level.
- 33. The remote transceiver of claim 26, wherein calculating the transmit power level is additionally based on a spreading factor parameter.
- 34. The remote transceiver of claim 26, wherein calculating the transmit power level is additionally based on parameters associated with a selected transport format.
- 43. A method of power control in a radio communications system, the method comprising, at a base station:

on a shared physical channel used to carry allocation and scheduling information from the base station to a remote transceiver, sending an allocation of a scheduled uplink transmission resource and transmit power control (TPC) command; and receiving an uplink signal from the remote transceiver at a

U.S. Patent Application No. 10/917,968 Attorney Docket No. 9147-96606-US (04-0108) SUBSTITUTE CLAIMS APPENDIX dated December 17, 2010 Reply to Notification of Non-Compliant Appeal Brief dated December 10, 2010

calculated transmit power level based on a path loss and the TPC command.

- 44. The power control method of claim 43, further comprising sending a signal to the remote transceiver for instructing the remote transmitter to utilize only the accumulated TPC commands when deriving the calculated transmit power level, thereby instructing the remote transmitter to disable use of open loop power control and enable use of closed loop power control only.
- 45. The power control method of claim 43, further comprising sending a signal from the base station to the remote transceiver for instructing the remote transmitter to disregard the accumulated TPC command when deriving the calculated transmit power level, thereby instructing the remote transmitter to enable use of open loop power control only and disable use of closed loop power control.
- 46. A base station for a cellular communication system, the base station having a computer program stored therein and further for controlling power in a radio communication system, the computer program comprising instructions for:

on a shared physical channel used to carry allocation and scheduling information from the base station to the remote transceiver, sending an allocation of a scheduled uplink transmission resource and a transmit power control (TPC) command; and

receiving an uplink signal from the remote transceiver at a calculated transmit power level based on a path loss and the TPC command.

47. The base station of claim 46, the computer program further comprising instructions for sending a signal to the remote transceiver for instructing the remote transmitter to utilize only the TPC commands when deriving the calculated transmit power level, thereby instructing the remote transmitter to disable use of open loop power control and enable use of closed loop power control only.

- U.S. Patent Application No. 10/917,968 Attorney Docket No. 9147-96606-US (04-0108) SUBSTITUTE CLAIMS APPENDIX dated December 17, 2010 Reply to Notification of Non-Compliant Appeal Brief dated December 10, 2010
- 48. The base station of claim 46, the computer program further comprising instructions for sending a signal from the base station to the remote transceiver for instructing the remote transmitter to disregard the TPC commands when deriving the calculated transmit power level, thereby instructing the remote transmitter to enable use of open loop power control only and disable use of closed loop power control.
- 49. A remote transceiver for supporting power control in a radio communication system, the remote transceiver comprising:

a signal processor for determining a path loss for a radio channel between a base station and the remote transceiver; and

a receiver arranged to receive, on a shared physical channel used to carry allocation and scheduling information from the base station, an allocation of a scheduled uplink transmission resource and transmit power control (TPC) command; wherein the signal processor is arranged to calculate a transmit power level for transmission by the remote transceiver on the scheduled uplink transmission resource based upon the path loss and the TPC command.

50. A base station for supporting power control in a radio communication system, the base station comprising:

a transmitter arranged to transmit, on a shared physical channel used to carry allocation and scheduling information, to a remote transceiver, an allocation of a scheduled uplink transmission resource and transmit power control (TPC) command; and

a receiver arranged to receive an uplink signal from the remote transceiver at a calculated transmit power level based on a path loss and the TPC command.

Electronic Acknowledgement Receipt			
EFS ID:	9064695		
Application Number:	10917968		
International Application Number:			
Confirmation Number:	3609		
Title of Invention:	Power control in a wireless communication system		
First Named Inventor/Applicant Name:	Nicholas William Anderson		
Customer Number:	22242		
Filer:	Steven Glen Parmelee/Helen Donegan		
Filer Authorized By:	Steven Glen Parmelee		
Attorney Docket Number:	9147-96606-US (04-0108)		
Receipt Date:	17-DEC-2010		
Filing Date:	12-AUG-2004		
Time Stamp:	16:08:30		
Application Type:	Utility under 35 USC 111(a)		

Payment information:

File Listing:

				Part /.zip	(if appl.)
1	Notice of Appeal Filed	96606_Response_to_Notificati on_of_NonCompliant_Appeal_ Brief.PDF	77729 9517e28baa35ef0d74fa9d1dc3704118939 3d9c4	no	6

Warnings:

Information:

This Acknowledgement Receipt evidences receipt on the noted date by the USPTO of the indicated documents, characterized by the applicant, and including page counts, where applicable. It serves as evidence of receipt similar to a Post Card, as described in MPEP 503.

New Applications Under 35 U.S.C. 111

If a new application is being filed and the application includes the necessary components for a filing date (see 37 CFR 1.53(b)-(d) and MPEP 506), a Filing Receipt (37 CFR 1.54) will be issued in due course and the date shown on this Acknowledgement Receipt will establish the filing date of the application.

National Stage of an International Application under 35 U.S.C. 371

If a timely submission to enter the national stage of an international application is compliant with the conditions of 35 U.S.C. 371 and other applicable requirements a Form PCT/DO/EO/903 indicating acceptance of the application as a national stage submission under 35 U.S.C. 371 will be issued in addition to the Filing Receipt, in due course.

New International Application Filed with the USPTO as a Receiving Office

If a new international application is being filed and the international application includes the necessary components for an international filing date (see PCT Article 11 and MPEP 1810), a Notification of the International Application Number and of the International Filing Date (Form PCT/RO/105) will be issued in due course, subject to prescriptions concerning national security, and the date shown on this Acknowledgement Receipt will establish the international filing date of the application.



United States Patent and Trademark Office

UNITED STATES DEPARTMENT OF COMMERCE United States Patent and Trademark Office Address: COMMISSIONER FOR PATENTS P.O. Box 1450 Alexandria, Virginia 22313-1450 www.usplo.gov

APPLICATION NO.	F	ILING DATE	FIRST NAMED INVENTOR	ATTORNEY DOCKET NO.	CONFIRMATION NO.
10/917,968 08/12/2004		Nicholas William Anderson	9147-96606-US (04-0108)	3609	
22242	7590	12/10/2010		EXAM	INER
FITCH EVE	·	IN & FLANNERY			
SUITE 1600	LITOILL	DE GIRCEI		ART UNIT	PAPER NUMBER
CHICAGO,	IL 6060	3-3406			-

DATE MAILED: 12/10/2010

Please find below and/or attached an Office communication concerning this application or proceeding.

Application No. Applicant(s) Notification of Non-Compliant Appeal Brief 10/917.968 Anderson (37 CFR 41.37) Examiner Art Unit 2618 Rego --The MAILING DATE of this communication appears on the cover sheet with the correspondence address--The Appeal Brief filed on 03 December 2010 is defective for failure to comply with one or more provisions of 37 CFR 41.37. To avoid dismissal of the appeal, applicant must file anamended brief or other appropriate correction (see MPEP 1205.03) within ONE MONTH or THIRTY DAYS from the mailing date of this Notification, whichever is longer. EXTENSIONS OF THIS TIME PERIOD MAY BE GRANTED UNDER 37 CFR 1.136. The brief does not contain the items required under 37 CFR 41.37(c), or the items are not under the proper heading or in the proper order. 2. The brief does not contain a statement of the status of all claims, (e.g., rejected, allowed, withdrawn, objected to, canceled), or does not identify the appealed claims (37 CFR 41.37(c)(1)(iii)). At least one amendment has been filed subsequent to the final rejection, and the brief does not contain a statement of the status of each such amendment (37 CFR 41.37(c)(1)(iv)). (a) The brief does not contain a concise explanation of the subject matter defined in each of the independent claims involved in the appeal, referring to the specification by page and line number and to the drawings, if any, by reference characters; and/or (b) the brief fails to: (1) identify, for each independent claim involved in the appeal and for each dependent claim argued separately, every means plus function and step plus function under 35 U.S.C. 112, sixth paragraph, and/or (2) set forth the structure, material, or acts described in the specification as corresponding to each claimed function with reference to the specification by page and line number, and to the drawings, if any, by reference characters (37 CFR 41.37(c)(1)(v)). The brief does not contain a concise statement of each ground of rejection presented for review (37 CFR 41.37(c)(1)(vi)) The brief does not present an argument under a separate heading for each ground of rejection on appeal (37 CFR 41.37(c)(1)(vii)). 7. The brief does not contain a correct copy of the appealed claims as an appendix thereto (37 CFR 41.37(c)(1)(viii)). 8. □ The brief does not contain copies of the evidence submitted under 37 CFR 1.130, 1.131, or 1.132 or of any other evidence entered by the examiner and relied upon by appellant in the appeal, along with a statement setting forth where in the record that evidence was entered by the examiner, as an appendix thereto (37 CFR 41.37(c)(1)(ix)). The brief does not contain copies of the decisions rendered by a court or the Board in the proceeding identified in the Related Appeals and Interferences section of the brief as an appendix thereto (37 CFR 41.37(c)(1)(x)). 10.🖂 Other (including any explanation in support of the above items): 7. Claim 26 is missing the word (and) at the end of the 3rd paragraph as amendment on 12/03/10 filed with the Appeal Brief. An entire brief is not required, only the corrected section. Gloria Henderson, Paralegal 571-272-4616 Supervisory Paralegal: D. Perry 571-272-9797

IN THE UNITED STATES PATENT AND TRADEMARK OFFICE BEFORE THE BOARD OF PATENT APPEALS AND INTERFERENCES

Application No. 10/917,968		917,968)		
Filed:	August 12, 2004)		
Applicants:	Nich	olas William Anderson) This Appeal Brief was electronically filed		
		ER CONTROL IN A WIRELESS MUNICATION SYSTEM	on December 3, 2010 using EFS-Web.		
Art Unit:	2618)		
Examiner:	Dom	inic E. Rego))		
Attorney Doc	ket:	9147-96606-US (04-0108) S05B4005US00)))		
Customer No	.:	22242	,)		

Mail Stop APPEAL BRIEF -- PATENTS Commissioner for Patents P. O. Box 1450 Alexandria, Virginia 22313-1450

APPEAL BRIEF

Sir:

Pursuant to 37 C.F.R. § 41.37, the Applicants hereby respectfully submit the following Brief in support of their appeal.

TABLE OF CONTENTS

(1)	Real Party in Interest	3
(2)	Related Appeals and Interferences	3
(3)	Status of Claims	3
(4)	Status of Amendments	3
(5)	Summary of Claimed Subject Matter	4
(6)	Grounds of Rejection to Be Reviewed on Appeal	9
(7)	Argument	10
(8)	Claims Appendix	16
(9)	Evidence Appendix	22
(10)	Related Proceedings Appendix	23

(1) Real Party in Interest

The real party in interest is Wireless Technology Solutions LLC, a corporation having a primary place of business in New York, New York.

(2) Related Appeals and Interferences

There are no related appeals or interferences known to appellant, the appellant's legal representative, or assignee that will directly affect, or be directly affected by or have a bearing on the Board's decision in the pending appeal.

(3) Status of Claims

Claims 1-4, 7, 8, 15-17, 26, 28, 30-34, and 43-50 are pending and presently stand at least twice and finally rejected and constitute the subject matter of this appeal.

(4) Status of Amendments

No post-final amendments have been submitted.

(5) <u>Summary of Claimed Subject Matter</u>

A concise explanation of this subject matter appears as follows in the form of claim subject matter maps with corresponding references to the specification by paragraph numbering and to the drawings by figure number and reference characters where applicable.¹

Independent Claim 1

Reference Characters Specification Paragraph Numbers Figure Numbers A method of power control in a radio communication system, the FIGS. 1-4 Paragraph 0025 method comprising, at a remote transceiver (140): determining (230, 432) a path loss for a radio channel between a FIGS. 2, 4 Paragraph 0025, 0063base station (120) and the remote transceiver; and 0066 FIG. 4 on a shared physical channel (416) used to carry allocation and Paragraphs 0033, 0065 scheduling information from the base station to the remote transceiver, receiving an allocation of a scheduled uplink transmission resource (402) and transmit power control (TPC) command (418); FIG. 4 and Paragraphs 0066-0072 calculating (436) at the remote transceiver, a transmit power level for transmission by the remote transceiver on the scheduled uplink transmission resource based upon the path loss and the TPC command.

_

¹ It will be understood that this summarization of the claimed subject matter is, in fact, a "summary" and that the Applicants do not represent or intend that this brief presentation, or the accompanying references to the drawings and the specification, comprise an exhaustive presentation in this regard. As always, the claims are to be viewed and interpreted in view of the context of the entire specification sans the Abstract.

Independent Claim 26

Reference Characters	Specification Paragraph Numbers Figure Numbers
A remote transceiver (140) for a cellular communication system, the having a computer program stored therein and further for supporting power control in a radio communication system, the computer program comprising instructions for:	FIGS. 1-4 Paragraph 0024, 0025
determining (230, 432) a path loss for a radio channel between a base station (120) and the remote transceiver;	FIGS. 2, 4 Paragraphs 0063-0066
on a shared physical channel (416) used to carry allocation and scheduling information from the base station to the remote transceiver, receiving an allocation of a scheduled uplink transmission resource (402) and a transmit power control (TPC) command (418); and	FIG. 4 Paragraphs 0033, 0065
calculating (436) a transmit power level for the remote transceiver based on the path loss and an accumulated TPC command.	FIG. 4 Paragraphs 0066-0072

Independent Claim 43

Reference Characters	Specification Paragraph Numbers Figure Numbers	
A method of power control in a radio communications	FIGS. 1-4	
system, the method comprising, at a base station (120):	Paragraph 0025	

U.S. Patent Application No. 10/917,968 Attorney Docket No. 9147-96606-US (04-0108) APPEAL BRIEF dated December 3, 2010 Reply to Office Action/Decision of Primary Examiner of January 8, 2010

Reference Characters	Specification Paragraph Numbers
on a shared physical channel (416) used to carry allocation and scheduling information from the base station to a remote transceiver (140), sending an allocation of a scheduled uplink transmission resource (402) and transmit power control (TPC) command (418);	Figure Numbers FIG. 4 Paragraphs 0025, 0033, 0065
and receiving an uplink signal from the remote transceiver at a calculated (436) transmit power level based on a path loss (230, 432) and the TPC command.	FIGS. 2, 4 Paragraphs 0066-0072

Independent Claim 46

Reference Characters	Specification	
	Paragraph Numbers Figure Numbers	
A base station (120) for a cellular communication system, the base station having a computer program stored therein and further for controlling power in a radio communication system, the computer program comprising instructions for:	FIGS. 1-4 Paragraphs 0024, 0025	
on a shared physical channel (416) used to carry allocation and scheduling information from the base station to the remote transceiver (140), sending an allocation of a scheduled uplink transmission resource (402) and a transmit power control (TPC) command (418);	FIG. 4 Paragraphs 0025, 0033, 0065	

Reference Characters	Specification
	Paragraph Numbers
	Figure Numbers
and	FIGS. 2, 4
receiving an uplink signal from the remote transceiver at a	Paragraphs 0066-0072
calculated (436) transmit power level based on a path loss (230,	
432) and the TPC command.	

Independent Claim 49

Reference Character	Specification Paragraph Numbers Figure Number/
A remote transceiver (140) for supporting power control in a radio communication system, the remote transceiver comprising:	FIGS. 1-4 Paragraph 0025
a signal processor (140) for determining (230, 432) a path loss for a radio channel between a base station (120) and the remote transceiver; and	FIGS. 2, 4 Paragraphs 0024, 0025, 0063-0066
a receiver arranged to receive, on a shared physical channel (416) used to carry allocation and scheduling information from the base station, an allocation of a scheduled uplink transmission resource (402) and transmit power control (TPC) command (418);	FIG. 4 Paragraphs 0033, 0065
wherein the signal processor is arranged to calculate (436) a transmit power level for transmission by the remote transceiver on the scheduled uplink transmission resource based upon the path loss and the TPC command.	FIG. 4 Paragraphs 0024, 0066- 0072

Independent Claim 50

U.S. Patent Application No. 10/917,968 Attorney Docket No. 9147-96606-US (04-0108) APPEAL BRIEF dated December 3, 2010 Reply to Office Action/Decision of Primary Examiner of January 8, 2010

Reference Characters	Specification Paragraph Numbers Figure Numbers
A base station (120) for supporting power control in a radio communication system, the base station comprising:	FIGS. 1-4 Paragraph 0025
a transmitter (120) arranged to transmit, on a shared physical channel (416) used to carry allocation and scheduling information, to a remote transceiver (140), an allocation of a scheduled uplink transmission resource (402) and transmit power control (TPC) command (418);	FIG. 4 Paragraphs 0025, 0033, 0065
and a receiver (120) arranged to receive an uplink signal from the remote transceiver at a calculated (436) transmit power level based on a path loss (230, 432) and the TPC command.	FIGS. 2, 4 Paragraphs 0066-0072

(6) Grounds of Rejection to be Reviewed on Appeal

Claim 26 was objected to. Claims 26, 28, 30-34, and 46-48 are rejected under 35 U.S.C. 101. Claims 26, 28, 30-34, and 46-48 are rejected under 35 U.S.C. § 112, first paragraph. Claims 1-4, 7, 15, 26, 28, 32, 33, 43, 46, 49, and 50 were rejected under 35 U.S.C. 103(a) as being unpatentable over Zeira et al. (International Publication Number #WO 00/57574) ("Zeira") in view of Chen et al. (US Pub. No. 2005/0025056) ("Chen") and further in view of Van Lieshout et al. (US Pub. No. 2001/0036823) ("Lieshout").

(7) Argument

Objections

The Examiner noted a informality in claim 26. We agree with the Examiner's observation and we have submitted a post-final amendment and response to cure this informality. This post-final amendment was submitted simultaneously with this Appeal Brief and hence we do not know the present status of this amendment. For purposes of this Brief we presume entry of that amendment.

Rejections under 35 U.S.C. § 112, first paragraph

Claims 26, 28, 30-34, and 46-48 were rejected under 35 U.S.C. § 112, first paragraph. The Examiner's specific concern is expressed as follows²:

Regarding claims 26

and 46, Applicant recites the limitations "A remote transceiver or A base station for a cellular communication system, the remote transceiver or the base station having a computer program stored therein" is not disclose in the Specification.

Paragraph 0024 of our specification as originally filed, however, reads as follows:

[0024] Some portions of the detailed description which follows are presented in terms of procedures, steps, logic blocks, processing, and other symbolic representations of operations on data bits that can be performed on computer memory. A procedure, computer executed step, logic block, process etc., are here conceived to be a self-consistent sequence of steps or instructions leading to a desired result. The steps are those utilizing physical manipulations of physical quantities. These quantities can take the form of electrical, magnetic, or radio signals capable of being stored, transferred, combined, compared, and otherwise manipulated in a computer system. These signals may be referred to at times as bits, values, elements, symbols, characters, terms, numbers, or the like. Each step may be performed by hardware, software, firmware, or combinations thereof.

_

² Final Rejection at page 3, section 5.

Accordingly, we respectfully observe that all of the steps described in the specification, whether described as being carried out by a base station or by the remote transceiver, have been specifically presented as being doable via a corresponding computer system, computer memory, hardware, firmware, and/or computer execution. We therefore submit that the specification provides more than sufficient support for the reference in these claims to the execution of the described steps via a computer program that is stored at one or the other of the base station and remote transceiver.

Rejections under 35 U.S.C. § 101

Claims 26, 28, 30-34, and 46-48 were rejected under 35 U.S.C. 101.

Independent claim 26 begins as follows:

"A remote transceiver for a cellular communication system, the remote transceiver having a computer program stored therein and further for supporting power control in a radio communication system, the computer program comprising instructions for:"

In turn, independent claim 46 begins as follows:

"A base station for a cellular communication system, the base station having a computer program stored therein and further for controlling power in a radio communication system, the computer program comprising instructions for:"

The Examiner expresses the basis for this rejection as follows³:

³ Final Rejection at page 2, section 3.

Claims 26,28,30-34 and 46-48 recite "A remote transceiver or A base station for a cellular communication system, the remote transceiver or the base station having a computer program stored therein". In the specification, paragraph 0026, recites "A procedure, computer executed step, logic block, process etc., are here conceived to be a self-consistent sequence of steps or instructions leading to a desired result. The steps are those utilizing physical manipulations of physical quantities. These quantities can take the form of electrical, magnetic, or radio signals capable of being stored, transferred, combined, compared, and otherwise manipulated in a computer system.

These signals may be referred to at times as bits, values, elements, symbols, characters, terms, numbers, or the like". So treating claim 26-39 and 46-48 as a whole, it is effectively claiming a signal. Signal does not within any of the statutory categories, thus, not statutory (See MPEP 2100, In re Nuitjen, Docket no. 2006-1371 (Fed. Cir. Sept 20, 2007)(slip. Op. at 18)). Applicant is advised to delete the above underlying part from the specification because of "claiming signals".

With all due respect, the Examiner's analysis is flawed and does not represent an appropriate approach under 35 U.S.C. 101. The simple fact is that none of these claims are process claims but rather are claims to a manufacture or machine (with independent claim 26 comprising a "remote transceiver" and independent claim 46 comprising a "base station"). Just as clearly these claims are not, as suggested by the Examiner, nothing more than effective surrogates for "signals" that are not, in and of themselves, suitable subject matter under 35 U.S.C. 101.

Accordingly, and with all due respect, these claims readily pass muster under 35 U.S.C. 101.

Rejections under 35 U.S.C. § 102(b)

Not applicable

Rejections under 35 U.S.C. § 103(a)

Claims 1-4, 7, 15, 26, 28, 32, 33, 43, 46, 49, and 50 were rejected under 35 U.S.C. 103(a) as being unpatentable over Zeira in view of Chen and further in view of Van Lieshout. All of our independent claims (1, 26, 43, 46, 49, and 50) can be treated as a single group for purposes of this appeal.

Simply put, the Van Lieshout reference does not teach allocating a scheduled uplink transmission resource and TCP command on a shared physical channel that is also used to carry allocation and scheduling information from a base station to a remote transceiver.

Our claim 1, for example, specifies that a remote transceiver receives "an allocation of a scheduled uplink transmission resource and transmit power control (TPC) command" on "a shared physical channel used to carry allocation and scheduling information from the base station to the remote transceiver." The Examiner agrees that neither Zeira nor Chen disclose such a thing. The Examiner then seeks to rely upon the Van Lieshout reference to supplant this missing content.

The Examiner's specific interpretation of Van Lieshout reads as follows:

However, Van Lieshout teaches on a shared physical channel (shared radio channel) used to carry allocation and scheduling information (Para. 0006, Van Lieshout teaches since the DRNC is in charge of scheduling how data is multiplexed in a frame on the shared radio channel and allocating particular radio resources, such as channelization codes and associated spreading factors, the DRNC can convey to the mobile radio, using the transport format indicator, these types of specific details to allow the mobile radio unit to decode information sent over the shared radio channel).

Van Lieshout's paragraph 0006 as relied upon by the Examiner reads as follows:

[0006] In one example implementation of the present invention, a computer-generated data signal, (e.g., generated in a computer in the DRNC), is transported on a separate transport bearer between the DRNC and the base station having a particular format. A frame number field includes a specific frame number identifying a frame on the shared

radio channel. A transport format indicator field includes information relating to a particular radio channel resource in the corresponding frame. In one example implementation, the transport format indicator field includes an index to a transport format table previously stored in the mobile radio unit. In other words, the index addresses particular entries in the look-up table so the mobile can retrieve certain information that will allow it to receive and decode information intended for that mobile radio unit on the shared radio channel. For example, since the DRNC is in charge of scheduling how data is multiplexed in a frame on the shared radio channel and allocating particular radio resources, such as channelization codes and associated spreading factors, the DRNC can convey to the mobile radio, using the transport format indicator, these types of specific details to allow the mobile radio unit to decode information sent over the shared radio channel.

We acknowledge that Van Lieshout does refer to a "shared radio channel" in this paragraph. This shared radio channel, however, does *not* convey allocation and scheduling information. Instead, as Van Lieshout discloses elsewhere in his specification, Van Lieshout uses a dedicated (and *non-shared*) downlink channel to convey downlink information of this sort. Van Lieshout further discloses that this dedicated non-shared downlink channel is used to convey such information as relates to downlink (and not uplink) shared resources.

Our claim 1, however, specifies, "on a shared physical channel used to carry allocation and scheduling information from the base station to the remote transceiver, receiving an allocation of a scheduled uplink transmission resource and transmit power control (TPC) command." In making his rejection, the Examiner misses the point that Van Lieshout discloses sending his allocation and scheduling information to a transceiver on a downlink *dedicated* (and hence not shared) channel, with his follow-on data (which is distinctly not the allocation and

scheduling information) then being sent on a *downlink* shared channel. As a result, Van Lieshout plainly and wholly fails to teach sending uplink allocation and scheduling information on a shared channel as specified by our claims.

Our dependent claims 2-4, 7, 15, 28, 32, 33, and 43 are all ultimately dependent upon one of the independent claims shown above to be allowable. While we believe that other arguments are available to highlight the allowable subject matter presented in various ones of these dependent claims, we also believe that the comments set forth herein regarding allowability of the independent claims are sufficiently compelling to warrant present exclusion of such additional points for the sake of brevity and expedited consideration.

Accordingly we respectfully seek reversal of the Examiner's rejections of claims 1-4, 7, 8, 15-17, 26, 28, 30-34, and 43-50.

Respectfully submitted,

FITCH, EVEN, TABIN & FLANNERY

Dated: December 3, 2010

Steven G. Parmelee Registration No. 28,790

120 South LaSalle Street, Suite 1600 Chicago, Illinois 60603-3406 Telephone (312) 577-7000 Facsimile (312) 577-7007 510116

(8) Claims Appendix

1. A method of power control in a radio communication system, the method comprising, at a remote transceiver:

determining a path loss for a radio channel between a base station and the a-remote transceiver; and

on a shared physical channel used to carry allocation and scheduling information from the base station to the remote transceiver, receiving an allocation of a scheduled uplink transmission resource and transmit power control (TPC) command; and

calculating at the remote transceiver, a transmit power level for transmission by the remote transceiver on the scheduled uplink transmission resource based upon the path loss and the TPC command.

- 2. The method of power control of claim 1, the method further comprising transmitting an uplink signal at the calculated transmit power level.
- 3. The method of power control of claim 1, wherein determining the path loss includes: receiving a downlink signal transmitted from the base station, wherein the downlink signal signals a transmitted power level of the downlink signal; and measuring a received power level of the downlink signal.
- 4. The method of power control of claim 3, wherein determining the path loss further includes computing a difference between the signaled transmit power level and the measured received power level.
- 7. The method of power control of claim 2, wherein the calculated transmit power level is based on a spreading factor parameter.

- 8. The method of power control of claim 2, wherein the calculated transmit power level is based on parameters associated with a selected transport format.
- 15. The power control method of claim 1, further comprising calculating a transmit power level for transmission by the remote transceiver on the scheduled uplink transmission resource based on the path loss and an accumulated TPC command.
- 16. The power control method of claim 15, further comprising receiving a signal from the base station for instructing the remote transmitter to utilize only the accumulated TPC commands when deriving the calculated transmit power level, thereby disabling use of open loop power control and enabling use of closed loop power control only.
- 17. The power control method of claim 15, further comprising receiving a signal from the base station for instructing the remote transmitter to disregard the accumulated TPC command when deriving the calculated transmit power level, thereby enabling use of open loop power control only and disabling use of closed loop power control.
- 26. A remote transceiver for a cellular communication system, the remote transceiver having a computer program stored therein and further for supporting power control in a radio communication system, the computer program comprising instructions for:

determining a path loss for a radio channel between a base station and the remote transceiver;

on a shared physical channel used to carry allocation and scheduling information from the base station to the remote transceiver, receiving an allocation of a scheduled uplink transmission resource and a transmit power control (TPC) command;

calculating a transmit power level for the remote transceiver based on the path

loss and an accumulated TPC command.

- 28. The remote transceiver of claim 26, wherein determining the path loss includes: receiving a downlink signal transmitted from the base station, wherein the downlink signal signals a transmitted power level of the downlink signal; and measuring a received power level of the downlink signal.
- 30. The remote transceiver of claim 26, the computer program further comprising instructions for receiving a signal from the base station for instructing the remote transmitter to utilize the accumulated TPC command only when calculating the transmit power level, thereby disabling use of open loop power control and enabling use of closed loop power control only.
- 31. The remote transceiver of claim 26, the computer program further comprising instructions for receiving a signal from the base station for instructing the remote transmitter to disregard the accumulated TPC command when calculating the transmit power level, thereby disabling use of closed loop power control and enabling use of open loop power control only.
- 32. The remote transceiver of claim 26, the computer program further comprising instructions for transmitting an uplink signal from the remote transceiver at the calculated transmit power level.
- 33. The remote transceiver of claim 26, wherein calculating the transmit power level is additionally based on a spreading factor parameter.
- 34. The remote transceiver of claim 26, wherein calculating the transmit power level is additionally based on parameters associated with a selected transport format.
- 43. A method of power control in a radio communications system, the method comprising, at a base station:

on a shared physical channel used to carry allocation and scheduling information from the base station to a remote transceiver, sending an allocation of a scheduled uplink transmission resource and transmit power control (TPC) command; and receiving an uplink signal from the remote transceiver at a calculated transmit power level based on a path loss and the TPC command.

- 44. The power control method of claim 43, further comprising sending a signal to the remote transceiver for instructing the remote transmitter to utilize only the accumulated TPC commands when deriving the calculated transmit power level, thereby instructing the remote transmitter to disable use of open loop power control and enable use of closed loop power control only.
- 45. The power control method of claim 43, further comprising sending a signal from the base station to the remote transceiver for instructing the remote transmitter to disregard the accumulated TPC command when deriving the calculated transmit power level, thereby instructing the remote transmitter to enable use of open loop power control only and disable use of closed loop power control.
- 46. A base station for a cellular communication system, the base station having a computer program stored therein and further for controlling power in a radio communication system, the computer program comprising instructions for:

on a shared physical channel used to carry allocation and scheduling information from the base station to the remote transceiver, sending an allocation of a scheduled uplink transmission resource and a transmit power control (TPC) command; and

receiving an uplink signal from the remote transceiver at a calculated transmit power level based on a path loss and the TPC command.

47. The base station of claim 46, the computer program further comprising instructions for

sending a signal to the remote transceiver for instructing the remote transmitter to utilize only the TPC commands when deriving the calculated transmit power level, thereby instructing the remote transmitter to disable use of open loop power control and enable use of closed loop power control only.

- 48. The base station of claim 46, the computer program further comprising instructions for sending a signal from the base station to the remote transceiver for instructing the remote transmitter to disregard the TPC commands when deriving the calculated transmit power level, thereby instructing the remote transmitter to enable use of open loop power control only and disable use of closed loop power control.
- 49. A remote transceiver for supporting power control in a radio communication system, the remote transceiver comprising:

a signal processor for determining a path loss for a radio channel between a base station and the remote transceiver; and

a receiver arranged to receive, on a shared physical channel used to carry allocation and scheduling information from the base station, an allocation of a scheduled uplink transmission resource and transmit power control (TPC) command; wherein the signal processor is arranged to calculate a transmit power level for transmission by the remote transceiver on the scheduled uplink transmission resource based upon the path loss and the TPC command.

50. A base station for supporting power control in a radio communication system, the base station comprising:

a transmitter arranged to transmit, on a shared physical channel used to carry allocation and scheduling information, to a remote transceiver, an allocation of a scheduled uplink transmission resource and transmit power control (TPC) command; and

a receiver arranged to receive an uplink signal from the remote transceiver at a calculated transmit power level based on a path loss and the TPC command.

(9) Evidence Appendix

None

(10) Related Proceedings Appendix

None

IN THE UNITED STATES PATENT AND TRADEMARK OFFICE

Application No.	10/917,968)
Filed:	August 12, 2004) Confirmation No.3609)
Applicants:	Nicholas William Anderson)
	NTROL IN A WIRELESS CATION SYSTEM	 This Amendment B And Response was electronically filed on December 3, 2010 using EFS-Web.
Art Unit:	2618))
Examiner:	Dominic E. Rego)))
Attorney Docket:	9147-96606 (04-0108) S05B4005US00)))
Customer No.:	22242)
Mail Stop AMENDA Commissioner for		

AMENDMENT B AND RESPONSE

Sir:

P. O. Box 1450

Alexandria, Virginia 22313-1450

Applicants hereby petition under 37 CFR § 1.136(a) for a three-month extension of time in the above-identified application, up to and including December 3, 2010, to make this reply timely.

Please amend the above-identified patent application as follows:

Amendments to the Claims are reflected in the listing of claims beginning on page 2 of this paper; and

Remarks begin on page 8 of this paper.

AMENDMENTS TO THE CLAIMS

This listing of claims will replace all prior versions, and listings, of claims in the application:

Listing of Claims:

1. (Previously Presented): A method of power control in a radio communication system, the method comprising, at a remote transceiver:

determining a path loss for a radio channel between a base station and the remote transceiver; and

on a shared physical channel used to carry allocation and scheduling information from the base station to the remote transceiver, receiving an allocation of a scheduled uplink transmission resource and transmit power control (TPC) command; and

calculating at the remote transceiver, a transmit power level for transmission by the remote transceiver on the scheduled uplink transmission resource based upon the path loss and the TPC command.

- 2. (Previously Presented): The method of power control of claim 1, the method further comprising transmitting an uplink signal at the calculated transmit power level.
- 3. (Original): The method of power control of claim 1, wherein determining the path loss includes:

receiving a downlink signal transmitted from the base station, wherein the downlink signal signals a transmitted power level of the downlink signal; and measuring a received power level of the downlink signal.

4. (Original): The method of power control of claim 3, wherein determining the path loss further includes computing a difference between the signaled transmit power level and the measured received power level.

5-6. (Canceled)

- 7. (Original): The method of power control of claim 2, wherein the calculated transmit power level is based on a spreading factor parameter.
- 8. (Previously Presented): The method of power control of claim 2, wherein the calculated transmit power level is based on parameters associated with a selected transport format.

9.-14. (Canceled)

- 15. (Previously presented): The power control method of claim 1, further comprising calculating a transmit power level for transmission by the remote transceiver on the scheduled uplink transmission resource based on the path loss and an accumulated TPC command.
- 16. (Previously presented): The power control method of claim 15, further comprising receiving a signal from the base station for instructing the remote transmitter to utilize only the accumulated TPC commands when deriving the calculated transmit power level, thereby disabling use of open loop power control and enabling use of closed loop power control only.
- 17. (Previously presented): The power control method of claim 15, further comprising receiving a signal from the base station for instructing the remote transmitter to disregard the accumulated TPC command when deriving the calculated transmit power level, thereby enabling use of open loop power control only and disabling use of closed loop power control.

18-25. (Cancelled)

26. (Currently amended): A remote transceiver for a cellular communication system, the <u>remote</u> <u>transceiver</u> having a computer program stored therein and further for supporting power control in a

radio communication system, the computer program comprising instructions for:

determining a path loss for a radio channel between a base station and
the remote transceiver; and

on a shared physical channel used to carry allocation and scheduling information from the base station to the remote transceiver, receiving an allocation of a scheduled uplink transmission resource and a transmit power control (TPC) command; and

calculating a transmit power level for the remote transceiver based on the path loss and an accumulated TPC command.

- 27. (Cancelled)
- 28. (Previously Presented): The remote transceiver of claim 26, wherein determining the path loss includes:

receiving a downlink signal transmitted from the base station, wherein the downlink signal signals a transmitted power level of the downlink signal; and measuring a received power level of the downlink signal.

- 29. (Cancelled)
- 30. (Previously Presented): The remote transceiver of claim 26, the computer program further comprising instructions for receiving a signal from the base station for instructing the remote transmitter to utilize the accumulated TPC command only when calculating the transmit power level, thereby disabling use of open loop power control and enabling use of closed loop power control only.
- 31. (Previously Presented): The remote transceiver of claim 26, the computer program further comprising instructions for receiving a signal from the base station for instructing the remote transmitter to disregard the accumulated TPC command when calculating the transmit power level, thereby disabling use of closed loop power control and enabling use of open loop power

control only.

- 32. (Previously Presented): The remote transceiver of claim 26, the computer program further comprising instructions for transmitting an uplink signal from the remote transceiver at the calculated transmit power level.
- 33. (Previously Presented): The remote transceiver of claim 26, wherein calculating the transmit power level is additionally based on a spreading factor parameter.
- 34. (Previously Presented): The remote transceiver of claim 26, wherein calculating the transmit power level is additionally based on parameters associated with a selected transport format.
- 35.- 42. (Cancelled)
- 43. (Previously Presented): A method of power control in a radio communications system, the method comprising, at a base station:
- on a shared physical channel used to carry allocation and scheduling information from the base station to a remote transceiver, sending an allocation of a scheduled uplink transmission resource and transmit power control (TPC) command; and
- receiving an uplink signal from the remote transceiver at a calculated transmit power level based on a path loss and the TPC command.
- 44. (Previously presented): The power control method of claim 43, further comprising sending a signal to the remote transceiver for instructing the remote transmitter to utilize only the accumulated TPC commands when deriving the calculated transmit power level, thereby instructing the remote transmitter to disable use of open loop power control and enable use of closed loop power control only.
- 45. (Previously presented): The power control method of claim 43, further comprising sending a

signal from the base station to the remote transceiver for instructing the remote transmitter to disregard the accumulated TPC command when deriving the calculated transmit power level, thereby instructing the remote transmitter to enable use of open loop power control only and disable use of closed loop power control.

46. (Previously Presented): A base station for a cellular communication system, the base station having a computer program stored therein and further for controlling power in a radio communication system, the computer program comprising instructions for:

on a shared physical channel used to carry allocation and scheduling information from the base station to the remote transceiver, sending an allocation of a scheduled uplink transmission resource and a transmit power control (TPC) command; and

receiving an uplink signal from the remote transceiver at a calculated transmit power level based on a path loss and the TPC command.

- 47. (Previously Presented): The base station of claim 46, the computer program further comprising instructions for sending a signal to the remote transceiver for instructing the remote transmitter to utilize only the TPC commands when deriving the calculated transmit power level, thereby instructing the remote transmitter to disable use of open loop power control and enable use of closed loop power control only.
- 48. (Previously Presented): The base station of claim 46, the computer program further comprising instructions for sending a signal from the base station to the remote transceiver for instructing the remote transmitter to disregard the TPC commands when deriving the calculated transmit power level, thereby instructing the remote transmitter to enable use of open loop power control only and disable use of closed loop power control.
- 49. (Previously Presented) A remote transceiver for supporting power control in a radio communication system, the remote transceiver comprising:

a signal processor for determining a path loss for a radio channel between a base station and

the remote transceiver; and

a receiver arranged to receive, on a shared physical channel used to carry allocation and scheduling information from the base station, an allocation of a scheduled uplink transmission resource and transmit power control (TPC) command; wherein the signal processor is arranged to calculate a transmit power level for transmission by the remote transceiver on the scheduled uplink transmission resource based upon the path loss and the TPC command.

50. (Previously Presented) A base station for supporting power control in a radio communication system, the base station comprising:

a transmitter arranged to transmit, on a shared physical channel used to carry allocation and scheduling information, to a remote transceiver, an allocation of a scheduled uplink transmission resource and transmit power control (TPC) command; and

a receiver arranged to receive an uplink signal from the remote transceiver at a calculated transmit power level based on a path loss and the TPC command.

REMARKS

In an Office Communication dated January 8, 2010 as entered in the above-captioned matter, the Examiner noted an informality in claim 26. We agree with the Examiner's observation and submit this post-final amendment to cure this informality. This correction does not raise new substantive issues, will not create a need for a new search, and will place the claims in better condition for allowance and/or appeal.

If there is any other issue that may be resolved, the Examiner is respectfully requested to telephone the undersigned.

Respectfully submitted,

Fitch, Even, Tabin & Flannery

Date: December 3, 2010

sy: ___

Steven G. Parmelee Registration No. 28,790

120 S. LaSalle Street, Suite 1600

Chicago, IL 60603-3406 Telephone: (312) 577-7000

Facsimile: (312) 577-7007

Electronic Patent Application Fee Transmittal						
Application Number:	10917968					
Filing Date:	Date: 12-Aug-2004					
Title of Invention:	Pov	Power control in a wireless communication system				
First Named Inventor/Applicant Name:	Nic	Nicholas William Anderson				
Filer:	Ste	ven Glen Parmelee	/Helen Donega	n		
Attorney Docket Number:	9010/96606 (04-0108)					
Filed as Large Entity	•					
Utility under 35 USC 111(a) Filing Fees						
Description		Fee Code	Quantity	Amount	Sub-Total in USD(\$)	
Basic Filing:						
Pages:						
Claims:						
Miscellaneous-Filing:						
Petition:						
Patent-Appeals-and-Interference:						
Filing a brief in support of an appeal		1402	1	540	540	
Post-Allowance-and-Post-Issuance:						
Extension-of-Time:						

Description	Fee Code	Quantity	Amount	Sub-Total in USD(\$)
Extension - 3 months with \$0 paid	1253	1	1110	1110
Miscellaneous:				
	Total in USD (\$)			1650

Electronic Acknowledgement Receipt				
EFS ID:	8964608			
Application Number:	10917968			
International Application Number:				
Confirmation Number:	3609			
Title of Invention:	Power control in a wireless communication system			
First Named Inventor/Applicant Name:	Nicholas William Anderson			
Customer Number:	22242			
Filer:	Steven Glen Parmelee/Helen Donegan			
Filer Authorized By:	Steven Glen Parmelee			
Attorney Docket Number:	9010/96606 (04-0108)			
Receipt Date:	03-DEC-2010			
Filing Date:	12-AUG-2004			
Time Stamp:	16:04:49			
Application Type:	Utility under 35 USC 111(a)			

Payment information:

Submitted with Payment	yes
Payment Type	Deposit Account
Payment was successfully received in RAM	\$1650
RAM confirmation Number	2390
Deposit Account	061135
Authorized User	

The Director of the USPTO is hereby authorized to charge indicated fees and credit any overpayment as follows:

Charge any Additional Fees required under 37 C.F.R. Section 1.16 (National application filing, search, and examination fees)

Charge any Additional Fees required under 37 C.F.R. Section 1.17 (Patent application and reexamination processing fees)

Charge any Additional Fees required under 37 C.F.R. Section 1.21 (Miscellaneous fees and charges) File Listing: Multi **Document** File Size(Bytes)/ **Pages Document Description File Name** Number **Message Digest** Part /.zip (if appl.) 370578 1 Appeal Brief Filed 96606_Appeal_Brief.pdf 23 no b0a2eca972129f7e36b94d88a936b9090d Warnings: Information: 129074 96606_Amendment_B_and_Re 2 8 yes sponse.pdf e3cbd9d1757e49bc71b0843b820e74c3a5 474291 Multipart Description/PDF files in .zip description **Document Description** Start End Amendment/Argument after Notice of Appeal 1 1 Claims 2 7 8 Applicant Arguments/Remarks Made in an Amendment 8 Warnings: Information: 32094 3 Fee Worksheet (PTO-875) fee-info.pdf 2 no ca660be108b514d5e50029db8ec5abd5a7 6272bd

Total Files Size (in bytes):

Charge any Additional Fees required under 37 C.F.R. Section 1.20 (Post Issuance fees)

Warnings: Information:

531746

This Acknowledgement Receipt evidences receipt on the noted date by the USPTO of the indicated documents, characterized by the applicant, and including page counts, where applicable. It serves as evidence of receipt similar to a Post Card, as described in MPEP 503.

New Applications Under 35 U.S.C. 111

If a new application is being filed and the application includes the necessary components for a filing date (see 37 CFR 1.53(b)-(d) and MPEP 506), a Filing Receipt (37 CFR 1.54) will be issued in due course and the date shown on this Acknowledgement Receipt will establish the filing date of the application.

National Stage of an International Application under 35 U.S.C. 371

If a timely submission to enter the national stage of an international application is compliant with the conditions of 35 U.S.C. 371 and other applicable requirements a Form PCT/DO/EO/903 indicating acceptance of the application as a national stage submission under 35 U.S.C. 371 will be issued in addition to the Filing Receipt, in due course.

New International Application Filed with the USPTO as a Receiving Office

If a new international application is being filed and the international application includes the necessary components for an international filing date (see PCT Article 11 and MPEP 1810), a Notification of the International Application Number and of the International Filing Date (Form PCT/RO/105) will be issued in due course, subject to prescriptions concerning national security, and the date shown on this Acknowledgement Receipt will establish the international filing date of the application.

Under the Paperwork Reduction Act of 1995, no persons are required to respond to a collection of information unless it displays a valid OMB control number.

PATENT APPLICATION FEE DETERMINATION RECORD Substitute for Form PTO-875					Α		Docket Number 7,968		ing Date 12/2004	To be Mailed		
APPLICATION AS FILED – PART I (Column 1) (Column 2)						SMALL	ENTITY	OR		HER THAN ALL ENTITY		
	FOR	N	UMBER FIL	.ED	NUN	IBER EXTRA		RATE (\$)	FEE (\$)		RATE (\$)	FEE (\$)
	BASIC FEE (37 CFR 1.16(a), (b),	or (c))	N/A			N/A		N/A			N/A	
	SEARCH FEE (37 CFR 1.16(k), (i),	or (m))	N/A			N/A		N/A			N/A	
	EXAMINATION FE (37 CFR 1.16(o), (p),		N/A			N/A		N/A			N/A	
	CFR 1.16(i))		mir	us 20 = *				x \$ =		OR	x \$ =	
IND	EPENDENT CLAIM CFR 1.16(h))	IS	m	inus 3 = *				x \$ =		1	x \$ =	
	APPLICATION SIZE 37 CFR 1.16(s))	shee is \$2 addit	ts of pape 50 (\$125 ional 50 s	er, the appl for small e sheets or fr	lication ntity) faction	gs exceed 100 n size fee due for each thereof. See CFR 1.16(s).						
	MULTIPLE DEPEN	NDENT CLAIM PR	ESENT (3	7 CFR 1.16(j))							
* If t	he difference in col	umn 1 is less than	zero, ente	r "0" in colun	nn 2.			TOTAL			TOTAL	
	APP	(Column 1)	AMEND	(Column		(Column 3)		SMAL	L ENTITY	OR		ER THAN ALL ENTITY
AMENDMENT	12/03/2010	CLAIMS REMAINING AFTER AMENDMENT		HIGHEST NUMBER PREVIOU PAID FOR		PRESENT EXTRA		RATE (\$)	ADDITIONAL FEE (\$)		RATE (\$)	ADDITIONAL FEE (\$)
ME	Total (37 CFR 1.16(i))	* 23	Minus	** 46		= 0		x \$ =		OR	X \$52=	0
Ϊ	Independent (37 CFR 1.16(h))	* 6	Minus	***10		= 0		X \$ =		OR	X \$220=	0
۸M	Application S	ize Fee (37 CFR 1	.16(s))									
FIRST PRESENTATION OF MULTIPLE DEPENDENT CLAIM (37 CFR 1.16(j))						OR						
								TOTAL ADD'L FEE		OR	TOTAL ADD'L FEE	0
		(Column 1)		(Column		(Column 3)						
L		CLAIMS REMAINING AFTER AMENDMENT		HIGHES NUMBE PREVIOU PAID FO	R JSLY	PRESENT EXTRA		RATE (\$)	ADDITIONAL FEE (\$)		RATE (\$)	ADDITIONAL FEE (\$)
	Total (37 CFR 1.16(i))	*	Minus	**		=		x \$ =		OR	x \$ =	
AMENDMENT	Independent (37 CFR 1.16(h))	*	Minus	***		=		x \$ =		OR	x \$ =	
Ш	Application S	ize Fee (37 CFR 1	.16(s))									
AM	FIRST PRESEN	NTATION OF MULTIF	PLE DEPEN	DENT CLAIM	(37 CFF	₹ 1.16(j))				OR		
* lf :	the entry in column	1 is less than the	entry in col	umn 2. write	"0" in	column 3.	. '	TOTAL ADD'L FEE	antwine and T	OR	TOTAL ADD'L FEE	
** If *** I	* If the entry in column 1 is less than the entry in column 2, write "0" in column 3. ** If the "Highest Number Previously Paid For" IN THIS SPACE is less than 20, enter "20". *** If the "Highest Number Previously Paid For" IN THIS SPACE is less than 3, enter "3". The "Highest Number Previously Paid For" (Total or Independent) is the highest number found in the appropriate box in column 1.											

This collection of information is required by 37 CFR 1.16. The information is required to obtain or retain a benefit by the public which is to file (and by the USPTO to process) an application. Confidentiality is governed by 35 U.S.C. 122 and 37 CFR 1.14. This collection is estimated to take 12 minutes to complete, including gathering, preparing, and submitting the completed application form to the USPTO. Time will vary depending upon the individual case. Any comments on the amount of time you require to complete this form and/or suggestions for reducing this burden, should be sent to the Chief Information Officer, U.S. Patent and Trademark Office, U.S. Department of Commerce, P.O. Box 1450, Alexandria, VA 22313-1450. DO NOT SEND FEES OR COMPLETED FORMS TO THIS

ADDRESS. SEND TO: Commissioner for Patents, P.O. Box 1450, Alexandria, VA 22313-1450.

If you need assistance in completing the form, call 1-800-PTO-9199 and select option 2.



UNITED STATES DEPARTMENT OF COMMERCE United States Patent and Trademark Office Address: COMMISSIONER FOR PATENTS P.O. Box 1450 Alexandria, Virginia 22313-1450 www.uspto.gov

APPLICATION NO.	FILING DATE	FIRST NAMED INVENTOR	ATTORNEY DOCKET NO.	CONFIRMATION NO.	
10/917,968	08/12/2004	Nicholas William Anderson	9010/96606 (04-0108)	3609	
	7590 08/03/201 ΓABIN & FLANNER Υ	EXAM	INER		
120 SOUTH LA SUITE 1600	ASALLE STREET	REGO, DOMINIC E			
CHICAGO, IL	60603-3406		ART UNIT	PAPER NUMBER	
			2618		
			MAIL DATE	DELIVERY MODE	
			08/03/2010	PAPER	

Please find below and/or attached an Office communication concerning this application or proceeding.

The time period for reply, if any, is set in the attached communication.

Notice of Panel Decision	Application/Control No.	Applicant(s)/Patent under Reexamination		
from Pre-Appeal Brief	10/917,968	ANDERSON, NICHOLAS WILLIAM		
Review		Art Unit		
	DOMINIC REGO	2618		

This is in response to the Pre-Appeal Brief Request for Review filed 8 June 2010. 1. Improper Request – The Request is improper and a conference will not be held for the following reason(s): The Notice of Appeal has not been filed concurrent with the Pre-Appeal Brief Request. The request does not include reasons why a review is appropriate. A proposed amendment is included with the Pre-Appeal Brief request. Other: The time period for filing a response continues to run from the receipt date of the Notice of Appeal or from the mail date of the last Office communication, if no Notice of Appeal has been received. 2. Proceed to Board of Patent Appeals and Interferences – A Pre-Appeal Brief conference has been held. The application remains under appeal because there is at least one actual issue for appeal. Applicant is required to submit an appeal brief in accordance with 37 CFR 41.37. The time period for filing an appeal brief will be reset to be one month from mailing this decision, or the balance of the two-month time period running from the receipt of the notice of appeal, whichever is greater. Further, the time period for filing of the appeal brief is extendible under 37 CFR 1.136 based upon the mail date of this decision or the receipt date of the notice of appeal, as applicable. ☐ The panel has determined the status of the claim(s) is as follows: Claim(s) allowed: Claim(s) objected to: Claim(s) rejected: 1-4, 7-8, 15-17, 26, 28, 30-34, 43-50. Claim(s) withdrawn from consideration: . . 3. Allowable application – A conference has been held. The rejection is withdrawn and a Notice of Allowance will be mailed. Prosecution on the merits remains closed. No further action is required by applicant at this time. 4. Reopen Prosecution – A conference has been held. The rejection is withdrawn and a new Office action will be mailed. No further action is required by applicant at this time. All participants: (3)EDWARD URBAN. (1) DUC NGUYEN. (2) DOMINIC REGO. (4)_____. /Duc Nauven/ /Edward Urban/

Supervisory Patent Examiner, Art

Unit 2618

U.S. Patent and Trademark Office

Unit 2618

Supervisory Patent Examiner, Art

Doc Code: AP.PRE.REQ PTO/SB/33 (07-09)
Approved for use through 07/31/2012. OMB 0651-0031

U.S. Patent and Trademark Office; U.S. DEPARTMENT OF COMMERCE Under the Paperwork Reduction Act of 1995, no persons are required to respond to a collection of information unless it displays a valid OMB control number.

	Docket Number (Optional)						
PRE-APPEAL BRIEF REQUEST FOR REV	IEW	9010/96606	(04-0108)				
I hereby certify that this correspondence is being deposited with the United States Postal Service with sufficient postage as first class mail	Application N	lumber	Filed				
in an envelope addressed to "Mail Stop AF, Commissioner for Patents, P.O. Box 1450, Alexandria, VA 22313-1450" [37 CFR 1.8(a)]	10/917,968	3	August 12, 2004				
on	First Named	Inventor					
Signature	Nicholas W	Villiam Anders	on				
	Art Unit		Examiner				
Typed or printed name	2618		Dominic E. Rego				
Applicant requests review of the final rejection in the above-identified application. No amendments are being filed with this request. This request is being filed with a notice of appeal. The review is requested for the reason(s) stated on the attached sheet(s). Note: No more than five (5) pages may be provided.							
I am the							
applicant/inventor.	/Steve	en G. Parmele					
assignee of record of the entire interest.	Steve	en G. Parmele	Signature				
See 37 CFR 3.71. Statement under 37 CFR 3.73(b) is enclosed. (Form PTO/SB/96)	Typed or printed name						
attorney or agent of record. Registration number 28,790	312/5	577-7000					
- Nogiculation Inclinion		Tele	ephone number				
attorney or agent acting under 37 CFR 1.34.	June	8, 2010					
Registration number if acting under 37 CFR 1.34	_		Date				
NOTE: Signatures of all the inventors or assignees of record of the entire interest or their representative(s) are required. Submit multiple forms if more than one signature is required, see below*.							

This collection of information is required by 35 U.S.C. 132. The information is required to obtain or retain a benefit by the public which is to file (and by the USPTO to process) an application. Confidentiality is governed by 35 U.S.C. 122 and 37 CFR 1.11, 1.14 and 41.6. This collection is estimated to take 12 minutes to complete, including gathering, preparing, and submitting the completed application form to the USPTO. Time will vary depending upon the individual case. Any comments on the amount of time you require to complete this form and/or suggestions for reducing this burden, should be sent to the Chief Information Officer, U.S. Patent and Trademark Office, U.S. Department of Commerce, P.O. Box 1450, Alexandria, VA 22313-1450. DO NOT SEND FEES OR COMPLETED FORMS TO THIS ADDRESS. SEND TO: Mail Stop AF, Commissioner for Patents, P.O. Box 1450, Alexandria, VA 22313-1450.

forms are submitted.

Privacy Act Statement

The **Privacy Act of 1974 (P.L. 93-579)** requires that you be given certain information in connection with your submission of the attached form related to a patent application or patent. Accordingly, pursuant to the requirements of the Act, please be advised that: (1) the general authority for the collection of this information is 35 U.S.C. 2(b)(2); (2) furnishing of the information solicited is voluntary; and (3) the principal purpose for which the information is used by the U.S. Patent and Trademark Office is to process and/or examine your submission related to a patent application or patent. If you do not furnish the requested information, the U.S. Patent and Trademark Office may not be able to process and/or examine your submission, which may result in termination of proceedings or abandonment of the application or expiration of the patent.

The information provided by you in this form will be subject to the following routine uses:

- The information on this form will be treated confidentially to the extent allowed under the Freedom of Information Act (5 U.S.C. 552) and the Privacy Act (5 U.S.C 552a). Records from this system of records may be disclosed to the Department of Justice to determine whether disclosure of these records is required by the Freedom of Information Act.
- 2. A record from this system of records may be disclosed, as a routine use, in the course of presenting evidence to a court, magistrate, or administrative tribunal, including disclosures to opposing counsel in the course of settlement negotiations.
- A record in this system of records may be disclosed, as a routine use, to a Member of Congress submitting a request involving an individual, to whom the record pertains, when the individual has requested assistance from the Member with respect to the subject matter of the record.
- 4. A record in this system of records may be disclosed, as a routine use, to a contractor of the Agency having need for the information in order to perform a contract. Recipients of information shall be required to comply with the requirements of the Privacy Act of 1974, as amended, pursuant to 5 U.S.C. 552a(m).
- 5. A record related to an International Application filed under the Patent Cooperation Treaty in this system of records may be disclosed, as a routine use, to the International Bureau of the World Intellectual Property Organization, pursuant to the Patent Cooperation Treaty.
- 6. A record in this system of records may be disclosed, as a routine use, to another federal agency for purposes of National Security review (35 U.S.C. 181) and for review pursuant to the Atomic Energy Act (42 U.S.C. 218(c)).
- 7. A record from this system of records may be disclosed, as a routine use, to the Administrator, General Services, or his/her designee, during an inspection of records conducted by GSA as part of that agency's responsibility to recommend improvements in records management practices and programs, under authority of 44 U.S.C. 2904 and 2906. Such disclosure shall be made in accordance with the GSA regulations governing inspection of records for this purpose, and any other relevant (i.e., GSA or Commerce) directive. Such disclosure shall not be used to make determinations about individuals.
- 8. A record from this system of records may be disclosed, as a routine use, to the public after either publication of the application pursuant to 35 U.S.C. 122(b) or issuance of a patent pursuant to 35 U.S.C. 151. Further, a record may be disclosed, subject to the limitations of 37 CFR 1.14, as a routine use, to the public if the record was filed in an application which became abandoned or in which the proceedings were terminated and which application is referenced by either a published application, an application open to public inspection or an issued patent.
- A record from this system of records may be disclosed, as a routine use, to a Federal, State, or local law enforcement agency, if the USPTO becomes aware of a violation or potential violation of law or regulation.

IN THE UNITED STATES PATENT AND TRADEMARK OFFICE

Application No.	10/917,968	Conformation No. 2000
Filed:	August 12, 2004	Confirmation No.3609
Applicants:	Nicholas William Anderson)
	ONTROL IN A WIRELESS CATION SYSTEM	This Notice of Appeal was electronically filed on June 8, 2010 using the U.S. Pater and Trademark Office's EFS Web
Art Unit:	2618	
Examiner:	Dominic E. Rego)))
Attorney Docket:	9010/96606 (04-0108) SO5B4005US00	
Customer No.:	22242))
Commissioner for P. O. Box 1450 Alexandria, Virgin		

NOTICE OF APPEAL FROM THE PRIMARY EXAMINER TO THE BOARD OF PATENT APPEALS AND INTERFERENCES

Sir:

Applicants hereby appeal to the Board of Patent Appeals and Interferences from the decision of the Examiner dated January 8, 2010 finally rejecting claims 1-4, 7, 15, 26, 28, 32, 33, 43, 46, 49, and 50.

- \square The fee for this Notice of Appeal is $_540.00$ (37 CFR $\S41.20(b)(1)$).
- Applicants submit herewith a Pre-Appeal Brief Request For Review and Brief In Support of Pre-Appeal Brief Request For Review.
- Authorization to charge Deposit Account No. 06-1135 for the Appeal Fee was given using EFS-Web.
- The Commissioner is hereby authorized to charge any additional fees which may be required in connection with this appeal (specifically including the fee for filing a brief in support of this appeal if such brief is filed unaccompanied by full payment therefor, and the fee for filing a request for an oral hearing if such request is made unaccompanied by full payment therefor), or credit any overpayment to Deposit Account No. 06-1135.

June 8, 2010

Date

Steven G. Parmelee

Registration No. 28,790 Attorney or Agent of record

FITCH, EVEN, TABIN & FLANNERY 120 South LaSalle Street, Suite 1600 Chicago, Illinois 60603-3406

Telephone: (312) 577-7000 Facsimile: (312) 577-7007

IN THE UNITED STATES PATENT AND TRADEMARK OFFICE

Application No.	10/917,968) Confirmation No 2600
Filed:	August 12, 2004) Confirmation No.3609
Applicants:	Nicholas William Anderson	
Title: POWER CONTROL IN A WIRELESS COMMUNICATION SYSTEM		This Brief in Support of a Pre-Appeal Request for Review was electronically filed on June 8, 2010 using the U.S.
Art Unit:	2618	Patent and Trademark Office's EFSWeb
Examiner:	Dominic E. Rego)))
Attorney Docket:	9010/96606 (04-0108) SO5B4005US00)))
Customer No.:	22242	<i>)</i>)

BRIEF IN SUPPORT OF PRE-APPEAL BRIEF REQUEST FOR REVIEW

Commissioner for Patents P.O. Box 1450 Alexandria, VA 22313-1450

Dear Sir:

In response to the Office Action dated January 8, 2010, as entered in the above-captioned matter, please enter the following brief in support of the attached Pre-Appeal brief Request for Review. A Notice of Appeal is also submitted herewith.

Certain claims were objected to or rejected under 35 U.S.C. 112 and 35 U.S.C. 101. Claims 1-4, 7, 15, 26, 28, 32, 33, 43, 46, 49, and 50 were rejected under 35 U.S.C. 103(a) as being unpatentable over Zeira et al. (International Publication Number #WO 00/57574) ("Zeira") in view of Chen et al. (US Pub. No. 2005/0025056) ("Chen") and further in view of Van Lieshout et al. (US Pub. No. 2001/0036823) ("Lieshout"). We respectfully observe that at least some of these rejections are based upon clear error.

I. Clear Error: The Van Lieshout reference does not teach allocating a scheduled uplink transmission resource and TCP command on a shared physical

channel that is also used to carry allocation and scheduling information from a base station to a remote transceiver

Our claim 1 specifies that a remote transceiver receives "an allocation of a scheduled uplink transmission resource and transmit power control (TPC) command" on "a shared physical channel used to carry allocation and scheduling information from the base station to the remote transceiver." The Examiner agrees that neither Zeira nor Chen disclose such a thing. The Examiner then seeks to rely upon the Van Lieshout reference in these regards.

The Examiner's specific interpretation of Van Lieshout reads as follows:
However, Van Lieshout teaches on a shared physical channel (shared radio channel) used to carry allocation and scheduling information (Para. 0006, Van Lieshout teaches since the DRNC is in charge of scheduling how data is multiplexed in a frame on the shared radio channel and allocating particular radio resources, such as channelization codes and associated spreading factors, the DRNC can convey to the mobile radio, using the transport format indicator, these types of specific details to allow the mobile radio unit to decode information sent over the shared radio channel).

Van Lieshout's paragraph 0006 as relied upon by the Examiner reads as follows:

[0006] In one example implementation of the present invention, a computer-generated data signal, (e.g., generated in a computer in the DRNC), is transported on a separate transport bearer between the DRNC and the base station having a particular format. A frame number field includes a specific frame number identifying a frame on the shared

radio channel. A transport format indicator field includes information relating to a particular radio channel resource in the corresponding frame. In one example implementation, the transport format indicator field includes an index to a transport format table previously stored in the mobile radio unit. In other words, the index addresses particular entries in the look-up table so the mobile can retrieve certain information that will allow it to receive and decode information intended for that mobile radio unit on the shared radio channel. For example, since the DRNC is in charge of scheduling how data is multiplexed in a frame on the shared radio channel and allocating particular radio resources, such as channelization codes and associated spreading factors, the DRNC can convey to the mobile radio, using the transport format indicator, these types of specific details to allow the mobile radio unit to decode information sent over the shared radio channel.

Van Lieshout does refer to a "shared radio channel" in this paragraph. This shared radio channel, however, does not convey allocation and scheduling information. Instead, and elsewhere in his specification, Van Lieshout discloses use of a dedicated (and *non-shared*) downlink channel to convey downlink information of this sort. Van Lieshout further discloses that this dedicated non-shared downlink channel is used to convey such information as relates to downlink (and not uplink) shared resources.

Our claim 1, however specifies, "on a shared physical channel used to carry allocation and scheduling information from the base station to the remote transceiver, receiving an allocation of a scheduled uplink transmission resource and transmit power control (TPC) command." In making his rejection, the Examiner misses the point that Van Lieshout discloses sending his allocation and scheduling information to a transceiver on a downlink *dedicated* (and not shared) channel, with his follow-on data (which is distinctly not the allocation and scheduling information) being then sent on a *downlink* shared channel. As a result, Van Lieshout plainly and wholly fails to teach sending uplink allocation and scheduling information on a shared channel as specified by our claims.

U.S. Patent Application No. 10/917,968 Attorney Docket No. 9010/96606 (04-0108) Response to Office Action dated June 8, 2010 Office Action of January 8, 2010

II. Conclusion

We respectfully submit that the proffered claims are allowable over the references of record. In any event, we submit that our independent claims, such as claim 1 discussed in detail above, clearly contain content that is different from the teachings of Van Lieshout.

Respectfully submitted,

FITCH, EVEN, TABIN & FLANNERY

Steven G. Parmelee

Date: June 8, 2010

120 South LaSalle Street, Suite 1600 Chicago, Illinois 60603-4277

Telephone: (312) 577-7000

Electronic Patent A	App	olication Fee	e Transmi	ttal			
Application Number:	10917968						
Filing Date:	12	-Aug-2004					
Title of Invention:	Po	wer control in a wir	eless communio	cation system			
First Named Inventor/Applicant Name:	Nic	tholas William Ande	erson				
Filer:	Ste	even Glen Parmelee	/Helen Donega	n			
Attorney Docket Number:	9010/96606 (04-0108)						
Filed as Large Entity							
Utility under 35 USC 111(a) Filing Fees							
Description		Fee Code	Quantity	Amount	Sub-Total in USD(\$)		
Basic Filing:							
Pages:							
Claims:							
Miscellaneous-Filing:							
Petition:							
Patent-Appeals-and-Interference:							
Notice of appeal 1401 1 540 540					540		
Post-Allowance-and-Post-Issuance:							
Extension-of-Time:							

Description	Fee Code	Quantity	Amount	Sub-Total in USD(\$)
Extension - 2 months with \$0 paid	1252	1	490	490
Miscellaneous:				
	Tot	al in USD	(\$)	1030

Electronic Acknowledgement Receipt				
EFS ID:	7767150			
Application Number:	10917968			
International Application Number:				
Confirmation Number:	3609			
Title of Invention:	Power control in a wireless communication system			
First Named Inventor/Applicant Name:	Nicholas William Anderson			
Customer Number:	22242			
Filer:	Steven Glen Parmelee/Helen Donegan			
Filer Authorized By:	Steven Glen Parmelee			
Attorney Docket Number:	9010/96606 (04-0108)			
Receipt Date:	08-JUN-2010			
Filing Date:	12-AUG-2004			
Time Stamp:	12:57:02			
Application Type:	Utility under 35 USC 111(a)			

Payment information:

Submitted with Payment	yes
Payment Type	Deposit Account
Payment was successfully received in RAM	\$1030
RAM confirmation Number	9549
Deposit Account	061135
Authorized User	

The Director of the USPTO is hereby authorized to charge indicated fees and credit any overpayment as follows:

Charge any Additional Fees required under 37 C.F.R. Section 1.16 (National application filing, search, and examination fees)

Charge any Additional Fees required under 37 C.F.R. Section 1.17 (Patent application and reexamination processing fees)

Charge any Additional Fees required under 37 C.F.R. Section 1.20 (Post Issuance fees)

Charge any Additional Fees required under 37 C.F.R. Section 1.21 (Miscellaneous fees and charges)

File Listing:

Document Number	Document Description File Name		File Size(Bytes)/ Message Digest	Multi Part /.zip	Pages (if appl.)
1	Pre-Brief Conference request 96606_Preappeal_Brief_Requ		234192	no	2
,	The Bher conference request	st_for_Review.pdf	1864af45de8d335d184927dd6c49184d823 5e807	110	2
Warnings:					
Information:					
2	Notice of Appeal Filed	96606_Notice_of_Appeal_Fro	80632	no	1
_	Trottee or Appear Files	m_the_Primary_Examiner.pdf	f229299fabe2d7d27015994734a9031b505 2aab2		· ·
Warnings:					
Information:					
3	Notice of Appeal Filed	96606_Brief_in_Support_of_Pr eappeal_Brief_Request_for_Re	188938	no	4
		view.pdf	f4f1957bbacb0ed0a65c5769bc25adec4960 f697		
Warnings:					
Information:					
4	Fee Worksheet (PTO-875)	fee-info.pdf	31772	no	2
			965a03f9fa3084b3d570df931725af1e0d7d 596a		
Warnings:					
Information:					
		Total Files Size (in bytes)	53	35534	

This Acknowledgement Receipt evidences receipt on the noted date by the USPTO of the indicated documents, characterized by the applicant, and including page counts, where applicable. It serves as evidence of receipt similar to a Post Card, as described in MPEP 503.

New Applications Under 35 U.S.C. 111

If a new application is being filed and the application includes the necessary components for a filing date (see 37 CFR 1.53(b)-(d) and MPEP 506), a Filing Receipt (37 CFR 1.54) will be issued in due course and the date shown on this Acknowledgement Receipt will establish the filing date of the application.

National Stage of an International Application under 35 U.S.C. 371

If a timely submission to enter the national stage of an international application is compliant with the conditions of 35 U.S.C. 371 and other applicable requirements a Form PCT/DO/EO/903 indicating acceptance of the application as a national stage submission under 35 U.S.C. 371 will be issued in addition to the Filing Receipt, in due course.

New International Application Filed with the USPTO as a Receiving Office

If a new international application is being filed and the international application includes the necessary components for an international filing date (see PCT Article 11 and MPEP 1810), a Notification of the International Application Number and of the International Filing Date (Form PCT/RO/105) will be issued in due course, subject to prescriptions concerning national security, and the date shown on this Acknowledgement Receipt will establish the international filing date of the application.



UNITED STATES PATENT AND TRADEMARK OFFICE

UNITED STATES DEPARTMENT OF COMMERCE United States Patent and Trademark Office Address: COMMISSIONER FOR PATENTS PO. Box 1450 Alexandria, Virginia 22313-1450 www.uspto.gov

APPLICATION NUMBER FILING OR 371(C) DATE FIRST NAMED APPLICANT ATTY. DOCKET NO./TITLE

10/917,968 08/12/2004 Nicholas William Anderson

562492000500

22242 FITCH EVEN TABIN & FLANNERY 120 SOUTH LASALLE STREET SUITE 1600 CHICAGO, IL 60603-3406 CONFIRMATION NO. 3609
POA ACCEPTANCE LETTER



Date Mailed: 03/12/2010

NOTICE OF ACCEPTANCE OF POWER OF ATTORNEY

This is in response to the Power of Attorney filed 03/03/2010.

The Power of Attorney in this application is accepted. Correspondence in this application will be mailed to the above address as provided by 37 CFR 1.33.

Office of Data Management, Application Assistance Unit (571) 272-4000, or (571) 272-4200, or 1-888-786-0101



UNITED STATES PATENT AND TRADEMARK OFFICE

08/12/2004

UNITED STATES DEPARTMENT OF COMMERCE UNITED STATES DEPARTMENT OF COMMI United States Patent and Trademark Office Address: COMMISSIONER FOR PATENTS PO. Box 1450 Alexandria, Virginia 22313-1450 www.uspto.gov

Nicholas William Anderson

APPLICATION NUMBER FILING OR 371(C) DATE FIRST NAMED APPLICANT ATTY. DOCKET NO./TITLE 10/917,968

562492000500

25226 MORRISON & FOERSTER LLP 755 PAGE MILL RD PALO ALTO, CA 94304-1018

CONFIRMATION NO. 3609 POWER OF ATTORNEY NOTICE



Date Mailed: 03/12/2010

NOTICE REGARDING CHANGE OF POWER OF ATTORNEY

This is in response to the Power of Attorney filed 03/03/2010.

 The Power of Attorney to you in this application has been revoked by the assignee who has intervened as provided by 37 CFR 3.71. Future correspondence will be mailed to the new address of record(37 CFR 1.33).

/klvestal/	
Office of Data Management, Application Assistance Unit (571)	272-4000, or (571) 272-4200, or 1-888-786-0101

IN THE UNITED STATES PATENT AND TRADEMARK OFFICE

Application No.: 10/917,968) CONFIRMATION NO. 3609
Inventor:	Nicholas William Anderson) This Change in Entity Status
Filed:	August 12, 2004) was electronically filed on
For: POWER CONTROL IN A WIRELESS COMMUNICATION SYSTEM) March 4, 2010 using the U.S.) Patent and Trademark Office's) EFS Web
TC/A.U.:	2618)
Examiner:	Dominic E. Rego)))
Docket No.:	9010/96606 (04-0108))
Customer No.:	22242)

ASSERTION OF SMALL ENTITY STATUS

Commissioner for Patents P.O. Box 1450 Alexandria, VA 22313-1450

Dear Sir:

In accordance with 37 C.F.R. §1.28(b), written notification is hereby provided to the U.S. Patent and Trademark Office of the assertion of small entity status in the above-identified patent. The Assignee of the present patent is a small entity under 37 C.F.R. §1.27(a)(3) and hereby requests that the patent show said small entity status.

Respectfully requested,

FITCH, EVEN, TABIN & FLANNERY

y: Steven G. Parmelee

Registration No. 28,790

Date:

3/4/200

120 South LaSalle Street, Suite 1600 Chicago, Illinois 60603-4277

Telephone: (312) 577-7000

Electronic Acknowledgement Receipt					
EFS ID:	7145004				
Application Number:	10917968				
International Application Number:					
Confirmation Number:	3609				
Title of Invention:	Power control in a wireless communication system				
First Named Inventor/Applicant Name:	Nicholas William Anderson				
Customer Number:	25226				
Filer:	Steven Glen Parmelee/Helen Donegan				
Filer Authorized By:	Steven Glen Parmelee				
Attorney Docket Number:	562492000500				
Receipt Date:	04-MAR-2010				
Filing Date:	12-AUG-2004				
Time Stamp:	18:09:36				
Application Type:	Utility under 35 USC 111(a)				

Payment information:

Submitted with Payment	no
------------------------	----

File Listing:

1 Miscellaneous Incoming Letter 96606_Assertion_of_Small_Entity_Status_1.PDF 32230 no 1 **Bbdde4ed00068efb6802622fb1ef1e5c7986 c765***	Document Number	Document Description	File Name	File Size(Bytes)/ Message Digest	Multi Part /.zip	Pages (if appl.)
	1	Miscellaneous Incoming Letter	ty_Status_1.PDF	8bcbde4ed0068efb6802622fb1ef1e5c7986		1

Warnings:

Information:

This Acknowledgement Receipt evidences receipt on the noted date by the USPTO of the indicated documents, characterized by the applicant, and including page counts, where applicable. It serves as evidence of receipt similar to a Post Card, as described in MPEP 503.

New Applications Under 35 U.S.C. 111

If a new application is being filed and the application includes the necessary components for a filing date (see 37 CFR 1.53(b)-(d) and MPEP 506), a Filing Receipt (37 CFR 1.54) will be issued in due course and the date shown on this Acknowledgement Receipt will establish the filing date of the application.

National Stage of an International Application under 35 U.S.C. 371

If a timely submission to enter the national stage of an international application is compliant with the conditions of 35 U.S.C. 371 and other applicable requirements a Form PCT/DO/EO/903 indicating acceptance of the application as a national stage submission under 35 U.S.C. 371 will be issued in addition to the Filing Receipt, in due course.

New International Application Filed with the USPTO as a Receiving Office

If a new international application is being filed and the international application includes the necessary components for an international filing date (see PCT Article 11 and MPEP 1810), a Notification of the International Application Number and of the International Filing Date (Form PCT/RO/105) will be issued in due course, subject to prescriptions concerning national security, and the date shown on this Acknowledgement Receipt will establish the international filing date of the application.

U.S. Patent and Trademark Office; U.S. DEPARTMENT OF COMMERCE
Under the Papenwork Reduction Act of 1995, no persons are required to respond to a collection of information unless it displays a valid OMB control number.

POWER OF ATTORNEY TO PROSECUTE APPLICATIONS BEFORE THE USPTO I hereby revoke all previous powers of attorney given in the application identified in the attached statement under 37 CFR 3.73(b). I hereby appoint: 22242 Practitioners associated with the Customer Number: Practitioner(s) named below (if more than ten patent practitioners are to be named, then a customer number must be used): Registration Name Registration Number Number as attorney(s) or agent(s) to represent the undersigned before the United States Patent and Trademark Office (USPTO) in concessith any and all patent applications assigned only the undersigned according to the USPTO assignment records or assignment documents attached to this form in accordance with 37 CFR 3,73(b). Please change the correspondence address for the application identified in the attached statement under 37 CFR 3.73(b) to: 22242 Х The address associated with Customer Number: OR Firm or Individual Name Address City Zip State Country Email Telephone Assignee Name and Address: IPWireless, Inc. 90 New Montgomery Street, Suite 315 San Francisco, California 94105 A copy of this form, together with a statement under 37 CFB.73(b) (Form PTO/SB/96 or equivalent) is required to be filed in each application in which this form is used. The statement under 37 CFR 3.73(b) may be completed by one of the practitioners appointed in this form if the appointed pactitioner is authorized to act on behalf of the assignee, and must identify the application in which this Power of Attorney is to be filed. SIGNATURE of Assignee of Record The individual whose signature and title is supplied blow is authorized to act on behalf of the assignee 7/10/09 Signature Date Telephone +++1249 800114 Name EDWARD JONES VICE PRESIDENT XECUTIVE

This collection of information is required by 37 CFR 1,31; 1,32 and 1,33. The information is required to obtain or retain a benefit by the public which is to file (and by the USPTO to process) an application. Confidentiality is governed by 35 U.S.C. 122 and 37 CFR 1,11 and 1,14. This collection is estimated to take 3 minutes to complete, including gathering, preparing, and submitting the completed application form to the USPTO. Time will vary depending upon the individual case. Any comments on the amount of time you require to complete this form and/or suggestions for reducing this burden, should be sent to the Chief information Officer. U.S. Patent and Trademark Office, U.S. Department of Commerce, P.O. Box 1450, Alexandria, VA 22313-1450. DO NOT SEND FEES OR COMPLETED FORMS TO THIS ADDRESS. SEND TO: Commissioner for Patents, P.O. Box 1450, Alexandria, VA 22313-1450.

If you need assistance in completing the form, call 1-800-PTO-9199 and select option 2.

Under the Paperwork Reduction Act of 1995, no persons are required to respond to a collection of information unless it displays a valid OMB control number.

STATEMENT UNDER 37 CFR 3.73(b)	
Applicant/Patent Owner: <u>Nicholas W. Anderson</u>	
Application No./Patent No.: 10/917,968 Filed/Issue Date: August 12, 2004	
Entitled: Power Control in a Wireless Communication System	
	rtnership, university, government agency, etc.)
states that it is: 1. ✓ the assignee of the entire right, title, and interest; or	
2. an assignee of less than the entire right, title and interest (The extent (by percentage) of its ownership interest is%)	
in the patent application/patent identified above by virtue of either:	
A An assignment from the inventor(s) of the patent application/patent identified above in the United States Patent and Trademark Office at Reel 024006 , Frame 0 thereof is attached.	e. The assignment was recorded 0144, or for which a copy
OR B. A chain of title from the inventor(s), of the patent application/patent identified above	e, to the current assignee as follows:
From:	eof is attached.
From: To: To: The document was recorded in the United States Patent and Trademark Of Reel, Frame, or for which a copy the states.	
3. From: To:	
The document was recorded in the United States Patent and Trademark Off Reel, Frame, or for which a copy the	
Additional documents in the chain of title are listed on a supplemental sheet.	
As required by 37 CFR 3.73(b)(1)(i), the documentary evidence of the chain of title frassignee was, or concurrently is being, submitted for recordation pursuant to 37 CFR 3.1	rom the original owner to the 1.
[NOTE: A separate copy (<i>i.e.</i> , a true copy of the original assignment document(s)) mention in accordance with 37 CFR Part 3, to record the assignment in the record 302.08]	ust be submitted to Assignment rds of the USPTO. <u>See</u> MPEP
The undersigned (whose title is supplied below) is authorized to act on behalf of the assig	gnee.
/Steven G. Parmelee/	March 3, 2010
Signature	Date
Steven G. Parmelee	312/577-7000
Printed or Typed Name	Telephone Number
Attorney for Applicant Title	

This collection of information is required by 37 CFR 3.73(b). The information is required to obtain or retain a benefit by the public which is to file (and by the USPTO to process) an application. Confidentiality is governed by 35 U.S.C. 122 and 37 CFR 1.11 and 1.14. This collection is estimated to take 12 minutes to complete, including gathering, preparing, and submitting the completed application form to the USPTO. Time will vary depending upon the individual case. Any comments on the amount of time you require to complete this form and/or suggestions for reducing this burden, should be sent to the Chief Information Officer, U.S. Patent and Trademark Office, U.S. Department of Commerce, P.O. Box 1450, Alexandria, VA 22313-1450. DO NOT SEND FEES OR COMPLETED FORMS TO THIS ADDRESS. SEND TO: Commissioner for Patents, P.O. Box 1450, Alexandria, VA 22313-1450.

Privacy Act Statement

The **Privacy Act of 1974 (P.L. 93-579)** requires that you be given certain information in connection with your submission of the attached form related to a patent application or patent. Accordingly, pursuant to the requirements of the Act, please be advised that: (1) the general authority for the collection of this information is 35 U.S.C. 2(b)(2); (2) furnishing of the information solicited is voluntary; and (3) the principal purpose for which the information is used by the U.S. Patent and Trademark Office is to process and/or examine your submission related to a patent application or patent. If you do not furnish the requested information, the U.S. Patent and Trademark Office may not be able to process and/or examine your submission, which may result in termination of proceedings or abandonment of the application or expiration of the patent.

The information provided by you in this form will be subject to the following routine uses:

- The information on this form will be treated confidentially to the extent allowed under the Freedom of Information Act (5 U.S.C. 552) and the Privacy Act (5 U.S.C 552a). Records from this system of records may be disclosed to the Department of Justice to determine whether disclosure of these records is required by the Freedom of Information Act.
- 2. A record from this system of records may be disclosed, as a routine use, in the course of presenting evidence to a court, magistrate, or administrative tribunal, including disclosures to opposing counsel in the course of settlement negotiations.
- A record in this system of records may be disclosed, as a routine use, to a Member of Congress submitting a request involving an individual, to whom the record pertains, when the individual has requested assistance from the Member with respect to the subject matter of the record.
- 4. A record in this system of records may be disclosed, as a routine use, to a contractor of the Agency having need for the information in order to perform a contract. Recipients of information shall be required to comply with the requirements of the Privacy Act of 1974, as amended, pursuant to 5 U.S.C. 552a(m).
- A record related to an International Application filed under the Patent Cooperation Treaty in this system of records may be disclosed, as a routine use, to the International Bureau of the World Intellectual Property Organization, pursuant to the Patent Cooperation Treaty.
- 6. A record in this system of records may be disclosed, as a routine use, to another federal agency for purposes of National Security review (35 U.S.C. 181) and for review pursuant to the Atomic Energy Act (42 U.S.C. 218(c)).
- 7. A record from this system of records may be disclosed, as a routine use, to the Administrator, General Services, or his/her designee, during an inspection of records conducted by GSA as part of that agency's responsibility to recommend improvements in records management practices and programs, under authority of 44 U.S.C. 2904 and 2906. Such disclosure shall be made in accordance with the GSA regulations governing inspection of records for this purpose, and any other relevant (i.e., GSA or Commerce) directive. Such disclosure shall not be used to make determinations about individuals.
- 8. A record from this system of records may be disclosed, as a routine use, to the public after either publication of the application pursuant to 35 U.S.C. 122(b) or issuance of a patent pursuant to 35 U.S.C. 151. Further, a record may be disclosed, subject to the limitations of 37 CFR 1.14, as a routine use, to the public if the record was filed in an application which became abandoned or in which the proceedings were terminated and which application is referenced by either a published application, an application open to public inspection or an issued patent.
- A record from this system of records may be disclosed, as a routine use, to a Federal, State, or local law enforcement agency, if the USPTO becomes aware of a violation or potential violation of law or regulation.

Electronic Acknowledgement Receipt					
EFS ID:	7128974				
Application Number:	10917968				
International Application Number:					
Confirmation Number:	3609				
Title of Invention:	Power control in a wireless communication system				
First Named Inventor/Applicant Name:	Nicholas William Anderson				
Customer Number:	25226				
Filer:	Steven Glen Parmelee/Helen Donegan				
Filer Authorized By:	Steven Glen Parmelee				
Attorney Docket Number:	562492000500				
Receipt Date:	03-MAR-2010				
Filing Date:	12-AUG-2004				
Time Stamp:	11:20:35				
Application Type:	Utility under 35 USC 111(a)				

Payment information:

Submitted with Payment no

File Listing:

Document Number	Document Description	File Name	File Size(Bytes)/ Message Digest	Multi Part /.zip	Pages (if appl.)
1	Power of Attorney	96606_Power_of_Attorney_1. PDF	271845 be2eeb3f537db4f0f3b20aa6a87548eab8f6 a756	no	3

Warnings:

Information:

This Acknowledgement Receipt evidences receipt on the noted date by the USPTO of the indicated documents, characterized by the applicant, and including page counts, where applicable. It serves as evidence of receipt similar to a Post Card, as described in MPEP 503.

New Applications Under 35 U.S.C. 111

If a new application is being filed and the application includes the necessary components for a filing date (see 37 CFR 1.53(b)-(d) and MPEP 506), a Filing Receipt (37 CFR 1.54) will be issued in due course and the date shown on this Acknowledgement Receipt will establish the filing date of the application.

National Stage of an International Application under 35 U.S.C. 371

If a timely submission to enter the national stage of an international application is compliant with the conditions of 35 U.S.C. 371 and other applicable requirements a Form PCT/DO/EO/903 indicating acceptance of the application as a national stage submission under 35 U.S.C. 371 will be issued in addition to the Filing Receipt, in due course.

New International Application Filed with the USPTO as a Receiving Office

If a new international application is being filed and the international application includes the necessary components for an international filing date (see PCT Article 11 and MPEP 1810), a Notification of the International Application Number and of the International Filing Date (Form PCT/RO/105) will be issued in due course, subject to prescriptions concerning national security, and the date shown on this Acknowledgement Receipt will establish the international filing date of the application.

PTO/SB/08a (01-10)
Approved for use through 07/31/2012. OMB 0651-0031
U.S. Patent and Trademark Office; U.S. DEPARTMENT OF COMMERCE

Under the Paperwork Reduction Act of 1995, no persons are required to respond to a collection of information unless it contains a valid OMB control number.

	Application Number		10917968	
INFORMATION BIOCH COURT	Filing Date		2004-08-12	
INFORMATION DISCLOSURE	First Named Inventor Nicho		cholas William Anderson	
STATEMENT BY APPLICANT (Not for submission under 37 CFR 1.99)	Art Unit		2618	
(Not for Submission under or of K 1.00)	Examiner Name	Domir	nic E. Rego	
	Attorney Docket Number	er	9010/96606 (04-0108)	

U.S.PATENTS Remove											
Examiner Initial*	Cite No									ines where es or Relev	
1											
If you wis	h to add	d additional U.S. Pater	nt citatio	n inform	ation pl	ease click the	Add button.		Add		
			U.S.P.	ATENT	APPLIC	CATION PUBI	LICATIONS		Remove		
Examiner Initial* Cite No Publication Number Kind Code1 Publication Date Name of Patentee or Applicant of cited Document Pages,Columns,Lines where Relevant Passages or Relevant Pages Appear											
1											
If you wis	h to add	d additional U.S. Publi	shed Ap	plication	ı citatior	n information p	please click the Add	d button	. Add		
				FOREIC	3N PAT	ENT DOCUM	ENTS		Remove		
Examiner Cite Foreign Document No Number3 Code2 i Kind Publication Date Name of Patentee or Applicant of cited Document Document Name of Patentee or Applicant of cited Document Pages, Columns, Lines where Relevant Passages or Relevant Figures Appear								vant or Relevant	T5		
	1										
If you wish to add additional Foreign Patent Document citation information please click the Add button Add											
NON-PATENT LITERATURE DOCUMENTS Remove											
Examiner Initials* Cite No Include name of the author (in CAPITAL LETTERS), title of the article (when appropriate), title of the item (book, magazine, journal, serial, symposium, catalog, etc), date, pages(s), volume-issue number(s), publisher, city and/or country where published.							T 5				

INFORMATION DISCLOSURE STATEMENT BY APPLICANT

(Not for submission under 37 CFR 1.99)

Application Number		10917968
Filing Date		2004-08-12
First Named Inventor	Nicho	las William Anderson
Art Unit		2618
Examiner Name	miner Name Dominic E. Rego	
Attorney Docket Number		9010/96606 (04-0108)

	1	ı	nmunication pursuant to Article 94(3) EPC from European Patent Application No. 05 801 370.7-1246 dated cember 30, 2009			
If you wis	h to ac	dd add	litional non-patent literature document citation information p	lease click the Add b	outton Add	
EXAMINER SIGNATURE						
Examiner	Signa	ture		Date Considered		
*EXAMINER: Initial if reference considered, whether or not citation is in conformance with MPEP 609. Draw line through a citation if not in conformance and not considered. Include copy of this form with next communication to applicant.						
¹ See Kind Codes of USPTO Patent Documents at <u>www.USPTO.GOV</u> or MPEP 901.04. ² Enter office that issued the document, by the two-letter code (WIPO Standard ST.3). ³ For Japanese patent documents, the indication of the year of the reign of the Emperor must precede the serial number of the patent document. ⁴ Kind of document by the appropriate symbols as indicated on the document under WIPO Standard ST.16 if possible. ⁵ Applicant is to place a check mark here if English language translation is attached.						

INFORMATION DISCLOSURE STATEMENT BY APPLICANT

(Not for submission under 37 CFR 1.99)

Application Number		10917968
Filing Date		2004-08-12
First Named Inventor	Nicho	las William Anderson
Art Unit		2618
Examiner Name Domin		nic E. Rego
Attorney Docket Number		9010/96606 (04-0108)

		CERTIFICATION	STATEMENT	
Plea	ase see 37 CFR 1	.97 and 1.98 to make the appropriate selection	on(s):	
×	from a foreign p	of information contained in the information opatent office in a counterpart foreign applications osure statement. See 37 CFR 1.97(e)(1).		
OF	!			
	foreign patent o after making rea any individual d	information contained in the information diffice in a counterpart foreign application, and sonable inquiry, no item of information containesignated in 37 CFR 1.56(c) more than threat CFR 1.97(e)(2).	d, to the knowledge of th iined in the information di	ne person signing the certification sclosure statement was known to
	See attached ce	rtification statement.		
	Fee set forth in 3	37 CFR 1.17 (p) has been submitted herewith	l .	
	None			
	ignature of the ap n of the signature.	SIGNAT plicant or representative is required in accord		18. Please see CFR 1.4(d) for the
Sigi	nature	/Steven G. Parmelee/	Date (YYYY-MM-DD)	2010-02-24
Nar	ne/Print	Steven G. Parmelee	Registration Number	28790
pub	lic which is to file	rmation is required by 37 CFR 1.97 and 1.98. (and by the USPTO to process) an applicatio is estimated to take 1 hour to complete, inclu	n. Confidentiality is gover	rned by 35 U.S.C. 122 and 37 CFR

application form to the USPTO. Time will vary depending upon the individual case. Any comments on the amount of time you require to complete this form and/or suggestions for reducing this burden, should be sent to the Chief Information Officer, U.S. Patent and Trademark Office, U.S. Department of Commerce, P.O. Box 1450, Alexandria, VA 22313-1450. DO NOT SEND FEES OR COMPLETED FORMS TO THIS ADDRESS. **SEND TO: Commissioner for Patents, P.O. Box 1450, Alexandria**,

VA 22313-1450.

Privacy Act Statement

The Privacy Act of 1974 (P.L. 93-579) requires that you be given certain information in connection with your submission of the attached form related to a patent application or patent. Accordingly, pursuant to the requirements of the Act, please be advised that: (1) the general authority for the collection of this information is 35 U.S.C. 2(b)(2); (2) furnishing of the information solicited is voluntary; and (3) the principal purpose for which the information is used by the U.S. Patent and Trademark Office is to process and/or examine your submission related to a patent application or patent. If you do not furnish the requested information, the U.S. Patent and Trademark Office may not be able to process and/or examine your submission, which may result in termination of proceedings or abandonment of the application or expiration of the patent.

The information provided by you in this form will be subject to the following routine uses:

- 1. The information on this form will be treated confidentially to the extent allowed under the Freedom of Information Act (5 U.S.C. 552) and the Privacy Act (5 U.S.C. 552a). Records from this system of records may be disclosed to the Department of Justice to determine whether the Freedom of Information Act requires disclosure of these record s.
- 2. A record from this system of records may be disclosed, as a routine use, in the course of presenting evidence to a court, magistrate, or administrative tribunal, including disclosures to opposing counsel in the course of settlement negotiations.
- 3. A record in this system of records may be disclosed, as a routine use, to a Member of Congress submitting a request involving an individual, to whom the record pertains, when the individual has requested assistance from the Member with respect to the subject matter of the record.
- 4. A record in this system of records may be disclosed, as a routine use, to a contractor of the Agency having need for the information in order to perform a contract. Recipients of information shall be required to comply with the requirements of the Privacy Act of 1974, as amended, pursuant to 5 U.S.C. 552a(m).
- 5. A record related to an International Application filed under the Patent Cooperation Treaty in this system of records may be disclosed, as a routine use, to the International Bureau of the World Intellectual Property Organization, pursuant to the Patent Cooperation Treaty.
- 6. A record in this system of records may be disclosed, as a routine use, to another federal agency for purposes of National Security review (35 U.S.C. 181) and for review pursuant to the Atomic Energy Act (42 U.S.C. 218(c)).
- 7. A record from this system of records may be disclosed, as a routine use, to the Administrator, General Services, or his/her designee, during an inspection of records conducted by GSA as part of that agency's responsibility to recommend improvements in records management practices and programs, under authority of 44 U.S.C. 2904 and 2906. Such disclosure shall be made in accordance with the GSA regulations governing inspection of records for this purpose, and any other relevant (i.e., GSA or Commerce) directive. Such disclosure shall not be used to make determinations about individuals.
- 8. A record from this system of records may be disclosed, as a routine use, to the public after either publication of the application pursuant to 35 U.S.C. 122(b) or issuance of a patent pursuant to 35 U.S.C. 151. Further, a record may be disclosed, subject to the limitations of 37 CFR 1.14, as a routine use, to the public if the record was filed in an application which became abandoned or in which the proceedings were terminated and which application is referenced by either a published application, an application open to public inspections or an issued patent.
- 9. A record from this system of records may be disclosed, as a routine use, to a Federal, State, or local law enforcement agency, if the USPTO becomes aware of a violation or potential violation of law or regulation.

Electronic Acknowledgement Receipt			
EFS ID:	7076613		
Application Number:	10917968		
International Application Number:			
Confirmation Number:	3609		
Title of Invention:	Power control in a wireless communication system		
First Named Inventor/Applicant Name:	Nicholas William Anderson		
Customer Number:	25226		
Filer:	Steven Glen Parmelee/Helen Donegan		
Filer Authorized By:	Steven Glen Parmelee		
Attorney Docket Number:	562492000500		
Receipt Date:	24-FEB-2010		
Filing Date:	12-AUG-2004		
Time Stamp:	13:50:34		
Application Type:	Utility under 35 USC 111(a)		

Payment information:

Submitted with Payment	no
------------------------	----

File Listing:

Document Number	Document Description	File Name	File Size(Bytes)/ Message Digest	Multi Part /.zip	Pages (if appl.)
1	Transmittal Letter	96606_Supplemental_IDS_Tran smittal_1.PDF	57682 	no	2

Warnings:

Information:

2	Information Disclosure Statement (IDS) Filed (SB/08)	96606_IDS_Form.pdf	614113		4		
			4ff03fe63acc40208b74a6c6e87720018c30 d468	no			
Warnings:							
Information:							
A U.S. Patent Number Citation or a U.S. Publication Number Citation is required in the Information Disclosure Statement (IDS) form for autoloading of data into USPTO systems. You may remove the form to add the required data in order to correct the Informational Message if you are citing U.S. References. If you chose not to include U.S. References, the image of the form will be processed and be made available							

3 NPL Documents

96606_EPC_Article94.pdf

166213

no 4

within the Image File Wrapper (IFW) system. However, no data will be extracted from this form. Any additional data such as Foreign Patent

Warnings:

Information:

Total Files Size (in bytes):

838008

This Acknowledgement Receipt evidences receipt on the noted date by the USPTO of the indicated documents, characterized by the applicant, and including page counts, where applicable. It serves as evidence of receipt similar to a Post Card, as described in MPEP 503.

New Applications Under 35 U.S.C. 111

If a new application is being filed and the application includes the necessary components for a filing date (see 37 CFR 1.53(b)-(d) and MPEP 506), a Filing Receipt (37 CFR 1.54) will be issued in due course and the date shown on this Acknowledgement Receipt will establish the filing date of the application.

National Stage of an International Application under 35 U.S.C. 371

If a timely submission to enter the national stage of an international application is compliant with the conditions of 35 U.S.C. 371 and other applicable requirements a Form PCT/DO/EO/903 indicating acceptance of the application as a national stage submission under 35 U.S.C. 371 will be issued in addition to the Filing Receipt, in due course.

New International Application Filed with the USPTO as a Receiving Office

If a new international application is being filed and the international application includes the necessary components for an international filing date (see PCT Article 11 and MPEP 1810), a Notification of the International Application Number and of the International Filing Date (Form PCT/RO/105) will be issued in due course, subject to prescriptions concerning national security, and the date shown on this Acknowledgement Receipt will establish the international filing date of the application.

IN THE UNITED STATES PATENT AND TRADEMARK OFFICE

Application No.	10/917,968)
Filed:	August 12, 2004) Confirmation No. 3609
Applicant: Nic	holas William Anderson	
	NTROL IN A WIRELESS CATION SYSTEM) This Supplemental Information Disclosure) Statement Transmittal was electronically) filed on February 24, 2010 using the
Art Unit:	2618) USPTO's EFS-Web.
Examiner:	Dominic E. Rego)))
Attorney Docket:	9010/96606 (04-0108))))
Customer No.:	22242	,)
Commissioner for P. O. Box 1450 Alexandria, Virgin		

SUPPLEMENTAL INFORMATION DISCLOSURE STATEMENT TRANSMITTAL

Sir:

Pursuant to the duty of disclosure under 37 C.F.R. § 1.56, and in accordance with MPEP § 601 and 37 C.F.R. §§ 1.97 and 1.98, Applicants and the undersigned attorney bring the information listed on Form PTO/SB/08a, filed concurrently herewith, to the attention of the Examiner.

The references cited in this Information Disclosure Statement were cited in the Communication Pursuant to Article 94(3) EPC (European Application No. 05 801 370.7-1246) which issued on December 30, 2009, a copy of which is attached.

Pursuant to 37 C.F.R. § 1.97(h), the filing of this Information Disclosure Statement shall not be construed to be an admission that the information cited in the Attorney Docket No. 9010/96606 (04-0108)

U. S. Patent Application No. 10/917,968

statement is, or is considered to be, material to patentability as defined in 37 C.F.R. § 1.56(b).

The Commissioner is hereby authorized to charge any additional fees which may be required with respect to this communication, or credit any overpayment, to Deposit Account No. 06-1135.

Respectfully submitted, FITCH, EVEN, TABIN & FLANNERY

Dated:

Steven G. Parmelee

Registration No. 28,790

120 South LaSalle Street, Suite 1600 Chicago, Illinois 606033406 Telephone (312) 577-7000 Facsimile (312) 577-7007



UNITED STATES DEPARTMENT OF COMMERCE United States Patent and Trademark Office Address: COMMISSIONER FOR PATENTS P.O. Box 1450 Alexandria, Virginia 22313-1450 www.uspto.gov

APPLICATION NO.	FILING DATE	FIRST NAMED INVENTOR	ATTORNEY DOCKET NO.	CONFIRMATION NO.
10/917,968	10/917,968 08/12/2004 Nicholas William Anderson		562492000500	3609
	7590 01/08/201 FOERSTER LLP	0	EXAM	IINER
755 PAGE MIL	L RD	REGO, DOMINIC E		
PALO ALTO, CA 94304-1018			ART UNIT	PAPER NUMBER
			2618	
			MAIL DATE	DELIVERY MODE
			01/08/2010	PAPER

Please find below and/or attached an Office communication concerning this application or proceeding.

The time period for reply, if any, is set in the attached communication.

	Application No.	Applicant(s)					
Office Action Commons	10/917,968	ANDERSON, NICHOLAS WILLIAM					
Office Action Summary	Examiner	Art Unit					
	DOMINIC E. REGO	2618					
The MAILING DATE of this communication app Period for Reply	ears on the cover sheet with the c	orrespondence address					
A SHORTENED STATUTORY PERIOD FOR REPLY IS SET TO EXPIRE 3 MONTH(S) OR THIRTY (30) DAYS, WHICHEVER IS LONGER, FROM THE MAILING DATE OF THIS COMMUNICATION. - Extensions of time may be available under the provisions of 37 CFR 1.136(a). In no event, however, may a reply be timely filed after SIX (6) MONTHS from the mailing date of this communication. - If NO period for reply is specified above, the maximum statutory period will apply and will expire SIX (6) MONTHS from the mailing date of this communication. - Failure to reply within the set or extended period for reply will, by statute, cause the application to become ABANDONED (35 U.S.C. § 133). Any reply received by the Office later than three months after the mailing date of this communication, even if timely filed, may reduce any earned patent term adjustment. See 37 CFR 1.704(b).							
Status							
1)⊠ Responsive to communication(s) filed on <u>30 Se</u>	eptember 2009.						
	action is non-final.						
3) Since this application is in condition for allowan	ce except for formal matters, pro	secution as to the merits is					
closed in accordance with the practice under E	x <i>parte Quayle</i> , 1935 C.D. 11, 45	3 O.G. 213.					
Disposition of Claims							
 4a) Of the above claim(s) is/are withdraw 5) ☐ Claim(s) is/are allowed. 6) ☐ Claim(s) <u>1-4,7,8,15-17,26,28,30-34 and 43-50</u> 7) ☐ Claim(s) is/are objected to. 	6) Claim(s) 1-4,7,8,15-17,26,28,30-34 and 43-50 is/are rejected. 7) Claim(s) is/are objected to.						
Application Papers							
9) The specification is objected to by the Examiner. 10) The drawing(s) filed on is/are: a) accepted or b) objected to by the Examiner. Applicant may not request that any objection to the drawing(s) be held in abeyance. See 37 CFR 1.85(a). Replacement drawing sheet(s) including the correction is required if the drawing(s) is objected to. See 37 CFR 1.121(d). 11) The oath or declaration is objected to by the Examiner. Note the attached Office Action or form PTO-152.							
Priority under 35 U.S.C. § 119							
12) Acknowledgment is made of a claim for foreign priority under 35 U.S.C. § 119(a)-(d) or (f). a) All b) Some * c) None of: 1. Certified copies of the priority documents have been received. 2. Certified copies of the priority documents have been received in Application No 3. Copies of the certified copies of the priority documents have been received in this National Stage application from the International Bureau (PCT Rule 17.2(a)). * See the attached detailed Office action for a list of the certified copies not received.							
Attachment(s)	_						
1) Notice of References Cited (PTO-892) 2) Notice of Draftsperson's Patent Drawing Review (PTO-948) 3) Information Disclosure Statement(s) (PTO/SB/08) Paper No(s)/Mail Date	4) Interview Summary Paper No(s)/Mail Da 5) Notice of Informal Pa	te					

Art Unit: 2618

DETAILED ACTION

1. This communication is responsive to the application filed on September 30, 2009.

Claims 1-4,7-8,15-17,26,28,30-34, and 43-50 are pending and presented for

prosecution.

Claims 1-2,26,28,30-32,34,43,46-48 have been amended and new claims 49-50

have been added.

Claim Rejections - 35 USC § 101

2. 35 U.S.C. 101 reads as follows:

Whoever invents or discovers any new and useful process, machine, manufacture, or composition of matter, or any new and useful improvement thereof, may obtain a patent therefor, subject to the conditions and requirements of this title.

3. Claims 26,28,30-34 and 46-48 are rejected under 35 U.S.C. 101 because the claimed invention is directed to non-statutory subject matter.

Claims 26,28,30-34 and 46-48 recite "A remote transceiver or A base station for a cellular communication system, the remote transceiver or the base station having a computer program stored therein". In the specification, paragraph 0026, recites "A procedure, computer executed step, logic block, process etc., are here conceived to be a self-consistent sequence of steps or instructions leading to a desired result. The steps are those utilizing physical manipulations of physical quantities. These quantities can take the form of electrical, magnetic, or radio signals capable of being stored,

Art Unit: 2618

<u>These signals may be referred to at times as bits, values, elements, symbols, characters, terms, numbers, or the like</u>". So treating claim 26-39 and 46-48 as a whole, it is effectively claiming a signal. Signal does not within any of the statutory categories, thus, not statutory (See MPEP 2100, In re Nuitjen, Docket no. 2006-1371 (Fed. Cir. Sept 20, 2007)(slip. Op. at 18)). Applicant is advised to delete the above underlying part from the specification because of "claiming signals".

Claim Rejections - 35 USC § 112

4. The following is a quotation of the first paragraph of 35 U.S.C. 112:

The specification shall contain a written description of the invention, and of the manner and process of making and using it, in such full, clear, concise, and exact terms as to enable any person skilled in the art to which it pertains, or with which it is most nearly connected, to make and use the same and shall set forth the best mode contemplated by the inventor of carrying out his invention.

5. Claims 26,28,30-34 and 46-48 are rejected under 35 U.S.C. 112, first paragraph, as failing to comply with the written description requirement. The claim(s) contains subject matter which was not described in the specification in such a way as to reasonably convey to one skilled in the relevant art that the inventor(s), at the time the application was filed, had possession of the claimed invention. Regarding claims 26 and 46, Applicant recites the limitations "A remote transceiver or A base station for a cellular communication system, the remote transceiver or the base station having a computer program stored therein" is not disclose in the Specification.

Art Unit: 2618

Claim Objections

6. Claim 26 is objected to because of the following informalities: Applicant recited limitations "A remote transceiver for a cellular communication system, the having a computer program stored therein". The underlying part should be -- the remote transceiver having a computer program stored therein --. Appropriate correction is required.

Claim Rejections - 35 USC § 103

- 7. The following is a quotation of 35 U.S.C. 103(a) which forms the basis for all obviousness rejections set forth in this Office action:
 - (a) A patent may not be obtained though the invention is not identically disclosed or described as set forth in section 102 of this title, if the differences between the subject matter sought to be patented and the prior art are such that the subject matter as a whole would have been obvious at the time the invention was made to a person having ordinary skill in the art to which said subject matter pertains. Patentability shall not be negatived by the manner in which the invention was made.
- **8.** Claims 1-4,7,15,26,28,32,33,43,46,49 and 50 are rejected under 35 U.S.C. 103(a) as being unpatentable over Zeira et al. (International Publication Number #WO 00/57574) in view of Chen et al. (US Pub. No. 2005/0025056) and further in view of Van Lieshout et al. (US Pub. No. 2001/0036823).

Regarding claim 1, Zeira teaches a method of power control in a radio communications system (See Abstract), the method comprising, at a remote transceiver:

determining a path loss of a radio channel between a base station and the remote transceiver (Page 2, lines 14- 21; Page 4, line 17-Page 5, line 8);

Art Unit: 2618

receiving a transmit power control (TPC) command (Page 4, line 17-Page 5, line 8);

calculating, at the remote transceiver, a transmit power level for transmission by the remote transceiver on the scheduled uplink transmission resource based upon the path loss and the TPC command (Page 4, line 18-Page 5, line 8, Zeira teaches the first station (base station) transmits power commands based on in part a reception quality of the received communications. The first station (base station) transmits a second communication (remote terminal) having a transmission power level in a first time slot. The second station receives the second communication and the power commands. A power level of the second communication as received is measured (calculated). A path loss estimate is determined based on in part the measured received second communication power level and the first communication power level), except on a shared physical channel used to carry allocation and scheduling information from the base station to the remote transceiver, receiving an allocation of a scheduled uplink transmission resource.

However, in related art, Chen teaches on a downlink dedicated control channel (DCCH) channel used to carry allocation and scheduling information from the base station to the remote transceiver, receiving an allocation of a scheduled uplink transmission resource (*Paragraphs 0012,0052-0057*, especially, paragraph 0012, Chen teaches it is an object of the present invention to perform the efficient scheduling processing and to allocate radio resources efficiently in the uplink high-speed packet communications method. Paragraph 0054, Chen teaches the transmitting unit 15 is

Art Unit: 2618

configured to notify the radio resources allocated by the resource allocating 14 to the mobile station via a downlink dedicated control channel (DCCH). Paragraph 0052, Chen teaches the resource allocating unit 14 is configured to allocate a radio resource which is used in uplink packet communications with the mobile station, by referring to the virtual buffer corresponding to the mobile station 30). Therefore, it would have been obvious to one of ordinary skill in the art at the time of the invention to provide the above teaching of Chen to Zeira in order to perform the efficient scheduling processing and to allocate radio resources efficiently in the uplink high-speed packet communications method (Chen, paragraph 0012).

Chen, further, teaches downlink dedicated control channel (DCCH) used to carry allocation and scheduling information (Paragraphs 0012,0052, and 0054, see above), but does not specifically teachon a shared physical channel used to carry allocation and scheduling information.

However, Van Lieshout teaches on a shared physical channel (shared radio channel) used to carry allocation and scheduling information (*Para. 0006, Van Lieshout teaches since the DRNC is in charge of scheduling how data is multiplexed in a frame on the shared radio channel and allocating particular radio resources, such as channelization codes and associated spreading factors, the DRNC can convey to the mobile radio, using the transport format indicator, these types of specific details to allow the mobile radio unit to decode information sent over the shared radio channel).

Therefore, it would have been obvious to one of ordinary skill in the art at the time of the invention to provide the above teaching of van Lieshout to Zeira and Chen so that the*

Art Unit: 2618

mobile unit can find out the available resources that it can use from the base station.

Regarding claims 2 and 32, the combination of Zeira, Chen, and Van Lieshout teach all the claimed elements in claims 1 and 26. In addition, Zeira teaches the method of power control, the method further comprising transmitting an uplink signal at a calculated transmit power level (Page 5, lines 4-8).

Regarding claims 3 and 28, the combination of Zeira, Chen, and Van Lieshout teach all the claimed elements in claims 1 and 26. In addition, Zeira teaches the method of power control, wherein determining the path loss includes: receiving a downlink signal transmitted from the base station, wherein the downlink signal signals a transmitted power level of the downlink signal; and measuring a received power level of the downlink signal (Page 2, lines 14-21; Page 4, lines 17-page 8).

Regarding claim 4, the combination of Zeira, Chen, and Van Lieshout teach all the claimed elements in claim 1. In addition, Zeira teaches the method of power control, wherein determining the path loss further includes computing a difference between the signaled transmit power level and the measured received power level (Page 2, lines 1-lines 21; Page 5, lines 2-lines 4).

Regarding claims 7 and 33, the combination of Zeira, Chen, and Van Lieshout teach all the claimed elements in claim 1. In addition, Zeira teaches the method of power control, wherein the calculated the transmit power level is based on a spreading factor parameter (Page 13, lines 2-15).

Regarding claim 15, the combination of Zeira, Chen, and Van Lieshout teach all the claimed elements in claim 1. In addition, Zeira teaches the power control method,

Art Unit: 2618

further comprising calculating a transmit power level for transmission by the remote transceiver on the scheduled uplink transmission resource based on the path loss and an accumulated TPC command (Page 4, line 17-Page 5, line 8).

Regarding claim 26, Zeira teaches a remote transceiver for a cellular communication system, the remote transceiver having a computer program for controlling power in a radio communication system, the computer program comprising instructions for:

determining a path loss for a radio channel between a base station and the remote transceiver (Page 2, lines 14- 21; Page 4, line 17-Page 5, line 8); and

receiving a transmit power control (TPC) command (Page 4, line 17-Page 5, line 8);

calculating a transmit power level for the remote transceiver based on the path loss and an accumulated TPC command (Page 4, line 18-Page 5, line 8, Zeira teaches the first station (base station) transmits power commands based on in part a reception quality of the received communications. The first station (base station) transmits a second communication (remote terminal) having a transmission power level in a first time slot. The second station receives the second communication and the power commands. A power level of the second communication as received is measured (calculated). A path loss estimate is determined based on in part the measured received second communication power level and the first communication power level), except

Art Unit: 2618

However, in related art, Chen teaches on a downlink dedicated control channel (DCCH) channel used to carry allocation and scheduling information from the base station to the remote transceiver, receiving an allocation of a scheduled uplink transmission resource (Paragraphs 0012,0052-0057, especially, paragraph 0012, Chen teaches it is an object of the present invention to perform the efficient scheduling processing and to allocate radio resources efficiently in the uplink high-speed packet communications method. Paragraph 0054, Chen teaches the transmitting unit 15 is configured to notify the radio resources allocated by the resource allocating 14 to the mobile station via a downlink dedicated control channel (DCCH). Paragraph 0052, Chen teaches the resource allocating unit 14 is configured to allocate a radio resource which is used in uplink packet communications with the mobile station, by referring to the virtual buffer corresponding to the mobile station 30). Therefore, it would have been obvious to one of ordinary skill in the art at the time of the invention to provide the above teaching of Chen to Zeira in order to perform the efficient scheduling processing and to allocate radio resources efficiently in the uplink high-speed packet communications method (Chen, paragraph 0012).

Chen, further, teaches downlink dedicated control channel (DCCH) used to carry allocation and scheduling information (Paragraphs 0012,0052, and 0054, see above), but does not specifically teachon a shared physical channel used to carry allocation and scheduling information.

However, Van Lieshout teaches on a shared physical channel (shared radio channel) used to carry allocation and scheduling information (*Para. 0006, Van Lieshout*

Art Unit: 2618

teaches since the DRNC is in charge of scheduling how data is multiplexed in a frame on the shared radio channel and allocating particular radio resources, such as channelization codes and associated spreading factors, the DRNC can convey to the mobile radio, using the transport format indicator, these types of specific details to allow the mobile radio unit to decode information sent over the shared radio channel). Therefore, it would have been obvious to one of ordinary skill in the art at the time of the invention to provide the above teaching of van Lieshout to Zeira and Chen so that the mobile unit can find out the available resources that it can use from the base station.

Regarding claim 43, Zeira teaches a method of power control in a radio communications system (See Abstract), the method comprising, at a base station:

sending transmit power control (TPC) commands (Page 4, line 17-Page 5, line 8); and

receiving an uplink signal from the remote transceiver at a calculated transmit power level based on a path loss and the TPC command (Page 4, line 18-Page 5, line 8, Zeira teaches the first station (base station) transmits power commands based on in part a reception quality of the received communications. The first station (base station) transmits a second communication (remote terminal) having a transmission power level in a first time slot. The second station receives the second communication and the power commands. A power level of the second communication as received is measured (calculated). A path loss estimate is determined based on in part the measured received second communication power level and the first communication power level), except on a shared physical channel used to carry allocation and scheduling information from

Art Unit: 2618

the base station to <u>a</u> remote transceiver, sending an allocation of a scheduled uplink transmission resource.

However, in related art. Chen teaches on a downlink dedicated control channel (DCCH) channel used to carry allocation and scheduling information from the base station to the remote transceiver, sending an allocation of a scheduled uplink transmission resource (Paragraphs 0012,0052-0057, especially, paragraph 0012, Chen teaches it is an object of the present invention to perform the efficient scheduling processing and to allocate radio resources efficiently in the uplink high-speed packet communications method. Paragraph 0054, Chen teaches the transmitting unit 15 is configured to notify the radio resources allocated by the resource allocating 14 to the mobile station via a downlink dedicated control channel (DCCH). Paragraph 0052, Chen teaches the resource allocating unit 14 is configured to allocate a radio resource which is used in uplink packet communications with the mobile station, by referring to the virtual buffer corresponding to the mobile station 30). Therefore, it would have been obvious to one of ordinary skill in the art at the time of the invention to provide the above teaching of Chen to Zeira in order to perform the efficient scheduling processing and to allocate radio resources efficiently in the uplink high-speed packet communications method (Chen, paragraph 0012).

Chen, further, teaches downlink dedicated control channel (DCCH) used to carry allocation and scheduling information (Paragraphs 0012,0052, and 0054, see above), but does not specifically teachon a shared physical channel used to carry allocation and scheduling information.

Art Unit: 2618

However, Van Lieshout teaches on a shared physical channel (shared radio channel) used to carry allocation and scheduling information (*Para. 0006, Van Lieshout teaches since the DRNC is in charge of scheduling how data is multiplexed in a frame on the shared radio channel and allocating particular radio resources, such as channelization codes and associated spreading factors, the DRNC can convey to the mobile radio, using the transport format indicator, these types of specific details to allow the mobile radio unit to decode information sent over the shared radio channel).

Therefore, it would have been obvious to one of ordinary skill in the art at the time of the invention to provide the above teaching of van Lieshout to Zeira and Chen so that the mobile unit can find out the available resources that it can use from the base station.*

Regarding claim 46, Zeira teaches a base station for a cellular communication system, the base station having a computer program stored therein and further for controlling power in a radio communication system (See Abstract), the computer program comprising instructions for:

sending a transmit power control (TPC) command (Page 4, line 17-Page 5, line 8);

receiving an uplink signal from the remote transceiver at a calculated transmit power level based on a path loss and the TPC command (Page 4, line 18-Page 5, line 8, Zeira teaches the first station (base station) transmits power commands based on in part a reception quality of the received communications. The first station (base station) transmits a second communication (remote terminal) having a transmission power level in a first time slot. The second station receives the second communication and the

Art Unit: 2618

power commands. A power level of the second communication as received is measured (calculated). A path loss estimate is determined based on in part the measured received second communication power level and the first communication power level), but fails to teach on a shared physical channel used to carry allocation and scheduling information from the base station to the remote transceiver, sending an allocation of a scheduled uplink transmission resource.

However, in related art, Chen teaches on a downlink dedicated control channel (DCCH) channel used to carry allocation and scheduling information from the base station to the remote transceiver, sending an allocation of a scheduled uplink transmission resource (Paragraphs 0012,0052-0057, especially, paragraph 0012, Chen teaches it is an object of the present invention to perform the efficient scheduling processing and to allocate radio resources efficiently in the uplink high-speed packet communications method. Paragraph 0054, Chen teaches the transmitting unit 15 is configured to notify the radio resources allocated by the resource allocating 14 to the mobile station via a downlink dedicated control channel (DCCH). Paragraph 0052, Chen teaches the resource allocating unit 14 is configured to allocate a radio resource which is used in uplink packet communications with the mobile station, by referring to the virtual buffer corresponding to the mobile station 30). Therefore, it would have been obvious to one of ordinary skill in the art at the time of the invention to provide the above teaching of Chen to Zeira in order to perform the efficient scheduling processing and to allocate radio resources efficiently in the uplink high-speed packet communications method (Chen, paragraph 0012).

Art Unit: 2618

Chen, further, teaches downlink dedicated control channel (DCCH) used to carry allocation and scheduling information (Paragraphs 0012,0052, and 0054, see above), but does not specifically teachon a shared physical channel used to carry allocation and scheduling information.

However, Van Lieshout teaches on a shared physical channel (shared radio channel) used to carry allocation and scheduling information (*Para. 0006, Van Lieshout teaches since the DRNC is in charge of scheduling how data is multiplexed in a frame on the shared radio channel and allocating particular radio resources, such as channelization codes and associated spreading factors, the DRNC can convey to the mobile radio, using the transport format indicator, these types of specific details to allow the mobile radio unit to decode information sent over the shared radio channel).

Therefore, it would have been obvious to one of ordinary skill in the art at the time of the invention to provide the above teaching of van Lieshout to Zeira and Chen so that the mobile unit can find out the available resources that it can use from the base station.*

Regarding claim 49, Zeira teaches a remote transceiver for supporting power control in a radio communication system, the remote transceiver comprising:

a signal processor for determining a path loss for a radio channel between a base station and the remote transceiver (Page 2, lines 14- 21; Page 4, line 17-Page 5, line 8); and

a receiver arranged to receive transmit power control (TPC) command (Page 4, line 18-Page 5, line 8, Zeira teaches the first station (base station) transmits power commands based on in part a reception quality of the received communications. The

Art Unit: 2618

first station (base station) transmits a second communication (remote terminal) having a transmission power level in a first time slot. The second station receives the second communication and the power commands. A power level of the second communication as received is measured (calculated). A path loss estimate is determined based on in part the measured received second communication power level and the first communication power level;

wherein the signal processor is arranged to calculate a transmit power level for transmission by the remote transceiver on the scheduled uplink transmission resource based upon the path loss and the TPC command (Page 4, line 18-Page 5, line 8, Zeira teaches the first station (base station) transmits power commands based on in part a reception quality of the received communications. The first station (base station) transmits a second communication (remote terminal) having a transmission power level in a first time slot. The second station receives the second communication and the power commands. A power level of the second communication as received is measured (calculated). A path loss estimate is determined based on in part the measured received second communication power level and the first communication power level), except on a shared physical channel used to carry allocation and scheduling information from the base station and an allocation of a scheduled uplink transmission resource.

However, in related art, Chen teaches on a downlink dedicated control channel (DCCH) channel used to carry allocation and scheduling information from the base station and an allocation of a scheduled uplink transmission resource (*Paragraphs* 0012,0052-0057, especially, paragraph 0012, Chen teaches it is an object of the

Art Unit: 2618

present invention to perform the efficient scheduling processing and to allocate radio resources efficiently in the uplink high-speed packet communications method.

Paragraph 0054, Chen teaches the transmitting unit 15 is configured to notify the radio resources allocated by the resource allocating 14 to the mobile station via a downlink dedicated control channel (DCCH). Paragraph 0052, Chen teaches the resource allocating unit 14 is configured to allocate a radio resource which is used in uplink packet communications with the mobile station, by referring to the virtual buffer corresponding to the mobile station 30). Therefore, it would have been obvious to one of ordinary skill in the art at the time of the invention to provide the above teaching of Chen to Zeira in order to perform the efficient scheduling processing and to allocate radio resources efficiently in the uplink high-speed packet communications method (Chen, paragraph 0012).

Chen, further, teaches downlink dedicated control channel (DCCH) used to carry allocation and scheduling information (Paragraphs 0012,0052, and 0054, see above), but does not specifically teachon a shared physical channel used to carry allocation and scheduling information.

However, Van Lieshout teaches on a shared physical channel (shared radio channel) used to carry allocation and scheduling information (*Para. 0006, Van Lieshout teaches since the DRNC is in charge of scheduling how data is multiplexed in a frame on the shared radio channel and allocating particular radio resources, such as channelization codes and associated spreading factors, the DRNC can convey to the mobile radio, using the transport format indicator, these types of specific details to allow*

Art Unit: 2618

the mobile radio unit to decode information sent over the shared radio channel).

Therefore, it would have been obvious to one of ordinary skill in the art at the time of the invention to provide the above teaching of van Lieshout to Zeira and Chen so that the mobile unit can find out the available resources that it can use from the base station.

Regarding claim 50, Zeira teaches a base station for supporting power control in a radio communication system, the base station comprising:

a transmitter arranged to transmit to a remote transceiver and transmit power control (TPC) command (Page 4, line 18-Page 5, line 8, Zeira teaches the first station (base station) transmits power commands based on in part a reception quality of the received communications. The first station (base station) transmits a second communication (remote terminal) having a transmission power level in a first time slot. The second station receives the second communication and the power commands. A power level of the second communication as received is measured (calculated). A path loss estimate is determined based on in part the measured received second communication power level and the first communication power level); and

a receiver arranged to receive an uplink signal from the remote transceiver at a calculated transmit power level based on a path loss and the TPC command (Page 2, lines 14- 21; Page 4, line 17-Page 5, line 8), except for on a shared physical channel used to carry allocation and scheduling information and an allocation of a scheduled uplink transmission resource.

However, in related art, Chen teaches on a downlink dedicated control channel (DCCH) channel used to carry allocation and scheduling information and an allocation

Art Unit: 2618

of a scheduled uplink transmission resource (*Paragraphs 0012,0052-0057*, especially, paragraph 0012, Chen teaches it is an object of the present invention to perform the efficient scheduling processing and to allocate radio resources efficiently in the uplink high-speed packet communications method. Paragraph 0054, Chen teaches the transmitting unit 15 is configured to notify the radio resources allocated by the resource allocating 14 to the mobile station via a downlink dedicated control channel (DCCH).

Paragraph 0052, Chen teaches the resource allocating unit 14 is configured to allocate a radio resource which is used in uplink packet communications with the mobile station, by referring to the virtual buffer corresponding to the mobile station 30). Therefore, it would have been obvious to one of ordinary skill in the art at the time of the invention to provide the above teaching of Chen to Zeira in order to perform the efficient scheduling processing and to allocate radio resources efficiently in the uplink high-speed packet communications method (Chen, paragraph 0012).

Chen, further, teaches downlink dedicated control channel (DCCH) used to carry allocation and scheduling information (Paragraphs 0012,0052, and 0054, see above), but does not specifically teachon a shared physical channel used to carry allocation and scheduling information.

However, Van Lieshout teaches on a shared physical channel (shared radio channel) used to carry allocation and scheduling information (*Para. 0006, Van Lieshout teaches since the DRNC is in charge of scheduling how data is multiplexed in a frame on the shared radio channel and allocating particular radio resources, such as channelization codes and associated spreading factors, the DRNC can convey to the*

Art Unit: 2618

mobile radio, using the transport format indicator, these types of specific details to allow the mobile radio unit to decode information sent over the shared radio channel).

Therefore, it would have been obvious to one of ordinary skill in the art at the time of the invention to provide the above teaching of van Lieshout to Zeira and Chen so that the

mobile unit can find out the available resources that it can use from the base station.

9. Claims 8 and 34 are rejected under 35 U.S.C. 103(a) as being unpatentable over Zeira et al. (International Publication Number #WO 00/57574) in view of Chen et al. (US Pub. No. 2005/0025056) in view of Van Lieshout et al. (US Pub. No. 2001/0036823) and further in view of Shiu et al. (US Patent #6,983,166).

Regarding claims 8 and 34, the combination of Zeira, Chen, and Van Lieshout fails to teach the method of power control, wherein the calculated transmit power level is based on parameter associated with a selected transport format.

However, in related art, Shiu teaches the method of power control, wherein the calculated transmit power level is based on parameter associated with a selected transport format. (Col 3, lines 27-41). Therefore, it would have been obvious to one of ordinary skill in the art at the time of the invention to provide the above teaching of Shiu to Zeira, Chen, and Van Lieshout in order to adjust transmit power and achieve target block error rate (BLERs) (See Shiu, Col 3, line 31).

Art Unit: 2618

10. Claims 16,17,30,31,44,45,47, and 48 are rejected under 35 U.S.C. 103(a) as being unpatentable over Zeira et al. (International Publication Number #WO 00/57574) in view of Chen et al. (US Pub. No. 2005/0025056) in view of Van Lieshout et al. (US Pub. No. 2001/0036823) and further in view of Krishnan et al. (US Pub. No. 2005/0176455).

Regarding claims 16,30,44, and 47, the combination of Zeira, Chen, and Van Lieshout fail to teach the power control method, further comprising receiving a signal from the base station for instructing the remote transmitter to utilize only the accumulated TPC commands when deriving the calculated transmit power level, thereby disabling use of open loop power control and enabling use of closed loop power control only.

However, in related art, Krishnan teaches the power control method, further comprising receiving a signal from the base station for instructing the remote transmitter to utilize only the accumulated TPC commands when deriving the calculated transmit power level, thereby disabling use of open loop power control and enabling use of closed loop power control only (Paragraphs 0047-0050, especially, Paragraphs 0049-0050). Therefore, it would have been obvious to one of ordinary skill in the art at the time of the invention to provide the above teaching of Krishnan to Zeira, Chen, and Van Lieshout in order to provide the transmitting terminal feedback regarding the power of signals received at the receiving terminal.

Regarding claim 17,31,45, and 48, the combination of Zeira, Chen, and Van

Art Unit: 2618

Lieshout fail to teach the power control method, further comprising receiving a signal from the base station for instructing the remote transmitter to disregard the accumulated TPC command when deriving the calculated transmit power level, thereby enabling use of open loop power control only and disabling use of closed loop power control.

However, in related art, Krishnan teaches the power control method, further comprising receiving a signal from the base station for instructing the remote transmitter to disregard the accumulated TPC command when deriving the calculated transmit power level, thereby enabling use of open loop power control only and disabling use of closed loop power control (Paragraphs 0047-0050, especially, Paragraphs 0049-0050).

Therefore, it would have been obvious to one of ordinary skill in the art at the time of the invention to provide the above teaching of Krishnan to Zeira, Chen, and Van Lieshout in order to provide the transmitting terminal feedback regarding the power of signals received at the receiving terminal.

11. Examiner has cited particular columns and line numbers in the references applied to the claims above for the convenience of the applicant. Although the specified citations are representative of the teachings of the art and are applied to specific limitations within the individual claim, other passages and figures may apply as well. It is respectfully requested from the applicant in preparing responses, to fully consider the references in entirety as potentially teaching all or part of the claimed invention, as well as the context of the passage as taught by the prior art or disclosed by the Examiner. SEE MPEP 2141.02 [R-5] VI. PRIOR ART MUST BE CONSIDERED

Art Unit: 2618

IN ITS ENTIRETY, INCLUDING DISCLOSURES THAT TEACH AWAY FROM THE CLAIMS: A prior art reference must be considered in its entirety, i.e., as a whole, including portions that would lead away from the claimed invention. W.L. Gore & Associates, Inc. v. Garlock, Inc., 721 F.2d 1540, 220 USPQ 303 (Fed. Cir. 1983), cert. denied, 469 U.S. 851 (1984) In re Fulton, 391 F.3d 1195, 1201,73 USPQ2d 1141, 1146 (Fed. Cir. 2004). >See also MPEP §2123.

Response to Arguments

12. Applicant's arguments with respect to claims 1-4,7,8,15-17,26,28,30-34, and 43-48 have been considered but are moot in view of the new ground(s) of rejection.

Regarding claims 1,26,43, 46,49, and 50, Applicant argues that Zeira in view of Chen and further in view of Van Lieshout fail to teach "on a shared physical channel used to carry allocation and scheduling information and receiving an allocation of a scheduled uplink transmission resource. The Examiner respectfully disagrees. Paragraph 0012, Chen teaches it is an object of the present invention to perform the efficient scheduling processing and to allocate radio resources efficiently in the uplink high-speed packet communications method. Paragraph 0054, Chen teaches the transmitting unit 15 is configured to notify the radio resources allocated by the resource allocating 14 to the mobile station via a downlink dedicated control channel (DCCH). Paragraph 0052, Chen teaches the resource allocating unit 14 is configured to allocate a radio resource which is used in uplink packet communications with the mobile station, by referring to the virtual buffer corresponding to the mobile station 30. Above cited paragraphs covers the

Art Unit: 2618

limitations "downlink dedicated control channel (DCCH) used to carry allocation and scheduling information and receiving an allocation of a scheduled uplink transmission resource". On the other hand, Van Lieshout, Paragraph 0006, teaches since the DRNC is in charge of scheduling how data is multiplexed in a frame on the shared radio channel and allocating particular radio resources, such as channelization codes and associated spreading factors, the DRNC can convey to the mobile radio, using the transport format indicator, these types of specific details to allow the mobile radio unit to decode information sent over the shared radio channel which covers the limitations "on a shared physical channel (shared radio channel) used to carry allocation and scheduling information".

For the reasons as set forth above, the examiner contends that the rejection to 1-4,7-8,15-17,26,28,30-34, and 43-50 is proper.

Conclusion

13. Applicant's amendment necessitated the new ground(s) of rejection presented in this Office action. Accordingly, **THIS ACTION IS MADE FINAL**. See MPEP § 706.07(a). Applicant is reminded of the extension of time policy as set forth in 37 CFR 1.136(a).

A shortened statutory period for reply to this final action is set to expire THREE MONTHS from the mailing date of this action. In the event a first reply is filed within TWO MONTHS of the mailing date of this final action and the advisory action is not mailed until after the end of the THREE-MONTH shortened statutory period, then the

Art Unit: 2618

shortened statutory period will expire on the date the advisory action is mailed, and any extension fee pursuant to 37 CFR 1.136(a) will be calculated from the mailing date of the advisory action. In no event, however, will the statutory period for reply expire later than SIX MONTHS from the date of this final action.

Any inquiry concerning this communication or earlier communications from the examiner should be directed to DOMINIC E. REGO whose telephone number is (571)272-8132. The examiner can normally be reached on Monday-Friday, 9:00 am-5:30 pm.

If attempts to reach the examiner by telephone are unsuccessful, the examiner's supervisor, Duc M. Nguyen can be reached on 571-272-7503. The fax phone number for the organization where this application or proceeding is assigned is 571-273-8300.

Information regarding the status of an application may be obtained from the Patent Application Information Retrieval (PAIR) system. Status information for published applications may be obtained from either Private PAIR or Public PAIR. Status information for unpublished applications is available through Private PAIR only. For more information about the PAIR system, see http://pair-direct.uspto.gov. Should you have questions on access to the Private PAIR system, contact the Electronic Business Center (EBC) at 866-217-9197 (toll-free). If you would like assistance from a USPTO Customer Service Representative or access to the automated information system, call 800-786-9199 (IN USA OR CANADA) or 571-272-1000.

/Dominic E Rego/

Art Unit: 2618

Examiner, Art Unit 2618 Tel 571-272-8132

/Duc Nguyen/ Supervisory Patent Examiner, Art Unit 2618

Index of Claims

Application/Control No.	Applicant(s)/Patent Under Reexamination
10917968	ANDERSON, NICHOLAS WILLIAM
Examiner	Art Unit
DOMINIC E REGO	2618

✓	Rejected	•	Cancelle
=	Allowed	÷	Restricte

d	N	Non-Elected
d	_	Interference

Α	Appeal
0	Objected

CLA	AIM					DATE			
-inal	Original	06/14/2007	03/13/2008	07/28/2008	03/15/2009	01/01/2010		Т	
	1	√	÷	√	√	√			
	2	√	÷	√	√	√			
	3	√	÷	√	√	√			
	4	√	÷	√	√	√			
	5	√	÷	-	-	-			
	6	√	÷	-	-	-			
	7	√	÷	√	√	√			
	8	√	÷	√	√	√			
	9	√	÷	√	-	_			
	10	√	÷	N	-	_			
	11	√	÷	N	-	-			
	12	✓	÷	√	-	-			
	13	✓	÷	N	-	-			
	14		÷	√	-	-			
	15		÷	√	√	√			
	16		÷	√	√	√			
	17		÷	✓	√	✓			
	18		÷	✓	-	-			
	19		÷	✓	-	-			
	20		÷	✓	-	-			
	21		÷	✓	-	-			
	22		÷	N	-	-			
	23		÷	✓	-	-			
	24		÷	✓	-	-			
	25		÷	✓	-	-			
	26		÷	✓	✓	✓			
	27		÷	✓	-	-			
	28		÷	✓	✓	✓			
	29		÷	✓	-	-			
	30		÷	✓	✓	✓			
	31		÷	✓	✓	✓			
	32		÷	✓	✓	✓			
	33		÷	✓	✓	✓			
	34		÷	√	✓	✓			

Part of Paper No.: 20091229

	Application/Control No.	Applicant(s)/Patent Under Reexamination
Index of Claims	10917968	ANDERSON, NICHOLAS WILLIAM
	Examiner	Art Unit
	DOMINIC E REGO	2618

							1		
✓	Rejected	-	Cancelled		N	Non-Elected		A	Appeal
_	Allowed	ŀ÷	Restricted			Interference		o	Objected
_	Allowed	-	Restricted		•	interrerence			Objected
☐ Claims renumbered in the same order as presented by applicant ☐ CPA ☐ T.D. ☐ R.1.47									

☐ Claims	renumbered	in the same	order as pr	esented by	applicant		□ СРА	□ т.с).	R.1.47	
CL	AIM		DATE								
Final	Original	06/14/2007	03/13/2008	07/28/2008	03/15/2009	01/01/2010					
	36		÷	✓	-	-					
	37		÷	✓	-	-					
	38		÷	✓	-	-					
	39		÷	✓	-	-					
	40		÷	N	-	-					
	41		÷	N	-	-					
	42		÷	N	-	-					
	43		÷	✓	✓	✓					
	44		÷	✓	✓	✓					
	45		÷	✓	✓	✓					
	46		÷	✓	✓	✓					
	47		÷	✓	✓	✓					
	48		÷	✓	✓	✓					
	49					✓					
	50					✓					

U.S. Patent and Trademark Office Part of Paper No.: 20091229

Search Notes



Application/Control No.	Applicant(s)/Patent Under Reexamination
10917968	ANDERSON, NICHOLAS WILLIAM
Examiner	Art Unit
DOMINIC E REGO	2618

	SEARCHED						
Class	Subclass	Date	Examiner				
455	522,68,69,115.3,126,127.1,296,127.2,67.11,434,436,135 ,226.3,277.2	7/28/2008	DR				
370	331,320,335,342,318,392,252,276,280	7/28/2008	DR				
375	147,130	7/28/2008	DR				

SEARCH NOTES						
Search Notes	Date	Examiner				
Consulted SPE Duc Nguyen regarding Restriction requirement	3/13/08	DR				
Updated East Search	7/28/2008	DR				
Updated East, Google, Inventor, and NPL search	3/15/2009	DR				
Updated East Search	12/31/2009	DR				

	INTERFERENCE SEA	RCH	
Class	Subclass	Date	Examiner

EAST Search History

EAST Search History (Prior Art)

Ref #	Hits	Search Query	DBs	Default Operator	Plurals	Time Stamp
L1	87	(nicholas near2 anderson).in.	US-PGPUB; USPAT; USOCR; EPO; JPO; DERWENT; IBM_TDB	OR	ON	2010/01/03 22:16
L2	1065	(allocat\$3 same schedul\$3 same resource).clm.	US-PGPUB; USPAT; USOCR; EPO; JPO; DERWENT; IBM_TDB	OR	ON	2010/01/03 22:23
L3	5	1 and 2	US-PGPUB; USPAT; USOCR; EPO; JPO; DERWENT; IBM_TDB	OR	ON	2010/01/03 22:23
L4	70	allocat\$3 same schedul\$3 same resource same shared near2 physical near2 channel	US-PGPUB; USPAT; USOCR; EPO; JPO; DERWENT; IBM_TDB	OR	ON	2010/01/03 22:26
L5	56	4 same (reverse near2 link up\$link)	US-PGPUB; USPAT; USOCR; EPO; JPO; DERWENT; IBM_TDB	OR	ON	2010/01/03 22:27
L6	1	5 and (@ad <= "20040812" @rlad <= "20040812" @pd <= "20040812")	US-PGPUB; USPAT; USOCR; EPO; JPO; DERWENT; IBM_TDB	OR	ON	2010/01/03 22:28

L7	279	(ipwireless ip adj wireless).as.	US-PGPUB; USPAT; USOCR; EPO; JPO; DERWENT; IBM_TDB	OR	ON	2010/01/03 22:30
L8	8	2 and 7	US-PGPUB; USPAT; USOCR; EPO; JPO; DERWENT; IBM_TDB	OR	ON	2010/01/03 22:31

1/3/2010 10:33:12 PM

C:\ Documents and Settings\ drego\ My Documents\ EAST\ Workspaces\ 10917968b.wsp

U.S. Patent and Trademark Office; U.S. DEPARTMENT OF COMMERCE
Under the Paperwork Reduction Act of 1995, no persons are required to respond to a collection of information unless it displays a valid OMB control number.

PATENT APPLICATION FEE DETERMINATION RECORD Substitute for Form PTO-875						A		Docket Number 7,968		ing Date 12/2004	To be Mailed
APPLICATION AS FILED – PART I (Column 1) (Column 2)							SMALL I	ENTITY	OR		HER THAN ALL ENTITY
FOR NUMBER FILED			MBER EXTRA		RATE (\$)	FEE (\$)		RATE (\$)	FEE (\$)		
	BASIC FEE (37 CFR 1.16(a), (b), o		N/A		N/A		N/A			N/A	
	SEARCH FEE (37 CFR 1.16(k), (i), o		N/A	\neg	N/A		N/A			N/A	
	EXAMINATION FE (37 CFR 1.16(o), (p), o	E	N/A		N/A		N/A			N/A	
	TAL CLAIMS CFR 1.16(i))		min	nus 20 = *	•		x \$ =		OR	x \$ =	
IND	EPENDENT CLAIMS CFR 1.16(h))	S	mi	inus 3 = *			x \$ =			x \$ =	
☐ APPLICATION SIZE FEE (37 CFR 1.16(s)) If the specification and drawin sheets of paper, the application is \$250 (\$125 for small entity) additional 50 sheets or fraction 35 U.S.C. 41(a)(1)(G) and 37			er, the applicatio for small entity) sheets or fractior	on size fee due for each n thereof. See							
	MULTIPLE DEPEN	IDENT CLAIM PR	ESENT (3	7 CFR 1.16(j))							
* If t	the difference in colu	ımn 1 is less than	zero, ente	r "0" in column 2.			TOTAL			TOTAL	
	APPL	(Column 1)	AMEND	OED - PART II (Column 2)	(Column 3)	•	SMAL	L ENTITY	OR		ER THAN ALL ENTITY
AMENDMENT	09/30/2009	CLAIMS REMAINING AFTER AMENDMENT	ļ	HIGHEST NUMBER PREVIOUSLY PAID FOR	PRESENT EXTRA		RATE (\$)	ADDITIONAL FEE (\$)		RATE (\$)	ADDITIONAL FEE (\$)
ĬŽ	Total (37 CFR 1.16(i))	* 24	Minus	 46	= 0		x \$ =		OR	X \$52=	0
H I	Independent (37 CFR 1.16(h))	• 4	Minus	*** 10	= 0		x \$ =		OR	X \$220=	0
\ <u>\\\\\\\\\\\\\\\\\\\\\\\\\\\\\\\\\\\\</u>	Application Si	ize Fee (37 CFR 1	i.16(s))								
	FIRST PRESEN	TATION OF MULTI	PLE DEPEN	IDENT CLAIM (37 CFF	R 1.16(j))				OR		
						•	TOTAL ADD'L FEE		OR	TOTAL ADD'L FEE	0
L		(Column 1)		(Column 2)	(Column 3)						
		CLAIMS REMAINING AFTER AMENDMENT		HIGHEST NUMBER PREVIOUSLY PAID FOR	PRESENT EXTRA		RATE (\$)	ADDITIONAL FEE (\$)		RATE (\$)	ADDITIONAL FEE (\$)
EN I	Total (37 CFR 1.16(i))	*	Minus	**	=		x \$ =		OR	× \$ =	
AMENDMENT	Independent (37 CFR 1.16(h))	*	Minus	***	=]	x \$ =		OR	x \$ =	
EN I	Application Si	ize Fee (37 CFR 1	i.16(s))	,							
A A	FIRST PRESEN	NTATION OF MULTI	PLE DEPEN	IDENT CLAIM (37 CF	R 1.16(j))				OR		
							TOTAL ADD'L FEE		OR	TOTAL ADD'L FEE	
** If	the entry in column f the "Highest Numbe If the "Highest Numb e "Highest Number P	er Previously Paid ber Previously Pai	i For" IN Th id For" IN T	HIS SPACE is less THIS SPACE is less	s than 20, enter "20		/C. DES			er:	

This collection of information is required by 37 CFR 1.16. The information is required to obtain or retain a benefit by the public which is to file (and by the USPTO to process) an application. Confidentiality is governed by 35 U.S.C. 122 and 37 CFR 1.14. This collection is estimated to take 12 minutes to complete, including gathering, preparing, and submitting the completed application form to the USPTO. Time will vary depending upon the individual case. Any comments on the amount of time you require to complete this form and/or suggestions for reducing this burden, should be sent to the Chief Information Officer, U.S. Patent and Trademark Office, U.S. Department of Commerce, P.O. Box 1450, Alexandria, VA 22313-1450. DO NOT SEND FEES OR COMPLETED FORMS TO THIS ADDRESS. SEND TO: Commissioner for Patents, P.O. Box 1450, Alexandria, VA 22313-1450.

If you need assistance in completing the form, call 1-800-PTO-9199 and select option 2.

IN THE UNITED STATES PATENT AND TRADEMARK OFFICE

Application No.	10/917,968) Confirmation No 2600
Filed:	August 12, 2004) Confirmation No.3609
Applicants:	Nicholas William Anderson) This Amendment And Despense was
Title: POWER CONTROL IN A WIRELESS COMMUNICATION SYSTEM		 This Amendment And Response was electronically filed on September 30, 2009 using EFS-Web.
Art Unit:	2618))
Examiner:	Dominic E. Rego)))
Attorney Docket:	9010/96606))
Customer No.:	22242)
Mail Stop AMENDA Commissioner for P. O. Box 1450		

AMENDMENT AND RESPONSE

Sir:

Alexandria, Virginia 22313-1450

Applicants hereby petition under 37 CFR § 1.136(a) for a three-month extension of time in the above-identified application, up to and including September 30, 2009, to make this reply timely.

In response to the Office Action mailed March 31, 2009, please amend the aboveidentified patent application as follows:

Amendments to the Claims being reflected in the listing of claims beginning on page 2 of this paper; and

Remarks beginning on page 8 of this paper.

AMENDMENTS TO THE CLAIMS

This listing of claims will replace all prior versions, and listings, of claims in the application:

Listing of Claims:

1. (Currently Amended): A method of power control in a radio communication system, the method comprising, at a remote transceiver:

determining a path loss for a radio channel between a base station and the a-remote transceiver; and

on a shared physical channel used to carry allocation and scheduling information from the base station to the remote transceiver, receiving an allocation of a scheduled uplink transmission resource and transmit power control (TPC) command; and

calculating at the remote transceiver, a transmit power level for <u>transmission by the</u> <u>remote transceiver on</u> the scheduled uplink transmission resource based upon the path loss and the TPC command.

- 2. (Currently Amended): The method of power control of claim 1, the method further comprising transmitting an uplink signal from the remote transceiver at the calculated transmit power level.
- 3. (Original): The method of power control of claim 1, wherein determining the path loss includes:

receiving a downlink signal transmitted from the base station, wherein the downlink signal signals a transmitted power level of the downlink signal; and measuring a received power level of the downlink signal.

4. (Original): The method of power control of claim 3, wherein determining the path loss further

U.S. Patent Application No. 10/826,461 Amendment and Response Dated September 29, 2009 Office Action Mailed March 31, 2009

includes computing a difference between the signaled transmit power level and the measured received power level.

5-6. (Canceled)

- 7. (Original): The method of power control of claim 2, wherein the calculated transmit power level is based on a spreading factor parameter.
- 8. (Previously Presented): The method of power control of claim 2, wherein the calculated transmit power level is based on parameters associated with a selected transport format.

9.-14. (Canceled)

- 15. (Previously presented): The power control method of claim 1, further comprising calculating a transmit power level for transmission by the remote transceiver on the scheduled uplink transmission resource based on the path loss and an accumulated TPC command.
- 16. (Previously presented): The power control method of claim 15, further comprising receiving a signal from the base station for instructing the remote transmitter to utilize only the accumulated TPC commands when deriving the calculated transmit power level, thereby disabling use of open loop power control and enabling use of closed loop power control only.
- 17. (Previously presented): The power control method of claim 15, further comprising receiving a signal from the base station for instructing the remote transmitter to disregard the accumulated TPC command when deriving the calculated transmit power level, thereby enabling use of open loop power control only and disabling use of closed loop power control.

18-25. (Cancelled)

U.S. Patent Application No. 10/826,461 Amendment and Response Dated September 29, 2009 Office Action Mailed March 31, 2009

26. (Currently Amended): A remote transceiver for a cellular communication system, the having computer readable medium encoded with a computer program stored therein and further for supporting controlling power control in a radio communication system, the computer program comprising instructions for:

determining a path loss for a radio channel between a base station and the a-remote transceiver; and

on a shared physical channel used to carry allocation and scheduling information from the base station to the remote transceiver, receiving an allocation of a scheduled uplink transmission resource and a transmit power control (TPC) command calculating a transmit power level for the remote transceiver based on the path loss and an accumulated TPC command.

27. (Cancelled)

28. (Currently Amended): The <u>remote transceiver computer readable medium</u> of claim 26, wherein determining the path loss includes:

receiving a downlink signal transmitted from the base station, wherein the downlink signal signals a transmitted power level of the downlink signal; and measuring a received power level of the downlink signal.

29. (Cancelled)

30. (Currently Amended): The <u>remote transceiver computer readable medium</u> of claim <u>26</u> <u>29</u>, the computer program further comprising instructions for receiving a signal from the base station for instructing the remote transmitter to utilize the accumulated TPC command only when calculating the transmit power level, thereby disabling use of open loop power control and enabling use of closed loop power control only.

- 31. (Currently Amended): The <u>remote transceiver computer-readable medium</u> of claim <u>26</u> <u>29</u>, the computer program further comprising instructions for receiving a signal from the base station for instructing the remote transmitter to disregard the accumulated TPC command when calculating the transmit power level, thereby disabling use of closed loop power control and enabling use of open loop power control only.
- 32. (Currently Amended): The <u>remote transceiver computer-readable medium</u> of claim <u>26</u> <u>29</u>, the computer program further comprising instructions for transmitting an uplink signal from the remote transceiver at the calculated transmit power level.
- 33. (Currently Amended): The <u>remote transceiver computer-readable medium</u> of claim <u>26</u> 29, wherein calculating the transmit power level is additionally based on a spreading factor parameter.
- 34. (Currently Amended): The <u>remote transceiver computer-readable medium</u> of claim <u>26</u> 29, wherein calculating the transmit power level is additionally based on parameters associated with a selected transport format.
- 35.- 42. (Cancelled)
- 43. (Currently Amended): A method of power control in a radio communications system, the method comprising, at a base station:

on a shared physical channel used to carry allocation and scheduling information from the base station to <u>a</u> the remote transceiver, sending an allocation of a scheduled uplink transmission resource and transmit power control (TPC) command; and

receiving an uplink signal from the remote transceiver at a calculated transmit power level based on a path loss and the TPC command.

- 44. (Previously presented): The power control method of claim 43, further comprising sending a signal to the remote transceiver for instructing the remote transmitter to utilize only the accumulated TPC commands when deriving the calculated transmit power level, thereby instructing the remote transmitter to disable use of open loop power control and enable use of closed loop power control only.
- 45. (Previously presented): The power control method of claim 43, further comprising sending a signal from the base station to the remote transceiver for instructing the remote transmitter to disregard the accumulated TPC command when deriving the calculated transmit power level, thereby instructing the remote transmitter to enable use of open loop power control only and disable use of closed loop power control.
- 46. (Currently Amended): A base station for a cellular communication system, the base station having computer readable medium encoded with a computer program stored therein and further for controlling power in a radio communication system, the computer program comprising instructions for:

on a shared physical channel used to carry allocation and scheduling information from the base station to the remote transceiver, sending an allocation of a scheduled uplink transmission resource and a transmit power control (TPC) command; and

receiving an uplink signal from the remote transceiver at a calculated transmit power level based on a path loss and the TPC command.

47. (Currently Amended): The <u>base station computer readable medium</u> of claim 46, the computer program further comprising instructions for sending a signal to the remote transceiver for instructing the remote transmitter to utilize only the TPC commands when deriving the calculated transmit power level, thereby instructing the remote transmitter to disable use of open loop power control and enable use of closed loop power control only.

- 48. (Currently Amended): The <u>base station computer readable medium</u> of claim 46, the computer program further comprising instructions for sending a signal from the base station to the remote transceiver for instructing the remote transmitter to disregard the TPC commands when deriving the calculated transmit power level, thereby instructing the remote transmitter to enable use of open loop power control only and disable use of closed loop power control.
- 49. (New) A remote transceiver for supporting power control in a radio communication system, the remote transceiver comprising:

a signal processor for determining a path loss for a radio channel between a base station and the remote transceiver; and

a receiver arranged to receive, on a shared physical channel used to carry allocation and scheduling information from the base station, an allocation of a scheduled uplink transmission resource and transmit power control (TPC) command; wherein the signal processor is arranged to calculate a transmit power level for transmission by the remote transceiver on the scheduled uplink transmission resource based upon the path loss and the TPC command.

50. (New) A base station for supporting power control in a radio communication system, the base station comprising:

a transmitter arranged to transmit, on a shared physical channel used to carry allocation and scheduling information, to a remote transceiver, an allocation of a scheduled uplink transmission resource and transmit power control (TPC) command; and

a receiver arranged to receive an uplink signal from the remote transceiver at a calculated transmit power level based on a path loss and the TPC command.

<u>REMARKS</u>

Claims 1-4, 7, 8, 15-17, 26, 28, 30-34 and 43-48 were pending.

By virtue of this response, Claims 1-2, 26, 28, 30-34, 43 and 46-48 are amended.

New apparatus Claims 49 and 50 are being added.

By virtue of this response, Claims 1-4, 7, 8, 15-17, 26, 28, 30-34 and 43-50 are now pending

No new matter is being added.

Objections to the claims

Claims 30-34 were objected to as depending from a cancelled claim (claim 29). The applicant thanks the Examiner for noting this informality and for affording this opportunity to make a corresponding correction. Pursuant to this amendment these claims now depend from claim 26. The applicant therefore respectfully submits that these claims are in suitable condition to support examination and allowance.

Rejections under 35 U.S.C. 101

Claims 1-4, 7, 8, 15-17, 26-39, and 43-48 were rejected under 35 U.S.C. 101 as not presenting patent-eligible subject matter.

Claims 26-39 and 46-48

These claims were directed to a "computer-readable medium." The Examiner expressed concern that this expression is broad enough to encompass non-statutory content. Pursuant to this amendment, claims 26, 28, and 30-34 have been amended to now be directed to a "remote transceiver" while claims 27, 29, and 35-39 have been cancelled without prejudice. As a remote transceiver is clearly an apparatus, the applicant respectfully submits that the claimed subject matter is now clearly within the ambit of 35 U.S.C. 101. Claims 46-48, in turn, are amended to now refer to a "base station." As a base station is clearly an apparatus, again the applicant respectfully submits that the claimed subject matter is now clearly within the ambit of 35 U.S.C. 101.

Claims 1-4, 7, 8, 15-17, and 43-45

These claims were directed to "methods." The Examiner expressed concern that the recited steps could potentially be carried out in the absence of a corresponding apparatus and hence represent non-statutory content. Pursuant to this amendment we have made the tie between the recited steps and a particular apparatus clear. In independent claim 1, it is now clear that the steps are carried out by a "remote transceiver." In independent claim 43, it is now clear that the steps are carried out by a "base station." The remaining claims are ultimately dependent upon one of these independent claims. As these method claims are now all clearly tied to a particular apparatus, we respectfully submit that all of these claims are well within the patent-eligibility requirements of 35 U.S.C. 101.

Claim Rejection under 35 U.S.C § 103(a) of claims 1-4, 7, 8, 15-17, 26, 28, 30-34 and 43-48

On pages 4-7 of the Office Action, Claims 1-4, 7, 8, 15-17, 26, 28, 30-34 and 43-48 are rejected under 35 USC § 103(a) as being unpatentable over WO 00/57574 (hereinafter referred to as "Zeira") in view of US 2005/0025056 (hereinafter referred to as "Chen") and further in view of US 2001/0036823 (hereinafter referred to as "Van Lieshout"). Applicants are traversing this rejection.

The application presently contains six independent claims, namely method Claims 1 and 43, and apparatus Claims 26, 46, 49, and 50 (the latter two claims being newly introduced).. Each of independent Claims 1, 26, 43, 46, 49 and 50 recites, inter alia, "on a *shared physical channel* used to carry allocation and scheduling information from the base station to the remote transceiver, *receiving [or sending] an allocation of a scheduled uplink transmission resource and transmit power control (TPC) command*". Below, Applicants explain that Ziera in view of Chen and further in view of Van Lieshout does not teach all of the elements of these claims.

The Office Action suggests that Ziera discloses, with respect to Claim 1, the features of: determining a path loss for a radio channel between a base station and the remote transceiver (on page 2, lines 14-21; page 4, line 17-page 5, line 8); receiving a transmit power control (TPC) command (on page 4, line 17-page 5, line 8); and calculating at the remote transceiver, a transmit

U.S. Patent Application No. 10/826,461 Amendment and Response Dated September 29, 2009 Office Action Mailed March 31, 2009

power level for the scheduled uplink transmission resource based upon the path loss and the TPC command (on page 4, line 18 to page 5, line 8).

The Office Action suggests that Ziera fails to disclose, with respect to Claim 1, the features of 'a shared physical channel used to carry allocation and scheduling information from the base station to the remote transceiver, and receiving an allocation of a scheduled uplink transmission resource'.

The Office Action then suggests that Chen, in a 'related' art and in paragraphs [0012] and [0052-0057], discloses, with respect to Claim 1, the features of: 'used to carry allocation and scheduling information from the base station to the remote transceiver, and receiving an allocation of a scheduled uplink transmission resource'.

Based thereon, the Office Action states that it is 'obvious to one of ordinary skill in the art at the time of the invention to provide the teaching of Chen to Zeira in order to perform the efficient scheduling processing and to locate radio resources efficiently in the uplink high-speed packet communications method (Chen paragraph 12)'.

The Office Action then acknowledges that Ziera and Chen both fail to disclose, with respect to Claim 1, the feature of 'on *a shared physical channel* used to carry allocation and scheduling information and receiving an allocation of a scheduled uplink transmission resource ...'.

The Office Action then suggests, however, that Van Lieshout, in a field that is neither characterized as being related to nor in a same field of endeavor, in paragraph [0006], discloses, with respect to Claim 1, the feature of: 'on *a shared physical channel* used to carry allocation and scheduling information and receiving an allocation of a scheduled *uplink* transmission resource ...'.

Based thereon, the Office Action states that it is 'obvious to one of ordinary skill in the art at the time of the invention to provide the teaching of Van Lieshout to Chen and Zeira so that the mobile unit can find out the available resources that it can use from the base station'.

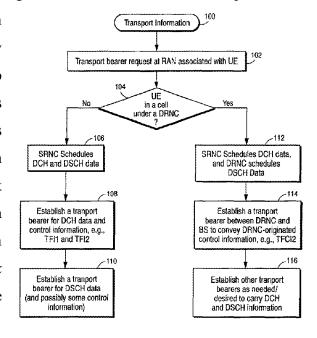
In response, Applicants respectfully disagree.

It is respectfully submitted that the Office Action fails to establish prima facie obviousness for the following reasons. Below, Applicants explain that Zeira, in view of Chen and Van Lieshout, does not teach all of the elements of Claims 1, 26, 43 and 46.

With reference to the features of Claim 1 above, the teachings of Zeira in view of Chen and further in view of Van Lieshout fail to teach: 'on *a shared physical channel* used to carry allocation and scheduling information and receiving an allocation of a scheduled uplink transmission resource ...', as recited in Claim 1.

It is clear to a skilled person in reading Van Lieshout that what is actually disclosed by Van Lieshout is a network that *does not use a shared control channel* on the downlink to allocate *uplink* resources. In contrast, the teaching of Van Lieshout is to use a transport format

combination indicator (TFCI) transmission on a *dedicated* downlink channel to convey downlink shared channel resources (DSCH) to a mobile unit. We respectfully observe that this is the antithesis of the claimed invention. This clear teaching of Van Lieshout is illustrated in Fig. 5 (shown at the right) where the downlink shared channel resources "DSCH" indication clarifies that Van Lieshout discloses allocation of downlink resources (and notably not *uplink* (UL) resources). A further clarification of the teaching of Van Lieshout in allocating



downlink resources is found in paragraph [0023] and again in the last five lines of paragraph [0026], where it specifies that the allocation of DL resources is made via a dedicated DL channel, see paragraphs [0031], [0033] and [0036].

Thus, Applicants respectfully disagree that Van Lieshout discloses the feature in Claim 1 of 'on *a shared physical channel* used to carry allocation and scheduling information and receiving an allocation of a scheduled *uplink* transmission resource ...', (*Emphasis added*).

Claim 26 is a remote transceiver that implements a computer program corresponding to the method of Claim 1. Consequently, the arguments set forth above in support of Claim 1 apply equally to Claim 26. In accordance with the aforementioned explanations, it is therefore respectfully submitted that the teachings of Zeira in view of Chen and further in view of Van Lieshout fail to teach: 'on *a shared physical channel* used to carry allocation and scheduling information and receiving an allocation of a scheduled *uplink* transmission resource ..., as recited in claim 26.

Claim 43 is a method claim for a base station that corresponds to the remote transceiver method of Claim 1. Consequently, the arguments set forth above in support of Claim 1 apply equally to Claim 43. In accordance with the aforementioned explanations, it is therefore respectfully submitted that the teachings of Zeira in view of Chen and further in view of Van Lieshout fail to teach: 'on a *shared physical channel* used to carry allocation and scheduling information from the base station to a remote transceiver, *sending* an allocation of a scheduled *uplink* transmission resource *and transmit power control (TPC) command*' as recited in claim 3.

Claim 46 is a base station having a computer program that corresponds to the method of Claim 1. Consequently, the arguments set forth above in support of Claim 1 apply equally to Claim 46. In accordance with the aforementioned explanations, it is therefore respectfully submitted that the teachings of Zeira in view of Chen and further in view of Van Lieshout fail to teach: 'on *a shared physical channel* used to carry allocation and scheduling information and receiving an allocation of a scheduled *uplink* transmission resource and a transmit power control (TPC) command, as recited in claim 46.

New Claim 49 is a remote transceiver that implements the method of Claim 1. Consequently, the arguments set forth above in support of Claim 1 apply equally to Claim 49. In accordance with the aforementioned explanations, it is therefore respectfully submitted that the teachings of Zeira in view of Chen and further in view of Van Lieshout fail to teach: 'on a shared physical channel used to carry allocation and scheduling information and receiving an allocation of a scheduled uplink transmission resource ..., as recited in claim 49.

New Claim 50 is a base station claim that implements the method of Claim 43. Consequently, the arguments set forth above in support of Claim 43 apply equally to Claim 50. In accordance with the aforementioned explanations, it is therefore respectfully submitted that the teachings of Zeira in view of Chen and further in view of Van Lieshout fail to teach: 'on a shared physical channel used to carry allocation and scheduling information from the base station to a remote transceiver, sending an allocation of a scheduled uplink transmission resource and transmit power control (TPC) command' as recited in claim 50.

Although the points raised above are sufficient to distinguish the claims from the cited prior art references, for the record we note that the Office Action also suggests that Zeira and Chen comprise a "related art." Applicant respectfully disagrees with this suggestion.

Zeira (see throughout the description, for example the abstract and background) clearly indicates that it's relevant field is 'combined closed loop/open loop power control in a spread spectrum communication system' and more particularly measuring power levels from transmissions and determining path loss estimates. Chen, on the other hand, clearly relates to the wholly different field of packet data communications between a base station and a mobile station (see throughout the description, for example the abstract and field of the invention).

It is noteworthy that there is no disclosure within Zeira of any aspect of packet data communications. Thus, there is no reason for a skilled person working in the field of power control to consider the field of packet data communications, as disclosed by Chen. Furthermore, there is no reason for a skilled person working in the packet data communications field of Chen to consider the field of power control, as disclosed by Zeira.

It is further noted that the field of Van Lieshout is a use of indicators in a drift radio network controller to allocate downlink resources (see background). It is further noted that the Office Action has advanced no comment as to why Van Lieshout is from the same field of endeavor as that of Zeira and Chen. Thus, Applicant respectfully disagrees with any suggestion that a skilled artisan would consider their respective teachings.

In addition, it is respectfully submitted that any theoretical combination of the teachings of Zeira with Chen will require considerable modification to the architecture of both Zeira as

U.S. Patent Application No. 10/826,461 Amendment and Response Dated September 29, 2009 Office Action Mailed March 31, 2009

well as Chen, not least because the communication units and associated methods of either document have no bearing on the field of the other document.

Furthermore, it is respectfully submitted that any theoretical combination of the teachings of Zeira with Van Lieshout will again require considerable modification to the architecture of both Zeira as well as Van Lieshout, not least because the communication units and associated methods of either document have no bearing on the field of the other document.

Furthermore, it is respectfully submitted that any theoretical combination of the teachings of Chen with Van Lieshout will also require considerable modification to the architecture of both Chen as well as Van Lieshout, not least because the communication units and associated methods of either document have no bearing on the field of the other document.

Indeed, the Office Action does not explain how such a combination of wholly different teachings can be achieved.

Additionally, Applicants note that under a rejection under 35 U.S.C.5 103, the prior art references must not render the prior art unsatisfactory for its intended purpose of the claimed invention (MPEP § 2143.01).

Accordingly, one of skill in the art would not apply any theoretical teaching of shared downlink physical channels (noting the shared physical channel teaching of Van Lieshout allocates *downlink* resource) to both Zeira and Chen, as making such a combination would render both Zeira and Chen respectively unsatisfactory for their intended purpose, as both explicitly require the use of a dedicated control channel for their respective, wholly different purposes.

In addition, it is particularly noted that Chen has as an objective (see paragraphs [0010] and [0011]), a reduction in the number of notification bits to report in data packets to reduce a burden on a transmission buffer. In direct contrast to the aim of Chen, the Office Action has suggested that a skilled person may wish to combine the teaching of Zeira into Chen and, thus, send further information in the packet data communication architecture, namely power control commands. Applicants note, therefore, that the rejection under 35 U.S.C.5 103, where the prior art references must not render the prior art unsatisfactory for its intended purpose of the claimed

invention (MPEP 2143.01) is <u>improperly formulated</u>. See MPEP 2143.01, Subsection entitled THE PROPOSED MODIFICATION CANNOT RENDER THE PRIOR ART UNSATISFACTORY FOR ITS INTENDED PURPOSE citing *In re Gordon*, 733 F.2d 900 (Fed Cir. 1984).

It is further respectfully submitted that the reasons stated in the Office Action for combining the references is insufficient for establishing prima facie obviousness. In this respect, the reason provided in the Office Action for combining the teachings of Zeira and Chen is simply:

"...obvious ... to provide the above teaching of Chen to Zeira in order to perform the efficient scheduling processing and to allocate radio resources efficiently in the uplink high speed packet communications method" [Emphasis added]

The claimed invention provides a mechanism for performing a combined open loop and closed loop power control scheme and in particular for combining on the same physical channel an allocation of scheduled uplink transmission resources with feedback information on the combined power control scheme (see paragraph [0084]).

Zeira has, as an objective (see page 4, lines 13-14), the maintenance of signal quality and low transmission levels. Thus, the Office Action does not advance any evidence that Chen will satisfy this requirement.

Chen, has, as an objective (see paragraphs [0010] and [0011]), a reduction in the number of notification bits to report in data packets to reduce a burden on a transmission buffer. In direct contrast to the aim of Chen, the Office Action has suggested that a skilled person may wish to combine the teaching of Zeira into Chen and, thus, send further information in the packet data communication architecture, namely power control commands.

Furthermore, these reasons appear to be taken from Chen, which already offers a solution to the aforementioned allocation of *radio resources efficiently in the uplink*. Consequently, it is respectfully submitted that if Chen meets the above need to allocate *radio resources efficiently in the uplink*, the skilled person would have no reason to refer to either Zeira (or Van Lieshout,

U.S. Patent Application No. 10/826,461 Amendment and Response Dated September 29, 2009 Office Action Mailed March 31, 2009

where no properly formulated reason has yet been provided), and indeed would be particularly motivated not to refer to Zeira for the reasons mentioned above.

Hence, it is submitted that a sufficient reason has not been provided to make the suggested combination. Referring to MPEP 2143.01, Subsection IV entitled "Mere Statement That The Claimed Invention Is Within the Capabilities of One of Ordinary Skill in the Art is Not Sufficient By Itself To Establish Prima Facie Obviousness." seems pertinent. This subsection states: "Rejections on obviousness cannot be sustained by mere conclusory statements; instead, there must be some articulated reasoning with some rational underpinning to support the legal conclusion of obviousness." *KSR Int'l v. Teleflex, Inc.*, 550 U.S. 127, 82 USPQ2d at 1396 (2007). See also *Ex parte Penhasi*, BPAI Appeal No. 2007-2534 (December 13, 2007) ("The Examiner has not articulated a sufficient reason why one skilled in the art would have modified [the art] and arrived at the presently claimed subject matter."). It is therefore submitted that the Office Action has not satisfied the necessary criteria of providing a reasoning to combine Zeira with Chen and further with Van Lieshout and so the rejection raised is improperly formulated.

Furthermore, it is respectfully submitted that Zeira does not suggest any modification thereof with the teachings of Chen. Similarly, Chen does not suggest modification thereof with the teachings of Zeira. Similarly, Zeira does not suggest modification thereof with the teachings of Van Lieshout. Similarly, Chen does not suggest modification thereof with the teachings of Van Lieshout. Indeed, it is submitted that the skilled person, reading Zeira or Chen or Van Lieshout, is not provided with a reasonable expectation of success when making the combination suggested in the Office Action due to the lack of any such indication of suitability or desirability to make a modification.

Hence, there is no teaching in the cited prior art suggesting the modification and it is the present application alone that teaches the modified apparatus. The applicant's respectfully submit that one can only achieve something close to the claimed result by employing the applicant's own teachings, using impermissible hindsight, to effect a highly-selective picking and choosing amongst the teachings of these various references.

Claims 2-4, 7, 15, 26, 28, 32, 33 were rejected under 35 U.S.C. 103(a) as allegedly being unpatentable over Zeira in view of Chen and further in view of Van Lieshout.

For at least the reason that Claims 2-4, 7, 15, 26, 28, 32, 33 each depend from an allowable independent Claim, Claims 2-4, 7, 15, 26, 28, 32, 33 are also allowable. Applicants respectfully request reconsideration and allowance of Claims 2-4, 7, 15, 26, 28, 32, 33.

Claims 8 and 34 are rejected under 35 U.S.C. 103(a) as allegedly being unpatentable over Zeira in view of Chen and further in view of Van Lieshout, and further in view of Shiu et al. US 6,983,166.

For at least the reasons Claims 8 and 34 each depend from an allowable independent claim, Claims 8 and 34 are also allowable. Applicants respectfully request reconsideration and allowance of Claims 8 and 34.

Claims 16, 30, 44 and 47 are rejected under 35 U.S.C. 103(a) as allegedly being unpatentable over Zeira in view of Chen and further in view of Van Lieshout, and further in view of Krishnan (US Pub. No. 2005/0176455).

For at least the reasons Claims 16, 30, 44 and 47 each depend from an allowable independent claim, Claims 16, 30, 44 and 47 are also allowable. Applicants respectfully request reconsideration and allowance of Claims 16, 30, 44 and 47.

While the applicant believes that other arguments are available to highlight the allowable subject matter presented in various ones of these dependent claims, the applicant also believes that the comments set forth herein regarding allowability of the independent claims are sufficiently compelling to warrant present exclusion of such additional points for the sake of brevity and expedited consideration.

In summary, none of the references discloses or suggests "on a *shared physical channel* used to carry allocation and scheduling information from the base station to the remote transceiver, *receiving (or sending) an allocation of a scheduled uplink transmission resource* and transmit power control (TPC) command", as required by the claims. For at least this reason, the alleged prior art references, alone or combined, do not teach or suggest all the claim limitations for Claims 1-4, 7, 8, 15-17, 26, 28, 30-34 and 43-50.

Attorney Docket No. 9010/96603

U.S. Patent Application No. 10/826,461 Amendment and Response Dated September 29, 2009 Office Action Mailed March 31, 2009

Accordingly, Applicant respectfully requests reconsideration and allowance of Claims 1-4, 7, 8, 15-17, 26, 28, 30-34 and 43-50.

The case is believed to be in condition for allowance and notice to such effect is respectfully requested. If there is any issue that may be resolved, the Examiner is respectfully requested to telephone the undersigned.

Respectfully submitted,

Fitch, Even, Tabin & Flannery

Date: September 30, 2009

y:____

Steven G. Parmelee Registration No. 28,790

120 S. LaSalle Street, Suite 1600

Chicago, IL 60603-3406 Telephone: (312) 577-7000 Facsimile: (312) 577-7007

Electronic Patent Application Fee Transmittal					
Application Number:	10	10917968			
Filing Date:	12-	12-Aug-2004			
Title of Invention:	Power control in a wireless communication system				
First Named Inventor/Applicant Name:	Nicholas William Anderson				
Filer:	Steven Glen Parmelee/Helen Donegan				
Attorney Docket Number:	562492000500				
Filed as Large Entity	•				
Utility under 35 USC 111(a) Filing Fees					
Description		Fee Code	Quantity	Amount	Sub-Total in USD(\$)
Basic Filing:					
Pages:					
Claims:					
Independent claims in excess of 3		1201	2	220	440
Miscellaneous-Filing:					
Petition:					
Patent-Appeals-and-Interference:					
Post-Allowance-and-Post-Issuance:					
Extension-of-Time:					

Description	Fee Code	Quantity	Amount	Sub-Total in USD(\$)	
Extension - 3 months with \$0 paid	1253	1	1110	1110	
Miscellaneous:					
	Total in USD (\$) 1550				

Electronic Acknowledgement Receipt				
EFS ID:	6172857			
Application Number:	10917968			
International Application Number:				
Confirmation Number:	3609			
Title of Invention:	Power control in a wireless communication system			
First Named Inventor/Applicant Name:	Nicholas William Anderson			
Customer Number:	25226			
Filer:	Steven Glen Parmelee/Helen Donegan			
Filer Authorized By:	Steven Glen Parmelee			
Attorney Docket Number:	562492000500			
Receipt Date:	30-SEP-2009			
Filing Date:	12-AUG-2004			
Time Stamp:	10:52:14			
Application Type:	Utility under 35 USC 111(a)			

Payment information:

Submitted with Payment	yes
Payment Type	Deposit Account
Payment was successfully received in RAM	\$1550
RAM confirmation Number	403
Deposit Account	061135
Authorized User	

The Director of the USPTO is hereby authorized to charge indicated fees and credit any overpayment as follows:

Charge any Additional Fees required under 37 C.F.R. Section 1.16 (National application filing, search, and examination fees)

Charge any Additional Fees required under 37 C.F.R. Section 1.17 (Patent application and reexamination processing fees)

Charge any Additional Fees required under 37 C.F.R. Section 1.20 (Post Issuance fees)

Charge any Additional Fees required under 37 C.F.R. Section 1.21 (Miscellaneous fees and charges)

File Listing:

Document Number	Document Description	File Name	File Size(Bytes)/ Message Digest	Multi Part /.zip	Pages (if appl.)	
1		96606_Amendment_and_Resp	213055	yes	18	
·		onse.pdf	bf9762958a68eb1a9fef6f58e185c4847730 745b		,,	
	Multipart Description/PDF files in .zip description					
	Document De	scription	Start	Ei	nd	
	Amendment/Req. Reconsiderati	1		1		
	Claims		2	7		
	Applicant Arguments/Remarks Made in an Amendment		8	1	8	
Warnings:						
Information:						
2	Fee Worksheet (PTO-875)	fee-info.pdf	31786	no	2	
		1333.6 3	c7bfb7660dad9ee69b73b670823cff19ef24 5eb1			
Warnings:						
Information:						
		Total Files Size (in bytes):	24	14841		

This Acknowledgement Receipt evidences receipt on the noted date by the USPTO of the indicated documents, characterized by the applicant, and including page counts, where applicable. It serves as evidence of receipt similar to a Post Card, as described in MPEP 503.

New Applications Under 35 U.S.C. 111

If a new application is being filed and the application includes the necessary components for a filing date (see 37 CFR 1.53(b)-(d) and MPEP 506), a Filing Receipt (37 CFR 1.54) will be issued in due course and the date shown on this Acknowledgement Receipt will establish the filing date of the application.

National Stage of an International Application under 35 U.S.C. 371

If a timely submission to enter the national stage of an international application is compliant with the conditions of 35 U.S.C. 371 and other applicable requirements a Form PCT/DO/EO/903 indicating acceptance of the application as a national stage submission under 35 U.S.C. 371 will be issued in addition to the Filing Receipt, in due course.

New International Application Filed with the USPTO as a Receiving Office

If a new international application is being filed and the international application includes the necessary components for an international filing date (see PCT Article 11 and MPEP 1810), a Notification of the International Application Number and of the International Filing Date (Form PCT/RO/105) will be issued in due course, subject to prescriptions concerning national security, and the date shown on this Acknowledgement Receipt will establish the international filing date of the application.

		and to received to	U.S. Patent ar	d Trademark	PTO/SB/21 (07-09) I for use through 07/31/2012. OMB 0651-0031 Office; U.S. DEPARTMENT OF COMMERCE nulless it displays a valid OMB control number.
nder the Paperwork	Reduction Act of 1995, no perso	ons are required to res	Application N	umber	10/917,968
TRANSMITTAL		Filing Date		August 12, 2004	
• •	FORM		First Named I	nventor	Nicholas W. ANDERSON
			Art Unit		2618
(to be use	ed for all coπespondence after	initial filing)	Examiner Na	me	D. Rego
 	r of Pages in This Submiss		Attorney Doc	ket Number	562492000500
	EN	CLOSURES	(Check all t	hat apply)
Fee Transr	nittal Form	Drawing(s)			After Allowance Communication to TC
Fee /	Attached	Licensing-re	lated Papers		Appeal Communication to Board of Appeals and Interferences
Amendmer	nt/Reply	Petition	Petition		Appeal Communication to TC (Appeal Notice, Brief, Reply Brief)
After	After Final Petition to C				Proprietary Information
Affid	avits/declaration(s)		torney, Revocation Correspondence Address		Status Letter
Extension	of Time Request	Terminal Dis	sclaimer		X Other Enclosure(s) (please Identify below):
Express A	bandonment Request	Request for	Attorr		Request for Withdrawal as Attorney or Agent and Change of
Information	n Disclosure Statement	CD, Number	r of CD(s)		Correspondence Address - 2 pages
Certified C	opy of Priority (s)	Lands	cape Table on	CD	
Reply to M	lissing Parts/ e Application	Remarks			
Rep	ly to Missing Parts under				
37 C	CFR 1.52 or 1.53				
	SIGNAT	URE OF APPLIC	ANT, ATTOR	RNEY, OR	AGENT
Firm Name	MORRISON & FOE	RSTER LLP (C	ustomer Nu	mber 252	26)
Signature	Robert Se	althoug			
Printed name	Robert A. Saltzberg	2			
Date	August 27, 2009			Reg. No.	36,910

Doc Code: PET.POA.WDRW

PTO/SB/83 (11-08)

Document Description: Petition to withdraw attorney or agent (SB83)

Approved for use through 11/30/2011. OMB 0651-0035 U.S. Patent and Trad emark Office, U.S. DEPARTMENT OF COMMERCE

Under the Paperwork Reduction Act of 1995, no persons are	required to respond to a collection of in	demark Office, U.S. DEPARTMENT OF COMMERC (formation unless it displays a valid OMB control number
REQUEST FOR WITHDRAWAL AS ATTORNEY OR AGENT AND CHANGE OF CORRESPONDENCE ADDRESS	Application Number	10/917,968
	Filing Date	August 12, 2004
	First Named Inventor	Nicholas W. ANDERSON
	Art Unit	2618
	Examiner Name	D. Rego
	Attorney Docket Number	562492000500

To: Commissioner for Patents P.O. Box 1450 Alexandria, VA 22313-1450				
Please withdraw me as attorney or agent for the above identified patent application, and				
all the practitioners of record;				
the practitioners (with registration numbers) of record listed on the attached paper(s); or				
x the practitioners of record associated with Customer Number: 25226				
NOTE: The immediately preceding box should only be marked when the practitioners were appointed using the listed Customer Number.				
The reason(s) for this request are those described in 37 CFR:				
10.40(b)(1)				
10.40(c)(1)(i) 10.40(c)(1)(ii) 10.40(c)(1)(iii) 10.40(c)(1)(iii)				
10.40(c)(1)(v) 10.40(c)(1)(vi) 10.40(c)(2) 10.40(c)(3)				
10.40(c)(4) 10.40(c)(5) 10.40(c)(6) Please explain below:				
Certifications				
Check each box below that is factually correct. WARNING: If a box is left unchecked, the request will likely not be approved.				
I/We have given reasonable notice to the client, prior to the expiration of the response period, that the practitioner(s) intend to withdraw from employment.				
2. X I/We have delivered to the client or a duly authorized representative of the client all papers and property (including funds) to which the client is entitled.				
3. X I/We have notified the client of any responses that may be due and the time frame within which the client must respond.				
Please provide an explanation, if necessary:				
The practitioners have been discharged by the assignee/client. The assignee/client has requested transfer.				

(415) 268-6428

REQUEST FOR WITHDRAWAL AS ATTORNEY OR AGENT AND CHANGE OF CORRESPONDENCE ADDRESS Complete the following section only when the correspondence address will change. Changes of address will only be accepted to an inventor or an assignee that has properly made itself of record pursuant to 37 CFR 3.71. Change the correspondence address and direct all future correspondence to: The address of the inventor or assignee associated with Customer Number: OR Inventor or Assignee Name B. Address City State Zip Country Email Telephone I am authorized to sign on behalf of myself and all withdrawing practitioners. Signature Name Robert A. Saltzberg 36,910 Registration No. Morrison & Foerster LLP Address 425 Market Street 94105-2482 Country City San Francisco State CA US

Telephone No.

Date

August 27, 2009

NOTE: Withdrawal is effective when approved rather than when received.

Electronic Acknowledgement Receipt				
EFS ID:	5987082			
Application Number:	10917968			
International Application Number:				
Confirmation Number:	3609			
Title of Invention:	Power control in a wireless communication system			
First Named Inventor/Applicant Name:	Nicholas William Anderson			
Customer Number:	25226			
Filer:	Robert A. Saltzberg/Lindsay Seydel			
Filer Authorized By:	Robert A. Saltzberg			
Attorney Docket Number:	562492000500			
Receipt Date:	31-AUG-2009			
Filing Date:	12-AUG-2004			
Time Stamp:	17:43:50			
Application Type:	Utility under 35 USC 111(a)			

Payment information:

Submitted with Payment no

File Listing:

		(if appl.)
1 Miscellaneous Incoming Letter 562492000500 trans.pdf 55239		1
flaad97ce243bc54beee4764d1b7a8fe18fc	no	'

Warnings:

Information:

2	Power of Attorney	562492000500_req.pdf	90593	no	2
2	2 Power of Attorney 562492000500_req.pdf	d8a25e455c3b49722e7d4d0ac6d602435ff b815f		2	
Warnings:					•
Information:					
		Total Files Size (in bytes):	1.	45832	

This Acknowledgement Receipt evidences receipt on the noted date by the USPTO of the indicated documents, characterized by the applicant, and including page counts, where applicable. It serves as evidence of receipt similar to a Post Card, as described in MPEP 503.

New Applications Under 35 U.S.C. 111

If a new application is being filed and the application includes the necessary components for a filing date (see 37 CFR 1.53(b)-(d) and MPEP 506), a Filing Receipt (37 CFR 1.54) will be issued in due course and the date shown on this Acknowledgement Receipt will establish the filing date of the application.

National Stage of an International Application under 35 U.S.C. 371

If a timely submission to enter the national stage of an international application is compliant with the conditions of 35 U.S.C. 371 and other applicable requirements a Form PCT/DO/EO/903 indicating acceptance of the application as a national stage submission under 35 U.S.C. 371 will be issued in addition to the Filing Receipt, in due course.

New International Application Filed with the USPTO as a Receiving Office

If a new international application is being filed and the international application includes the necessary components for an international filing date (see PCT Article 11 and MPEP 1810), a Notification of the International Application Number and of the International Filing Date (Form PCT/RO/105) will be issued in due course, subject to prescriptions concerning national security, and the date shown on this Acknowledgement Receipt will establish the international filing date of the application.



UNITED STATES DEPARTMENT OF COMMERCE United States Patent and Trademark Office Address: COMMISSIONER FOR PATENTS P.O. Box 1450 Alexandria, Virginia 22313-1450 www.uspto.gov

APPLICATION NO.	FILING DATE	FIRST NAMED INVENTOR	ATTORNEY DOCKET NO.	CONFIRMATION NO.	
10/917,968	08/12/2004	Nicholas William Anderson	562492000500	3609	
	7590 03/31/200 : FOERSTER LLP	EXAMINER			
755 PAGE MIL	L RD	REGO, DOMINIC E			
PALO ALTO, CA 94304-1018			ART UNIT	PAPER NUMBER	
			2618		
			MAIL DATE	DELIVERY MODE	
			03/31/2009	PAPER	

Please find below and/or attached an Office communication concerning this application or proceeding.

The time period for reply, if any, is set in the attached communication.

	Application No.	Applicant(s)	
Office Action Summary	10/917,968	ANDERSON, NIC	CHOLAS WILLIAM
	Examiner	Art Unit	
	DOMINIC E. REGO	2618	
The MAILING DATE of this communication appears on the cover sheet with the correspondence address Period for Reply			
A SHORTENED STATUTORY PERIOD FOR REPLY IS SET TO EXPIRE 3 MONTH(S) OR THIRTY (30) DAYS, WHICHEVER IS LONGER, FROM THE MAILING DATE OF THIS COMMUNICATION. - Extensions of time may be available under the provisions of 37 CFR 1.136(a). In no event, however, may a reply be timely filed after SIX (6) MONTHS from the mailing date of this communication. - If NO period for reply is specified above, the maximum statutory period will apply and will expire SIX (6) MONTHS from the mailing date of this communication. - Failure to reply within the set or extended period for reply will, by statute, cause the application to become ABANDONED (35 U.S.C. § 133). Any reply received by the Office later than three months after the mailing date of this communication, even if timely filed, may reduce any earned patent term adjustment. See 37 CFR 1.704(b).			
Status			
1)⊠ Responsive to communication(s) filed on <u>27 January 2009</u> .			
	action is non-final.		
3) Since this application is in condition for allowance except for formal matters, prosecution as to the merits is			
closed in accordance with the practice under Ex parte Quayle, 1935 C.D. 11, 453 O.G. 213.			
Disposition of Claims			
 4) Claim(s) 1-4,7,8,15-17,26,28,30-34 and 43-48 is/are pending in the application. 4a) Of the above claim(s) is/are withdrawn from consideration. 5) Claim(s) is/are allowed. 			
6)⊠ Claim(s) <u>1-4,7,8,15-17,26,28,30-34 and 43-48</u> is/are rejected.			
7) Claim(s) is/are objected to.			
8) Claim(s) are subject to restriction and/or	election requirement.		
Application Papers			
9)☐ The specification is objected to by the Examiner.			
10) The drawing(s) filed on is/are: a) accepted or b) objected to by the Examiner.			
Applicant may not request that any objection to the drawing(s) be held in abeyance. See 37 CFR 1.85(a).			
Replacement drawing sheet(s) including the correction is required if the drawing(s) is objected to. See 37 CFR 1.121(d).			
11) The oath or declaration is objected to by the Examiner. Note the attached Office Action or form PTO-152.			
Priority under 35 U.S.C. § 119			
 12) Acknowledgment is made of a claim for foreign priority under 35 U.S.C. § 119(a)-(d) or (f). a) All b) Some * c) None of: 1. Certified copies of the priority documents have been received. 2. Certified copies of the priority documents have been received in Application No 3. Copies of the certified copies of the priority documents have been received in this National Stage 			
application from the International Bureau (PCT Rule 17.2(a)).			
* See the attached detailed Office action for a list of the certified copies not received.			
Attachment(s)			
1) Notice of References Cited (PTO-892)	4) Interview Summary		
2) Notice of Draftsperson's Patent Drawing Review (PTO-948) 3) Information Disclosure Statement(s) (PTO/SB/08)	ion Disclosure Statement(s) (PTO/SB/08) 5) Dotice of Informal Patent Application		
Paper No(s)/Mail Date	6) Other:		

Application/Control Number: 10/917,968

Art Unit: 2618

DETAILED ACTION

1. This communication is responsive to the application filed on January 27, 2009.

Claims 1-4,7-8,15-17,26-,28,30-34, and 43-48 are pending and presented for

prosecution.

Claims 1,8,26,30-32,34,43, and 45-48 have been amended.

Continued Examination Under 37 CFR 1.114

2. A request for continued examination under 37 CFR 1.114, including the fee set

forth in 37 CFR 1.17(e), was filed in this application after final rejection. Since this

application is eligible for continued examination under 37 CFR 1.114, and the fee set

forth in 37 CFR 1.17(e) has been timely paid, the finality of the previous Office action

has been withdrawn pursuant to 37 CFR 1.114. Applicant's submission filed on

01/27/2009 has been entered.

Claim Rejections - 35 USC § 101

3. 35 U.S.C. 101 reads as follows:

Whoever invents or discovers any new and useful process, machine, manufacture, or composition of matter, or any new and useful improvement thereof, may obtain a patent therefor, subject to the

conditions and requirements of this title.

4. Claims 26-39 and 46-48 are rejected under 35 U.S.C. 101 because the claimed

invention is directed to non-statutory subject matter.

Page 2

Art Unit: 2618

Claims 26-39 and 46-48 recite "A computer-readable medium". The claimed "a computer-readable medium " is defined by the specification as "hardware, software, firmware, or combinations thereof" (See Paragraph [0026]). Since the claimed "a computer-readable medium" may be softer which is not tangible, the claimed invention is directed to not-statutory subject matter. Further, in the specification, paragraph 0026, recites "A procedure, computer executed step, logic block, process etc., are here conceived to be a self-consistent sequence of steps or instructions leading to a desired result. The steps are those utilizing physical manipulations of physical quantities. These quantities can take the form of electrical, magnetic, or radio signals capable of being stored, transferred, combined, compared, and otherwise manipulated in a computer system. These signals may be referred to at times as bits, values, elements, symbols, characters, terms, numbers, or the like". So treating claim 26-39 and 46-48 as a whole, it is effectively claiming a signal. Signal does not within any of the statutory categories, thus, not statutory (See MPEP 2100, In re Nuitjen, Docket no. 2006-1371 (Fed. Cir. Sept 20, 2007)(slip. Op. at 18)).

5. Claims 1-4,7,8,15-17, and 43-45 are rejected under 35 U.S.C. 101 as not falling within one of the four statutory categories of invention. Supreme Court precedent (*Diamond v. Diehr*, 450 U.S. 175, 184 (1981); *Parker v. Flook*, 437 U.S. 584,588 n.9 (1978); *Gottschalk v. Benson*, 409 U.S. 63, 70 (1972); *Cochrane v. Deener*, 94 U.S. 780, 787-88 (1876)) and recent Federal Circuit decisions (*In re Bilski*, 88 USPQ2d 1385 (Fed. Cir. 2008)) indicate that a statutory "process" under 35 U.S.C. 101 must (1) be tied to another statutory category (such as a particular apparatus), or (2) transform

Art Unit: 2618

underlying subject matter (such as an article or material) to a different state or thing. While the instant claim recites a series of steps or acts to be performed, the claim neither transforms underlying subject matter nor is positively tied to another statutory category that accomplishes the claimed method steps, and therefore does not qualify as a statutory process. In this case, a method of claims 1 and 43 including steps of determining, sending, receiving, and calculating is of sufficient breadth that it would be reasonably interpreted as a series of steps completely performed mentally, verbally or without a machine.

Claim Objections

6. Claims 30-34 are objected to because of the following informalities: claims 30-34 are currently depending on cancelled claim 29. Appropriate correction is required.

Claim Rejections - 35 USC § 103

- 7. The following is a quotation of 35 U.S.C. 103(a) which forms the basis for all obviousness rejections set forth in this Office action:
 - (a) A patent may not be obtained though the invention is not identically disclosed or described as set forth in section 102 of this title, if the differences between the subject matter sought to be patented and the prior art are such that the subject matter as a whole would have been obvious at the time the invention was made to a person having ordinary skill in the art to which said subject matter pertains. Patentability shall not be negatived by the manner in which the invention was made.

Art Unit: 2618

8. Claims 1-4,7,15,26,28,32,33,43, and 46 are rejected under 35 U.S.C. 103(a) as being unpatentable over Zeira et al. (International Publication Number #WO 00/57574) in view of Chen et al. (US Pub. No. 2005/0025056) and further in view of Van Lieshout et al. (US Pub. No. 2001/0036823).

Regarding claim 1, Zeira teaches a method of power control in a radio communications system (See Abstract), the method comprising:

determining a path loss of a radio channel between a base station and a remote transceiver (Page 2, lines 14- 21; Page 4, line 17-Page 5, line 8);

receiving <u>a</u> transmit power control (TPC) <u>command</u> (Page 4, line 17-Page 5, line 8);

uplink transmission resource based upon the path loss and the TPC command (Page 4, line 18-Page 5, line 8, Zeira teaches the first station (base station) transmits power commands based on in part a reception quality of the received communications. The first station (base station) transmits a second communication (remote terminal) having a transmission power level in a first time slot. The second station receives the second communication and the power commands. A power level of the second communication as received is measured (calculated). A path loss estimate is determined based on in part the measured received second communication power level and the first communication power level), except on a shared physical channel used to carry

Art Unit: 2618

allocation and scheduling information from the base station to the remote transceiver, receiving an allocation of a scheduled uplink transmission resource.

However, in related art, Chen teaches on a downlink dedicated control channel (DCCH) channel used to carry allocation and scheduling information from the base station to the remote transceiver, receiving an allocation of a scheduled uplink transmission resource (Paragraphs 0012,0052-0057, especially, paragraph 0012, Chen teaches it is an object of the present invention to perform the efficient scheduling processing and to allocate radio resources efficiently in the uplink high-speed packet communications method. Paragraph 0054, Chen teaches the transmitting unit 15 is configured to notify the radio resources allocated by the resource allocating 14 to the mobile station via a downlink dedicated control channel (DCCH). Paragraph 0052, Chen teaches the resource allocating unit 14 is configured to allocate a radio resource which is used in uplink packet communications with the mobile station, by referring to the virtual buffer corresponding to the mobile station 30). Therefore, it would have been obvious to one of ordinary skill in the art at the time of the invention to provide the above teaching of Chen to Zeira in order to perform the efficient scheduling processing and to allocate radio resources efficiently in the uplink high-speed packet communications method (Chen, paragraph 0012).

The combination of Zeira and Chen fail to teach on a shared physical channel used to carry allocation and scheduling information.

However, Van Lieshout teaches on a shared physical channel (shared radio channel) used to carry allocation and scheduling information (Para. 0006). Therefore, it

Art Unit: 2618

would have been obvious to one of ordinary skill in the art at the time of the invention to provide the above teaching of van Lieshout to Zeira and Chen so that the mobile unit can find out the available resources that it can use from the base station.

Regarding claims 2 and 32, the combination of Zeira, Chen, and Van Lieshout teach all the claimed elements in claim 1. In addition, Zeira teaches the method of power control, the method further comprising transmitting an uplink signal from the remote transceiver at a calculated transmit power level (Page 5, lines 4-8).

Regarding claims 3 and 28, the combination of Zeira, Chen, and Van Lieshout teach all the claimed elements in claims 1 and 26. In addition, Zeira teaches the method of power control, wherein determining the path loss includes: receiving a downlink signal transmitted from the base station, wherein the downlink signal signals a transmitted power level of the downlink signal; and measuring a received power level of the downlink signal (Page 2, lines 14-21; Page 4, lines 17-page 8).

Regarding claim 4, the combination of Zeira, Chen, and Van Lieshout teach all the claimed elements in claim 1. In addition, Zeira teaches the method of power control, wherein determining the path loss further includes computing a difference between the signaled transmit power level and the measured received power level (Page 2, lines 1-lines 21; Page 5, lines 2-lines 4).

Regarding claims 7 and 33, the combination of Zeira, Chen, and Van Lieshout teach all the claimed elements in claim 1. In addition, Zeira teaches the method of power control, wherein the calculated the transmit power level is based on a spreading factor parameter (Page 13, lines 2-15).

Art Unit: 2618

Regarding claim 15, the combination of Zeira, Chen, and Van Lieshout teach all the claimed elements in claim 1. In addition, Zeira teaches the power control method, further comprising calculating a transmit power level for transmission by the remote transceiver on the scheduled uplink transmission resource based on the path loss and an accumulated TPC command (Page 4, line 17-Page 5, line 8).

Regarding claim 26, Zeira teaches a computer-readable medium encoded with a computer program for controlling power in a radio communication system, the computer program comprising instructions for:

determining a path loss for a radio channel between a base station and a remote transceiver (Page 2, lines 14- 21; Page 4, line 17-Page 5, line 8); and

receiving a transmit power control (TPC) command (Page 4, line 17-Page 5, line 8);

calculating a transmit power level for the remote transceiver based on the path loss and an accumulated TPC command (Page 4, line 18-Page 5, line 8, Zeira teaches the first station (base station) transmits power commands based on in part a reception quality of the received communications. The first station (base station) transmits a second communication (remote terminal) having a transmission power level in a first time slot. The second station receives the second communication and the power commands. A power level of the second communication as received is measured (calculated). A path loss estimate is determined based on in part the measured received second communication power level and the first communication power level), except

Art Unit: 2618

However, in related art, Chen teaches on a downlink dedicated control channel (DCCH) channel used to carry allocation and scheduling information from the base station to the remote transceiver, receiving an allocation of a scheduled uplink transmission resource (Paragraphs 0012,0052-0057, especially, paragraph 0012, Chen teaches it is an object of the present invention to perform the efficient scheduling processing and to allocate radio resources efficiently in the uplink high-speed packet communications method. Paragraph 0054, Chen teaches the transmitting unit 15 is configured to notify the radio resources allocated by the resource allocating 14 to the mobile station via a downlink dedicated control channel (DCCH). Paragraph 0052, Chen teaches the resource allocating unit 14 is configured to allocate a radio resource which is used in uplink packet communications with the mobile station, by referring to the virtual buffer corresponding to the mobile station 30). Therefore, it would have been obvious to one of ordinary skill in the art at the time of the invention to provide the above teaching of Chen to Zeira in order to perform the efficient scheduling processing and to allocate radio resources efficiently in the uplink high-speed packet communications method (Chen, paragraph 0012).

The combination of Zeira and Chen fail to teach on a shared physical channel used to carry allocation and scheduling information.

However, Van Lieshout teaches on a shared physical channel (shared radio channel) used to carry allocation and scheduling information (Para. 0006). Therefore, it would have been obvious to one of ordinary skill in the art at the time of the invention to

Art Unit: 2618

provide the above teaching of van Lieshout to Zeira and Chen so that the mobile unit can find out the available resources that it can use from the base station.

Regarding claim 43, Zeira teaches a method of power control in a radio communications system (See Abstract), the method comprising:

sending transmit power control (TPC) commands (Page 4, line 17-Page 5, line 8); and

receiving an uplink signal from the remote transceiver at a calculated transmit power level based on a path loss and the TPC command (Page 4, line 18-Page 5, line 8, Zeira teaches the first station (base station) transmits power commands based on in part a reception quality of the received communications. The first station (base station) transmits a second communication (remote terminal) having a transmission power level in a first time slot. The second station receives the second communication and the power commands. A power level of the second communication as received is measured (calculated). A path loss estimate is determined based on in part the measured received second communication power level and the first communication power level), except on a shared physical channel used to carry allocation and scheduling information from the base station to the remote transceiver, sending an allocation of a scheduled uplink transmission resource.

However, in related art, Chen teaches on a downlink dedicated control channel

(DCCH) channel used to carry allocation and scheduling information from the base

station to the remote transceiver, sending an allocation of a scheduled uplink

transmission resource (Paragraphs 0012,0052-0057, especially, paragraph 0012, Chen

Art Unit: 2618

teaches it is an object of the present invention to perform the efficient scheduling processing and to allocate radio resources efficiently in the uplink high-speed packet communications method. Paragraph 0054, Chen teaches the transmitting unit 15 is configured to notify the radio resources allocated by the resource allocating 14 to the mobile station via a downlink dedicated control channel (DCCH). Paragraph 0052, Chen teaches the resource allocating unit 14 is configured to allocate a radio resource which is used in uplink packet communications with the mobile station, by referring to the virtual buffer corresponding to the mobile station 30). Therefore, it would have been obvious to one of ordinary skill in the art at the time of the invention to provide the above teaching of Chen to Zeira in order to perform the efficient scheduling processing and to allocate radio resources efficiently in the uplink high-speed packet communications method (Chen, paragraph 0012).

The combination of Zeira and Chen fail to teach on a shared physical channel used to carry allocation and scheduling information.

However, Van Lieshout teaches on a shared physical channel (shared radio channel) used to carry allocation and scheduling information (Para. 0006). Therefore, it would have been obvious to one of ordinary skill in the art at the time of the invention to provide the above teaching of van Lieshout to Zeira and Chen so that the mobile unit can find out the available resources that it can use from the base station.

Regarding claim 46, Zeira teaches a computer-readable medium encoded with a computer program for controlling power in a radio communication system (See Abstract), the computer program comprising instructions for: